

Annual Report 2021



SUSTAINABILITY REPORT & FINANCIAL STATEMENT FOR JULY 2020 - JUNE 2021



CONTENTS

| CORPORATE PROFILE | 2 |
|-------------------------------------|----|
| BUSINESS OVERVIEW | 4 |
| CORPORATE STRUCTURE | 7 |
| CHAIRMAN'S STATEMENT | 8 |
| BOARD OF DIRECTORS & KEY MANAGEMENT | 10 |
| FINANCIAL HIGHLIGHTS | 12 |
| SUSTAINABILITY REPORT | 14 |
| FINANCIAL CONTENTS | 28 |
| | |

CORPORATE **PROFILE**



Union Steel Holdings Limited ("Union Steel" or the "Group") is a multi-business investment holding company, with three primary business drivers - metals, scaffolding and engineering. The Group started operations in 1984 as YLS Steel Pte Ltd, which was involved in the trading of ferrous scrap metal and since 1991, has been distributing construction steel through Union Steel Pte Ltd.

Leveraging over 30 years of experience and a global network of suppliers and clients, we have since expanded into several complementary business areas which tap on the Group's expertise in steel products and deep knowledge of the construction sector.

The Group first ventured outside the metal and recycling industries when it added scaffolding to its product range in 2012. We further expanded our products and services in 2015 to include mechanical engineering and in 2016, we completed our expansion plans with the addition of land transport engineering services and marine deck equipment to our portfolio.

With its diverse but complementary business holdings, Union Steel is well-positioned for the next chapter in its history and continues to innovate and adapt to the changing times. Given its expertise in steel trading and recycling, the Group's operations are guided by socially responsible practices, to ensure the safeguarding of precious natural resources whilst striving to achieve sustainable financial returns.

Union Steel Holdings Limited was listed on the SGX-ST Mainboard on 15 August 2005.

The Group has received several awards including:

2003 Enterprise 50 Award

2004 Enterprise 50 Award

Fastest Growing 50 Certification

Singapore 500 Small Medium Enterprises

2009 Singapore 1000 - Sales Turnover Growth

Excellence Award

2010 Singapore International 100 Company

CORPORATE **PROFILE**

UNION STEEL GROUP OF COMPANIES

YLS STEEL PTE LTD

METAL RECYCLING & STEEL LEASING

A 33 Pioneer Road North Singapore 628474

T +65 6861 9833

F +65 6862 9833

A 14 Gul Road Singapore 629344

T +65 6265 9833

F +65 6861 4674

W www.ylssteel.com.sg

UNION STEEL PTE LTD

STEEL TRADING

A 33 Pioneer Road North Singapore 628474

T +65 6861 9833

F +65 6862 9833

A 12 Gul Road Singapore 629343

T +65 6265 9833

F +65 6861 4674

W www.unionsteel.com.sg

YEW LEE SENG METAL PTE LTD

METAL RECYCLING & WASTE MANAGEMENT

A 14 Defu Lane 11 Singapore 539170

T +65 6382 0576

F +65 6382 1197

W www.ylssteel.com.sg

HOCK ANN METAL SCAFFOLDING PTE LTD

SCAFFOLDING SERVICES

A 10 Bukit Batok Crescent #04-01 The Spire Singapore 658079

T +65 6842 2808

F +65 6842 2909

W www.hock-ann.com.sg

GEE SHENG MACHINERY & ENGINEERING PTE LTD

MECHANICAL ENGINEERING

A 39 Senoko Drive Singapore 758224

T +65 6543 1626

F +65 6542 3683

W www.geesheng.com.sg

TRANSVICTORY WINCH SYSTEM PTE LTD

MARINE DECK EQUIPMENT

A 20 Third Chin Bee Road Singapore 618693

T +65 6774 3127

F +65 6774 5501

W www.transvictorywinch.com

MEGAFAB ENGINEERING PTE LTD

LAND TRANSPORT ENGINEERING

A 7 Gul Road Singapore 629364

T +65 6898 1055

F +65 6898 0211

W www.megafab.com.sg

BUSINESS OVERVIEW

METALS

METAL RECYCLING

The Group operates a one-stop metal recycling centre from 3 facilities across Singapore through YLS Steel Pte Ltd. We collect and process metal scrap before exporting to smelters. Our refined and comprehensive processes have been set in place to achieve the cleanest grade of metal scrap for the next stages of the recycling process chain. With more than 30 years of experience, we have grown to become one of the largest metal recycling companies in Singapore.

STEEL TRADING

The Group supplies steel products to the construction and engineering industries through Union Steel Pte Ltd. We offer a wide range of steel products such as reinforcement steel bars, H-beams, I-beams, pipes, steel plates and sheet piles. Our vast supply network allows us to fulfil any specification requirements at competitive rates. We also provide value-adding services such as steel storage and handling services.

STEEL LEASING

The Group offers steel leasing solutions to the construction industry through YLS Steel Pte Ltd. We have an extensive inventory of steel sheet piles, mild steel plates, steel test piles and steel beams with customisable lengths available for short and long-term requirements.

Our leasing solutions are cost and space efficient and can be applied at all phases throughout a construction project. We help our customers achieve greater cost savings with flexible leasing or buy-and-sell-back options.





BUSINESS OVERVIEW

SCAFFOLDING

The Group offers scaffolding services and related consultancy through Hock Ann Metal Scaffolding Pte Ltd. We specialise in scaffolding services and related consultancy, sales and rental of scaffolding materials and the supply of skilled workers for erection and dismantling of scaffolds.

We have established ourselves as the provider of choice in the local scaffolding industry, our expertise is built on our experience, industry knowledge as well as safety awareness in scaffolding.

ENGINEERING

MARINE DECK EQUIPMENT

The Group supplies custom marine deck equipment to the marine, offshore, oil and gas industries through our design and manufacturing team at Transvictory Winch System Pte Ltd. As one of the largest stockists in Asia, we offer immediate solutions to all winching and lifting applications.

Over the years we have gained extensive experience not only in winching and lifting systems but also in marine deck equipment and related services. Apart from supplying, we also provide short and long-term leases of our deck equipment including winches, cranes and HPUs.

MECHANICAL ENGINEERING

The Group provides custom vehicular and equipment engineering and fabrication services through Gee Sheng Machinery and Engineering Pte Ltd. We offer top-quality products, workmanship and provide continual support services from the initial design phase to project completion.

LAND TRANSPORT ENGINEERING

The Group provides land transport load handling engineering solutions through Megafab Engineering Pte Ltd. As the sole distributor in Singapore for EFFER, HIAB, MUTILIFT, ZEPRO and GEESINKNORBA products, we offer a comprehensive range of specialised load handling equipment and components including truck-mounted cranes, tailgate systems and waste compactors.

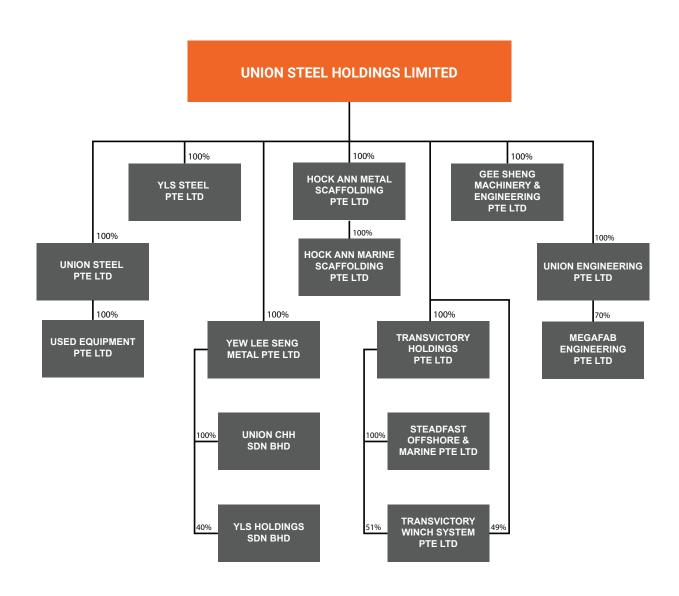
We are also an accredited SAC inspection centre for hook lifts, compactors and truck-mounted cranes and offer certification and general maintenance services for load handling equipment.







CORPORATE **STRUCTURE**



CHAIRMAN'S STATEMENT

Dear Shareholders,

On behalf of the Board, I am pleased to present the Annual Report of Union Steel Holdings Limited ("Union Steel" or the "Group") for the financial year ended 30 June 2021 ("FY2021").

Operationally, it was another challenging year with the uncertainties caused by the COVID-19 pandemic and its impact on business operations. As the economic activities disrupted by the pandemic resumed in phases, the pent-up demand for commodities against a tight supply situation led to a surge in prices, including that of steel. This contributed to the improved performance of our metals division. The Marine Deck equipment business also experienced a surge in sales due to the gradual recovery in offshore oil and renewable energy activities and this looks to be continued in the current financial year.

Despite the challenges and uncertainties over the past year, I am glad to report that the Group achieved a robust net profit of \$\$7.7 million in FY2021, a strong rebound from FY2020's net loss of \$7.8 million.

While the steel business remains integral to the group's success, our diversification journey into complementary businesses for a broader range of products and services also paid off. The significant turnaround of the marine deck equipment division with the higher gross profit margins and the sustainability of the Group's other businesses reflect the hard work put in by all our staff and the stakeholders.

The Group endeavours to manage its liquidity prudently. As at end of FY2021, the Group's cash balance stood at S\$17.3m, and this was achieved despite the large repayment of loans during the financial year. Net gearing fell to just 2.6% from 28.5% a year ago. The Group continues to closely monitor and minimize any exposure to risks.

FINANCIAL AND BUSINESS REVIEW

The Group's revenue rose to \$\$77.3m for the year in review, a 29.5% increase from \$\$59.7m in FY2020. A better performance from metals led to the increase. The higher sales volume of recycling metal and new steel products combined with higher average selling prices led to the spike. The Group's metals sales rose 29.5% to \$\$50.0m in FY2021. International prices of new steel products have been strengthening since the last quarter of 2020 due to growing demand amidst tight supplies. This also pushed up prices in the metal recycling markets.

The Group's gross profit jumped 66.4% to \$\$18.3m. Full-year gross profit in metals went up 58.2% to \$\$8.6m from \$5.5m in FY2020. Gross profit margin was markedly higher at 17.4% in FY2021 from 14.2% in FY2020.

Engineering services performed excellently in FY2021 with full-year revenue of \$\$23.7m, up 47.2% from \$16.1m in the previous corresponding period. Gross profit increased from \$3.6m in FY2020 to \$8.7m in FY2021. The gross profit margin was 36.5% in FY2021, also higher than the 22.4% recorded in FY2020. The improvement in both revenue and profitability were driven by contributions from the marine deck equipment division.

CHAIRMAN'S STATEMENT

OUTLOOK

The metals division is the main revenue contributor, accounting for nearly two-thirds of total group revenue. The outlook for metal prices is forecast to remain stable with some upward pressure in the near term. We are positive that this division will continue to be a significant contributor in the current and next financial year.

The marine deck equipment division saw a strong boost in orders since reopening after last year's Circuit Breaker (CB). This was due to the resumption of global offshore activities and based on the current order book in hand, we are optimistic the improvement is sustainable in the next 12 months.

As for the other engineering businesses, sales for mechanical engineering may return to pre-covid levels though slow recovery is expected due to the slower global demand within the oil and gas sector. The same is true of the Group's scaffolding business. The construction industry is facing continual work disruption and delays due to the COVID-19 pandemic, though management believes the worst is over and a muted recovery may be expected from this current financial year.

Though better than this time last year, the global macroeconomic outlook for the next 12 to 18 months continues to be fraught with uncertainties. Recovery from the effects of the COVID-19 pandemic has been spotty due to the disruptions from new strains of infections.

Nevertheless, the Group remains focused on strengthening and fine-tuning our business operations, consolidating costs, and improving overall operational efficiency. We will also continue to explore opportunities to build on potential partnerships and collaborations in the overseas market.

DIVIDEND

We are pleased to recognise and reward our patient shareholders with a dividend per share of 4 cents for their continued trust and support.

ACKNOWLEDGEMENTS

On behalf of my fellow Board members, I would like to express our sincere thanks to our stakeholders, customers, suppliers, management, and staff, as well as our corporate advisers. You have our gratitude for the trust and support through the down times and uncertainties of the last few years.

As always, I would also like to thank my fellow directors for their constant commitment, wisdom, and counsel.

MR ANG YU SENG (洪友成) Executive Chairman and Chief Executive Officer

BOARD OF DIRECTORS & KEY MANAGEMENT

BOARD OF DIRECTORS

Mr. Ang Yu Seng

EXECUTIVE CHAIRMAN & CHIEF EXECUTIVE OFFICER

Mr. Ang Yu Seng is the co-founder of our Group. He was appointed as Executive Chairman and Chief Executive Officer on 12 August 2004. He is responsible for developing and driving the growth strategies of the companies in the Group. Mr. Ang has more than 30 years of experience in the scrap metal recycling and steel trading businesses.

Mr. Siau Kai Bing

LEAD INDEPENDENT DIRECTOR

Mr. Siau Kai Bing was appointed as Independent Director and Lead Independent Director of our Company on 28 June 2005 and 23 September 2014 respectively. He has over 40 years of experience in accounting and audit and has held various senior appointments in finance in the past, including Chief Financial Officer and Independent Director in publicly listed companies. Mr Siau is currently an Independent Director of Nordic Group Ltd and Econ Healthcare (Asia) Limited, both of which are companies listed on SGX-ST. Mr. Siau holds an Accountancy degree from the National University of Singapore and is a Fellow Chartered Accountants with the Institute of Singapore Chartered Accountants.

Mr. Ang Yew Chye

EXECUTIVE DIRECTOR

Mr. Ang Yew Chye is the co-founder of the Group and was appointed as Executive Director on 12 August 2004. He is responsible for the day to day operation and management of the companies. Mr. Ang has more than 30 years of experience in the scrap metal recycling business.

Mr. Wong Loke Tan

INDEPENDENT DIRECTOR

Mr. Wong Loke Tan was appointed to the Board on 18 November 2016. He chairs the Remuneration Committee and is also a member of the Audit Committee. Mr. Wong is a senior banker with over 30 years of banking experience with international banks and local banks, including Singapore's longest established bank, OCBC Bank. His experience and expertise span across syndicated loans, project financing, structured trading financing and merger and acquisition. He is widely known in the business community for his extensive network and strong rapport with the Singapore SME business circle. Mr. Wong left banking in June 2016 as a Senior Vice President with Maybank, Singapore. Currently, he sits on the Board of listed companies in Singapore and abroad, including Koyo International Limited, Adventus Holdings Limited, International Cement Group Limited and K2 F&B Holdings Limited. He is also dedicated to contributing to the Civic Organisations such as St. Gabriel's School Management Committee. In 2018, he was awarded the Silver Medallion Service Award by the Ministry of Education in recognition of his contributions and services. Mr Wong holds a Master of Business Administration degree from Brunel University, United Kingdom and an Executive Diploma in Directorship from the Singapore Management University and the Singapore Institute of Directors.

BOARD OF DIRECTORS & KEY MANAGEMENT

BOARD OF DIRECTORS

Ms. Tan Min-Li

INDEPENDENT DIRECTOR

Ms. Tan Min-Li was appointed as Independent Director of our Company on 1 April 2015. She is currently the partner at CNPLaw LLP, a firm of advocates and solicitors in Singapore, and has more than 15 years of experience in the legal profession. Ms. Tan has considerable experience in the areas of initial public offerings, regional investments, corporate restructuring, cross border joint ventures and mergers and acquisitions in the region. Ms. Tan is also an Independent Director of 2 other publicly listed companies. Ms Tan graduated with a Bachelor of Laws (Honours) from the National University of Singapore and holds a Master of Laws degree from University College London, University of London.

Mr. Goi Kok Ming (Wei Guoming)

NON-EXECUTIVE DIRECTOR

Mr. Goi Kok Ming was appointed to the Board on 8 August 2019. Mr. Goi is the Chief Operating Officer of GSH Corporation Limited, a company listed on the Mainboard of the Singapore Exchange, and Non-Executive Director of Mainboard-listed Hanwell Holdings Limited and Serial System Ltd. He is also Director of Acelink Logistics Pte Ltd - a supply chain company with distribution networks in Singapore, Malaysia, Thailand, Hong Kong and China, and Tee Yih Jia Group - a global food and beverage group with operations in Singapore, Malaysia, USA, Europe, Japan and China. Mr. Goi is active in community service and was awarded the Public Service Medal (PBM) in 2018 for his involvement as a member of the Community Development District Council, South East Region, and Patron of Braddell Heights Community Club. He also received the "Entrepreneur of the Year" Award from Enterprise Asia in 2019. Mr. Goi holds a Bachelor Degree in Computer Information System from California State University, Pomona.

KEY MANAGEMENT

Mr. Wilson Ong

DIRECTOR, SCAFFOLDING DIVISION

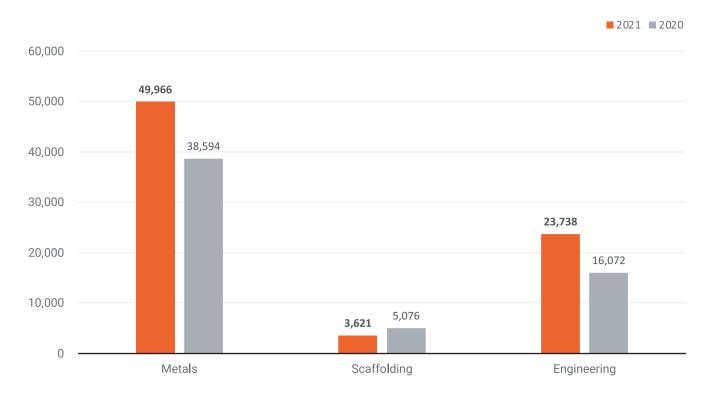
Mr. Wilson Ong is the founder of Hock Ann Metal Scaffolding Pte Ltd ("Hock Ann") and oversees the scaffolding division. He joined the Group after Hock Ann was acquired in April 2012. He is responsible for Hock Ann's day to day sales & operations as well as managing and controlling a workforce of over a hundred employees. Mr. Ong holds a Master of Business Administration from Southern Cross University.

FINANCIAL HIGHLIGHTS

| | FY2021 | FY2020 | FY2019 | FY2018 | FY2017 |
|--|--------|--------|--------|--------|--------|
| Group Turnover (S\$'million) | 77.3 | 59.7 | 68.6 | 69.4 | 78.6 |
| Group Net Profit/(Loss) Attributable to Shareholders (S\$'million) | 7.6 | (7.6) | (4.7) | 1.0 | 1.4 |
| Group Gross Margin (%) | 23.7 | 18.4 | 15.6 | 18.7 | 17.7 |
| Group Earnings/(Loss) Per Share (cents) | 19 | (19) | (12) | 2 | 4 |
| Group NAV (cents) | 156 | 137 | 156 | 170 | 167 |
| Dividend Payout (cents) | 4.0 | Nil | Nil | 1.2 | Nil |

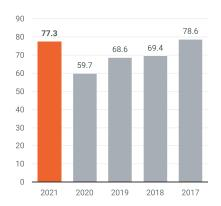
Segment Revenue

(\$\$'000)

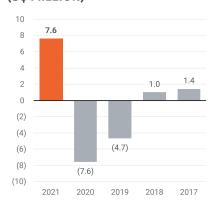


FINANCIAL HIGHLIGHTS

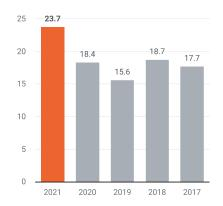
Group Turnover (S\$'MILLION)



Group Net Profit/(Loss) Attributable to Shareholders(S\$'MILLION)



Group Gross Margin (%)

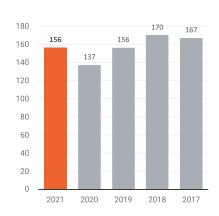


Group Earnings/(Loss) Per Share

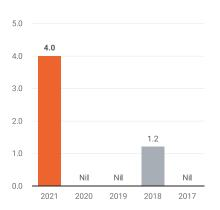
(CENTS)



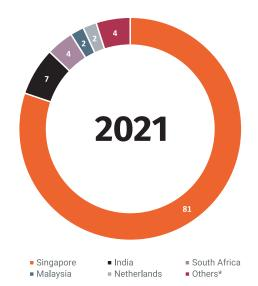
Group NAV (CENTS)

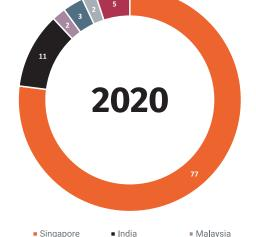


Dividend Payout (CENTS)



Revenue by Geographical Region (%)





■ Pakistan

■ Indonesia

■ Others*

CONTENTS

| ABOUT THIS REPORT | 15 |
|--|----|
| RESPONSE TO THE COVID-19 PANDEMIC | 16 |
| BOARD STATEMENT | 17 |
| SUSTAINABILITY COMMITTEE | 17 |
| STAKEHOLDER ENGAGEMENT | 18 |
| MATERIALITY ASSESSMENT | 19 |
| ECONOMICAL PERFORMANCE | 20 |
| BUILDING STRONG CUSTOMER RELATIONSHIPS | 21 |
| ANTI-CORRUPTION | 21 |
| OCCUPATIONAL HEALTH & SAFETY | 22 |
| A RESPONSIBLE EMPLOYER | 23 |
| WASTE | 24 |
| SUPPORTING THE COMMUNITY | 24 |
| GRI CONTENT INDEX | 25 |
| | |

SUSTAINABILITY REPORT

ABOUT THIS REPORT

This report highlights important information including our policies and approaches to various issues, performance data, and more. Our goal for sustainability reporting is for more comprehensive disclosures and to facilitate open dialogue with our stakeholders. Through this, we aim to help our stakeholders attain a better understanding of Union Steel's role as a business partner and a member of the global resource supply chain. In addition, concerning the capital markets and regulatory environment, these disclosures will allow the investment community to make better-informed decisions.

REPORTING SCOPE

This report covers the sustainability efforts of the Group, located in various offices and operational sites across Singapore (refer to Corporate Profile on pages 2 and 3).

DATA

All analyses in this report are based on the consolidated data from all local subsidiaries unless otherwise specified. Data concerning Group employees is based on the Groups' total workforce of 234 employees.

REPORTING PERIOD

The sustainability reporting period coincides with our financial reporting period, between 1 July 2020 and 30 June 2021.

REPORTING FRAMEWORK

This report was prepared based on the requirements of Singapore Exchange Securities Trading Limited ("SGX-ST") Mainboard Listing Rule 711(B), and the reporting principles of Global Reporting Initiative ("GRI") Standards Sustainability Reporting Guidelines. We have referenced specific GRI Standards in our disclosures and compiled a list of the referenced standards at the end of this report.

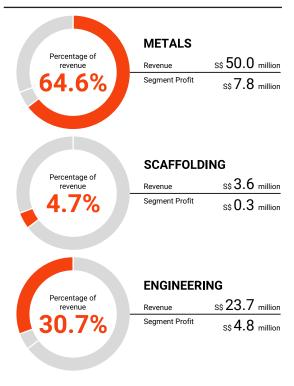
Feedback on this report or our practices are welcome. Please direct all correspondence to corporate@unionsteel.com.sg.

PUBLICATION INFORMATION

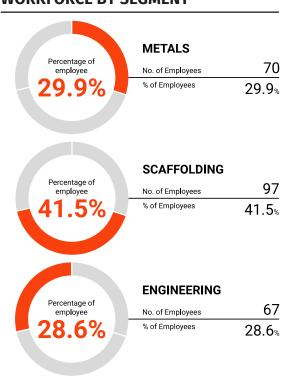
Date of this report: 11 October 2021 Date of previous report: 13 October 2020

Union Steel's Sustainability Report is published annually.

REVENUE BY SEGMENT



WORKFORCE BY SEGMENT



RESPONSE TO THE COVID-19 PANDEMIC

The COVID-19 pandemic affected businesses across the world, with countries locking down one after another. In the face of the epidemic, the Group had effected our basic response policy to ensure that the company can operate stably long-term.

BASIC RESPONSE POLICY

To prioritise the health and safety of our employees and other stakeholders and to slow the spread of infection in accordance with national government policies.

PERSONAL CONDUCT

The Group advises employees to protect themselves and others, taking steps such as washing their hands and performing health checks before coming to work. Employees are instructed to stay home if they develop fever or cold symptoms, and encouraged to be vaccinated. Safe Management Measures are put in place at our operating locations to enforce social distancing, including rearranging office seating and limiting meeting room capacities. Employees are also encouraged to telecommute and meetings are conducted via video conferencing and teleconferencing.

INTRODUCING NEW WORK ARRANGEMENTS

We have improved our network environment to allow employees with flexible work arrangements, and provisioned for more remote work options to be made available by putting additional IT infrastructure.

While these actions are part of our emergency response, the Group will continue to explore options for new work arrangements, taking into account feedback from employee surveys.

The Group will remain vigilant and monitor the state of infections locally and abroad, and to be ready for immediate response should the crisis worsen.

SUSTAINABILITY REPORT

BOARD STATEMENT

The board of directors (the "Board") of Union Steel recognises the importance and the need for all levels within the organisation to be aware of sustainable practices.

The Board works closely with the management team of Union Steel to:

- 1 Identify the key concerns of various stakeholders relating to material ESG (environmental, social and governance) factors.
- Consider, assess and prioritise these key concerns during strategy and policy formulation.
- 3 Monitor the Group's performance in addressing these material ESG factors.

SUSTAINABILITY COMMITTEE

We integrate sustainability into our business, from our on-the-ground operations to the corporate office, which oversees all business activities. We have entrenched our commitment to sustainability by forming a Sustainability Committee comprising representatives from various business divisions.

The Sustainability Committee's primary function is to evaluate the Group's material ESG aspects relative to each representative's domain areas. The Sustainability Committee also helps ensure that Union Steel continues to be a good corporate citizen and factors sustainability into our decision-making process at every level.



STAKEHOLDER ENGAGEMENT

Our stakeholders have been identified in previous disclosures as:

- i. Shareholders & investors
- ii. Customers
- iii. Suppliers
- iv. Employees
- v. Public & Community

Stakeholder engagement is conducted through various channels, including announcements and updates, two-way dialogues, visits and follow-up meetings. These engagements allow us a better understanding of our stakeholders' key concerns and subsequently determine the material factors that have the greatest impact on our businesses and our stakeholders.

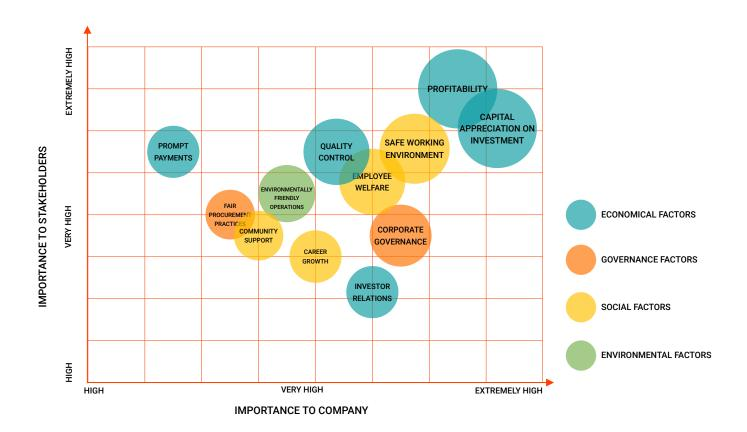
| STAKEHOLDER | KEY CONCERNS | MODES OF ENGAGEMENT | OUR MATERIAL FACTORS | |
|-----------------------------|--|--|--|--|
| Shareholders & Investors | Capital appreciation on investmentProfitability | Half-yearly & yearly result announcements | Quality and timely disclosures, management | |
| | Information transparency | | strategies, financial stewardship & prudence | |
| | Investor relations | SGX announcements & press releases | | |
| | Corporate governance | Annual reports | | |
| | | Website updates | | |
| | | Investor mailbox | | |
| Customers | Competitive pricing | Customer feedbacks | Product and service quality | |
| | Quality control | Market research reports | | |
| | On time delivery | Meetings | | |
| | Reasonable payment terms | Regular sales calls | | |
| | After-sales service | | | |
| Suppliers | Prompt payments | Supplier reviews and evaluations | Fair dealing, ethical supply | |
| | Fair procurement and business | Project meetings | chain management | |
| | • | Telecommunications | | |
| | contracts | Site visits | | |
| Employees | Safe working environment | Safety briefings | Employment practices, | |
| Employee welfare & benefits | | Internal surveys, workplace case | workplace health & safety implementation | |
| | Career growth & opportunities | | implementation | |
| | Performance appraisals | | | |
| | | ğ , | | |
| | | | | |
| | Community support | | Community engagement, environmental | |
| Community | | Regular compliance reviews | environmental responsibility | |
| | Shareholders & Investors Customers Suppliers | Shareholders & Investors Profitability Information transparency Investor relations Corporate governance Customers Competitive pricing Quality control On time delivery Reasonable payment terms After-sales service Suppliers Prompt payments Fair procurement and business practices Compliance with terms of business contracts Employees Safe working environment Employee welfare & benefits Career growth & opportunities Performance appraisals Public & Community support | Shareholders & Investors - Capital appreciation on investment - Profitability - Information transparency - Investor relations - Corporate governance - Corporate governance - Competitive pricing - Quality control - On time delivery - Reasonable payment terms - After-sales service - Suppliers - Prompt payments - Fair procurement and business practices - Compliance with terms of business - Compliance with terms of business - Career growth & opportunities - Performance appraisals - Public & - Community support - Capital appreciation on investment - Half-yearly & yearly result announcements - AGM & EGM - SGX announcements & press releases - AGM & EGM - SGX announcements & press releases - Customer feedbacks - Market research reports - Meetings - Regular sales calls - Supplier reviews and evaluations - Project meetings - Telecommunications - Site visits - Career growth & opportunities - Performance appraisals - Trainings & orientation - Email announcements - Donations | |

SUSTAINABILITY REPORT

MATERIALITY ASSESSMENT

This year, we reassessed and reidentified the sustainability issues that are most relevant to our stakeholders and our business.

After evaluating our findings from stakeholder engagement and our business priorities, we mapped out the sustainability issues raised by internal and external stakeholders on a materiality matrix. This matrix is updated regularly to reflect any changes in stakeholders' or the Group's priorities.



Material Topics

The following material topics were selected for disclosure:

Economical Performance A Responsible Employer

Building Strong Customer Relationships Supporting the Community

Anti-Corruption Waste

Occupational Health & Safety

ECONOMICAL PERFORMANCE

Union Steel has been listed on the SGX-ST Mainboard since 2005. As a publicly listed company, we are cognizant of our shareholders' expectations to generate financial returns. Accordingly, we are committed to upholding the Group's financial results' timely disclosures to help investors understand our position, strategies, and outlook.

For the financial year that ended 30 June 2021, the Group achieved a robust net profit of \$\$7.7 million, mainly due to the uptick in the metal recycling and trading business and the engineering segment of the marine deck equipment business despite the uncertain and volatile economic and operating environment. This was a significant turnaround from a net loss of \$\$7.8 million in FY2020. A final dividend of 4 cents per share was declared to reward the loyalty of our patient shareholders. For more details on the Group's financial performance and outlook, please refer to the Chairman's statement on pages 8 and 9, the financial highlights on pages 12 and 13, and financial statements from pages 56 to 103.

The Board and management are committed to adapting and overcoming the challenges faced by the Group. We will continue to undertake prudent cost and risk management initiatives to protect our shareholders' interests to deliver greater shareholder value as we advance. We make half-yearly and annual disclosures of financial results through SGXNet and announcements on significant corporate developments as they occur. Union Steel's corporate website is also a reliable source for updated information about the Group and the latest news releases.

Union Steel's Annual General Meeting remains the primary platform for shareholders to meet and engage with the Board and the Group's senior management team. During these meetings, the Board welcomes all formal and informal questions from shareholders.

The minutes of general meetings are available to shareholders upon request.



GLOBAL NETWORK

Suppliers

Customers

SUSTAINABILITY REPORT

BUILDING STRONG CUSTOMER RELATIONSHIPS

Building and maintaining strong long-term relationships is vital for the ongoing success of the Group's business. By being constantly responsive, forthright and approachable, we have built long-lasting relationships with our global network of customers and suppliers over the years.

We strive to deliver dedicated solutions and high-quality products to meet the specific requirements of our customers and their industries. Regular gathering of customer feedback is vital to our dedication in the improvement of our customer services.

Since FY2020, we have switched to using online and telecommunication channels for the gathering of customer feedback. Spurred by safe-distancing measures adopted in view of the COVID-19 pandemic, the Group has encouraged customer communications via a variety of channels, including email and online feedback/enquiry forms.

ANTI-CORRUPTION

INTERNAL CODE OF ETHICS

We identified ethical breaches as a material risk to our business operations in our risk management process.

Over the years, we have taken steps to strengthen our internal policies and controls, reinforcing our commitment to strive for the highest ethical standards. Since FY2020, the Group started progressively incorporating non-disclosure, non-compliance and non-solicitation clauses in our employment policies.

Group employees are provided with the Group's code of conduct at the start of their employment, and employees holding selected positions are required to make conflict of interest declarations. We also have a whistle-blowing policy approved by the Audit Committee and adopted by the Board. This policy provides a channel for our employees to report and raise their concerns about possible improprieties in corporate, financial and other matters in confidence and on an anonymous basis.

ANTI-CORRUPTION POLICY

The Group formulated a comprehensive anti-corruption policy in FY2019 that sought to ensure that our operations remain corruption-free. This framework has since been rolled out and is currently in force. Group employees are bound by this code of conduct.

Union Steel has, and will continue to have, zero tolerance towards any form of corruption and bribery in our businesses. This policy covers the responsibilities of all individuals in Union Steel and third-party agents, consultants and contractors. Training sessions are provided for our employees to ensure that they understand their responsibilities. The Group's suppliers and customers are also informed about the enhanced policy. The Group is committed to reporting all breaches of conduct to the authorities.

COMMITMENT TO ETHICAL SOURCING

The Group remains committed to ethical sourcing. We review and evaluate suppliers regularly to ensure that the suppliers we work with adhere to ethical business practices. Where necessary, we also conduct site visits as a means of validation.

During the year, there were no reported cases of corruption or fraudulent activities.

OCCUPATIONAL HEALTH & SAFETY

The Group has made good progress on adopting appropriate measures in our daily operations to build on core principles of sustainability, resilience and safety. To continually improve our occupational health and safety policies, we have appointed a decentralised Safety Committee. The Safety Committee works with external consultants to adopt new regulatory requirements, assess occupational and workplace risks, and maintain group-wide compliance with all relevant governing safety standards.

The Group's primary business activities involve machinery and construction sites, hence safety risk hazards such as slips, trips, falls, chemical exposure, load and unload, machinery operation are still the main topics to be promulgated. Cautionary signs across the Group's premises remind all employees and visitors that health and safety are top priorities.

Other initiatives taken by the Group to improve workplace health include:

- providing hearing protection and annual audiometric tests to employees exposed to loud noises at work; and
- upgrading workstation monitors for deskbound employees to prevent potential vision strain from prolonged computer usage.

Three minor incident reports were made in FY2021. All incidents were thoroughly investigated and the Safety Committee took actions to prevent such cases from reoccurring. The Safety Committee works hand in hand with our employees on improvement to our workplace health and safety, and to achieve the Group's goal of zero-incident report.

In FY2021, the Group converted one of its factories into an ancillary dormitory to house all technical and warehouse employees. The Group made this investment to provide a living environment with exposure to the COVID-19 virus kept minimal by strict Safe Management Measures. Other actions taken by the Group to cultivate a safe workplace for our employees and visitors to protect them from COVID-19 includes:

- split team arrangement for office-based employees to minimise contact;
- flexibility to work from home as required for employees with young children;

- temperature monitoring system with facial recognition at work premises;
- transportation for scheduled swab tests and vaccinations; and
- replacing in-person meetings with digital meetings.

The Group actively encourages all employees to complete their COVID-19 vaccination by giving time off on vaccination days.

| CATEGORY | FY2021 | FY2020 | FY2019 |
|-------------------------------|--------|--------|--------|
| Number of injuries | 3 | 2 | 2 |
| Work injury rate ¹ | 6 | 3 | 3 |
| Lost day rate ² | 6 | 3 | 3 |
| Work related fatalities | 0 | 0 | 0 |

- Injury rate refers to the number of work-related incidents per million man-hours worked.
- 2. Lost day rate refers to the number of man-days lost for every million hours worked.







Singapore Standard on occupational safety and health management



Workplace Safety and Health Management System

SUSTAINABILITY REPORT

A RESPONSIBLE EMPLOYER

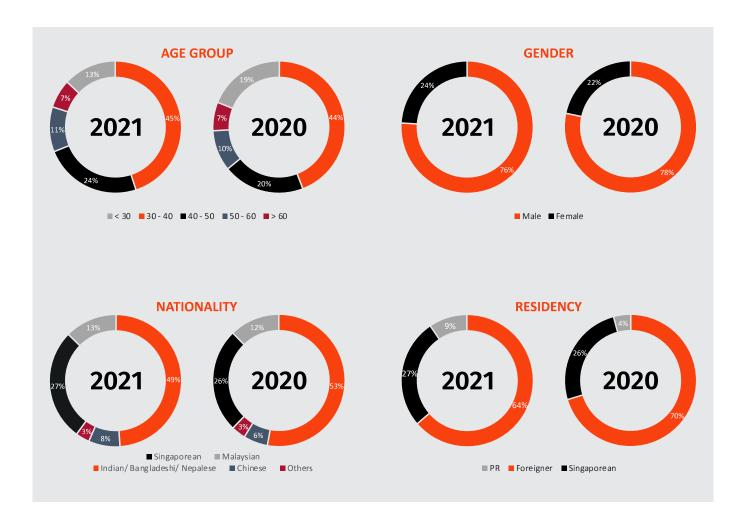
The Group recognises the importance of a balanced and inclusive workforce. Our human capital management strategy is the most vital asset to the Group's growth strategy. The increasing demand within the Group for employees with specialised skills in the tightened labour market has spurred us to review and reevaluate our current processes.

FAIR HIRING PRACTICES

Our employees come from different demographics. This diversity in our workforce allows our employees to benefit from each other, where experienced employees can instil knowledge while younger employees contribute fresh new ideas. We want to continue promoting a positive environment between managers and co-workers.

We are committed to open and fair hiring practices without gender bias. Due to the nature of our businesses, we currently have a higher percentage of male employees (76%) compared to female employees. The percentage of female employees is 24% in FY2021, a slight increment from 22% in FY2020.

We greatly encourage teamwork and bonding within our workforce. We want to ensure all employees are motivated, helpful and feel a sense of belonging to the organisation. Having a committed and educated workforce enables us to achieve our corporate growth strategy.



WASTE

We believe that we play an important role in the conservation of natural resources, and our actions can have a significant impact on the environment. Where possible, we seek to conduct our business in an environmentally responsible manner, with engagement and compliance with regulatory authorities in the jurisdictions where we operate.

Apart from complying with environmental legislation and regulations, we also strive to go above and beyond by incorporating good environmental practices into our daily processes. At the Group level, our ISO14001:2015 certification shows our commitment in doing our part for the environment, and at the same time serves as a reminder and a guide for our employees as they perform their duties.

Operationally, our metal recycling activities contribute to the conservation of natural resources. Our daily processes involve the collection of metal scrap and sorting them into their respective types and grades. Our sorting activities are a key factor in improving the quantity and quality of each recoverable material in the next stages of the recycling process. Based on the feedback from our customers, we are constantly looking for ways to fine-tune our sorting operations.

We also maximise the recovery by extracting non-recyclable attachments from metal scrap to reduce the environmental impact during the recycling process. Collection of general waste is another business activity where we strive to maximise the recovery of material. We extract metal scrap before disposal at NEA appointed sites. In FY2021, we recovered an estimated 350 tons of metal scrap from general waste with a recovery rate of 3.7%* (FY2020: estimated 400 tons, recovery rate 3.9%). In an effort to reduce our environmental footprint, we also have a fleet renewal program where vehicles such as excavators and forklifts are periodically replaced with newer and more efficient models with reduced carbon emissions and fuel consumption.

At our corporate offices, we discourage unnecessary printing and encourage the use of digital transmission of data. The Group has also maintained a strict zero-power waste policy by ensuring lights and air-conditioning are switched off when not in use. Since FY2020, we have expanded our program of encouraging employees to bring their recyclable waste to centralised collection points within our premises. Due to the widespread of COVID-19, where working-from-home becomes the new normal, we encourage and emphasize employees to practise waste sorting at home, proper disposal of used face masks and other protective expendables.

* Recovery rate refers to the total tonnage of metal scrap recovered/total tonnage of waste processed and sorted.

SUPPORTING THE COMMUNITY

The Group continues to give back to society with monetary contributions and volunteering. The Group strongly believes that helping our community is an opportunity to enrich life positively, connect with people for an individual growth too.

We are also a member of several trade organisations including the Singapore Metal & Machinery Association, and Singapore Iron Works Merchant Association. These trade organisations encourage the growth and development of their respective industries by building closer ties between member companies as well as with government bodies.

As a member of these associations, we are committed to upholding their principles which include, among others, adhering to ethical business practices and the elimination of anti-competitive behaviours.

SUSTAINABILITY REPORT

GRI CONTENT INDEX

| GRI | Disclosure | Reference | Page | | |
|--|--|---|--------------|--|--|
| 1. Organiza | ational Profile | | | | |
| 102-1 | Name of the organization | Annual Report 2021 > Corporate Profile | 2 - 3 | | |
| 102-2 | Activities, brands, products, and services | Annual Report 2021 > Business Overview | 4 - 5 | | |
| 102-3 | Location of headquarters | Annual Report 2021 > Corporate Profile | | | |
| 102-4 | Location of operations | Annual Report 2021 > Corporate Profile | 3 | | |
| 102-5 | Ownership and legal form | Annual Report 2021 > Corporate Structure | 7 | | |
| 102-6 | Markets served | Annual Report 2021 > Business Overview | 4 - 5 | | |
| | | Annual Report 2021 > Financial Highlights | 12 - 1 | | |
| 102-7 | Scale of the organization | About This Report | 15 | | |
| | Annual Report 2021 > Notes to financial statements | | 62 - 1 | | |
| 102-8 Information on employees and other workers | | About This Report | 15 | | |
| | A Responsible Employer | | 23 | | |
| 102-9 | Supply chain | Economical Performance | 20 | | |
| 102-10 | Significant changes to the organization and its supply chain | ply There were no significant changes to our organisational prof chain during the reporting period. | | | |
| 102-11 | Precautionary Principle or approach | NA | | | |
| 102-12 External initiatives | | Occupational Health & Safety | 22 | | |
| | Waste | | 24 | | |
| 102-13 | Membership of associations | Supporting The Community | 24 | | |
| 2. Strategy | , | | | | |
| 102-14 | Statement from senior decision-maker | Annual Report 2021 > Chairman's Statement | 8 - 9 | | |
| 102-15 | Key impacts, risks, and opportunities | Stakeholder Engagement | 18 | | |
| 3. Ethics a | nd integrity | | | | |
| 102-16 | Values, principles, standards, and norms of behaviour | Anti-Corruption | 21 | | |
| 102-17 | Mechanisms for advice and concerns about ethics | Anti-Corruption | 21 | | |
| 4. Governa | nnce | | | | |
| 102-18 | Governance structure | Annual Report 2021 > Statement of Corporate Governance | 29 - 4 | | |
| 5. Stakeho | lder engagement | | | | |
| 102-40 | List of stakeholder groups | Stakeholder Engagement | 18 | | |
| 102-41 | Collective bargaining agreements | There were no employees covered by collective bargaining agr the reporting period. | eements duri | | |
| 102-42 | Identifying and selecting stakeholders | About This Report | 15 | | |
| | | Board Statement | 17 | | |
| | | Sustainability Committee | 17 | | |
| 102-43 | Approach to stakeholder engagement | Stakeholder Engagement | 18 | | |

GRI CONTENT INDEX

| GRI | Disclosure | Reference | Pa | age |
|---|--|--|-----------|-----------------------------------|
| 102-44 | Key topics and concerns raised | Stakeholder Engagement | 1 | 8 |
| | | Materiality assessment | 1 | 9 |
| 102-45 | Entities included in the consolidated financial statements | Annual Report 2021 > Corporate Profile | | 3 |
| | | About This Report | 1 | 5 |
| 102-46 | Defining report content and topic Boundaries | Materiality Assessment | 1 | 9 |
| 102-47 | List of material topics | Materiality Assessment | 1 | 9 |
| 102-48 | Restatements of information | NA | | |
| 102-49 | Changes in reporting | No significant changes from prior reporting periods. | | |
| 102-50 | Reporting period | About This Report | 1 | 5 |
| 102-51 | Date of most recent report | About This Report | 1 | 5 |
| 102-52 | Reporting cycle | About This Report | 1 | 5 |
| 102-53 | Contact point for questions regarding the report | About This Report | 1 | 5 |
| 102-54 | Claims of reporting in accordance with the GRI Standards | About This Report | 1 | 5 |
| 102-55 | GRI content index | GRI Content Index | 25 | - 27 |
| 102-56 | External assurance | Annual Report 2021 > Statement Of Corporate Governance | 29 | - 48 |
| | | | | |
| | ANAGEMENT APPROACH | | | |
| 103-1 | Explanation of the material topic and its Boundary | Materiality Assessment | 1 | 9 |
| 103-2 | The management approach and its components | Sustainability Committee | 1 | 7 |
| 103-3 | Evaluation of the management approach | Sustainability Committee | 1 | 7 |
| GRI 201 EC | CONOMIC PERFORMANCE | | | |
| 201-1 | Direct economic value generated and distributed | Economical Performance | | |
| | | | 2 | 20 |
| | - | | | 20 es and |
| 201-2 | Financial implications and other risks and opportunities due to climate change | We do not explicitly refer to the financial implications & or opportunities due to climate change. | | |
| | Financial implications and other risks and opportunities | We do not explicitly refer to the financial implications & or | | s and |
| 201-2 | Financial implications and other risks and opportunities due to climate change Defined benefit plan obligations and other retirement | We do not explicitly refer to the financial implications & or opportunities due to climate change. | ther risk | s and |
| 201-2 201-3 201-4 | Financial implications and other risks and opportunities due to climate change Defined benefit plan obligations and other retirement plans Financial assistance received from government | We do not explicitly refer to the financial implications & of opportunities due to climate change. Annual Report 2021 > Statement Of Corporate Governance | ther risk | as and - 48 |
| 201-2 201-3 201-4 GRI 205 AN | Financial implications and other risks and opportunities due to climate change Defined benefit plan obligations and other retirement plans Financial assistance received from government | We do not explicitly refer to the financial implications & or opportunities due to climate change. Annual Report 2021 > Statement Of Corporate Governance Annual Report 2021 > Financial Statements | ther risk | - 48 - 103 |
| 201-2 201-3 201-4 GRI 205 AN 205-1 | Financial implications and other risks and opportunities due to climate change Defined benefit plan obligations and other retirement plans Financial assistance received from government NTI-CORRUPTION Operations assessed for risks related to corruption | We do not explicitly refer to the financial implications & or opportunities due to climate change. Annual Report 2021 > Statement Of Corporate Governance Annual Report 2021 > Financial Statements Anti-Corruption | 29 56 | s and - 48 - 103 |
| 201-2 201-3 201-4 GRI 205 AN | Financial implications and other risks and opportunities due to climate change Defined benefit plan obligations and other retirement plans Financial assistance received from government | We do not explicitly refer to the financial implications & or opportunities due to climate change. Annual Report 2021 > Statement Of Corporate Governance Annual Report 2021 > Financial Statements | 29 56 | - 48 - 103 |
| 201-2 201-3 201-4 GRI 205 AN 205-1 | Financial implications and other risks and opportunities due to climate change Defined benefit plan obligations and other retirement plans Financial assistance received from government NTI-CORRUPTION Operations assessed for risks related to corruption Communication and training about anti-corruption | We do not explicitly refer to the financial implications & or opportunities due to climate change. Annual Report 2021 > Statement Of Corporate Governance Annual Report 2021 > Financial Statements Anti-Corruption | 29 56 | s and - 48 - 103 |
| 201-2 201-3 201-4 GRI 205 AN 205-1 205-2 | Financial implications and other risks and opportunities due to climate change Defined benefit plan obligations and other retirement plans Financial assistance received from government NTI-CORRUPTION Operations assessed for risks related to corruption Communication and training about anti-corruption policies and procedures Confirmed incidents of corruption and actions taken | We do not explicitly refer to the financial implications & or opportunities due to climate change. Annual Report 2021 > Statement Of Corporate Governance Annual Report 2021 > Financial Statements Anti-Corruption Anti-Corruption | 29 56 | s and - 48 - 103 |
| 201-2 201-3 201-4 GRI 205 AN 205-1 205-2 205-3 | Financial implications and other risks and opportunities due to climate change Defined benefit plan obligations and other retirement plans Financial assistance received from government NTI-CORRUPTION Operations assessed for risks related to corruption Communication and training about anti-corruption policies and procedures Confirmed incidents of corruption and actions taken | We do not explicitly refer to the financial implications & or opportunities due to climate change. Annual Report 2021 > Statement Of Corporate Governance Annual Report 2021 > Financial Statements Anti-Corruption Anti-Corruption | 29 56 | s and - 48 - 103 |
| 201-2 201-3 201-4 GRI 205 AN 205-1 205-2 205-3 GRI 306 W | Financial implications and other risks and opportunities due to climate change Defined benefit plan obligations and other retirement plans Financial assistance received from government NTI-CORRUPTION Operations assessed for risks related to corruption Communication and training about anti-corruption policies and procedures Confirmed incidents of corruption and actions taken | We do not explicitly refer to the financial implications & or opportunities due to climate change. Annual Report 2021 > Statement Of Corporate Governance Annual Report 2021 > Financial Statements Anti-Corruption Anti-Corruption Anti-Corruption | 29 56 | s and - 48 - 103 21 21 |
| 201-2 201-3 201-4 GRI 205 AN 205-1 205-2 205-3 GRI 306 WA 306-1 | Financial implications and other risks and opportunities due to climate change Defined benefit plan obligations and other retirement plans Financial assistance received from government NTI-CORRUPTION Operations assessed for risks related to corruption Communication and training about anti-corruption policies and procedures Confirmed incidents of corruption and actions taken ASTE Waste generation and significant waste-related impacts | We do not explicitly refer to the financial implications & or opportunities due to climate change. Annual Report 2021 > Statement Of Corporate Governance Annual Report 2021 > Financial Statements Anti-Corruption Anti-Corruption Waste | 29 56 | es and - 48 - 103 - 103 - 21 - 21 |

SUSTAINABILITY REPORT

GRI CONTENT INDEX

| GRI | Disclosure | Reference | Page |
|------------|---|--|------|
| 306-5 | Waste directed to disposal | Waste | 24 |
| GRI 401 EI | MPLOYMENT | | |
| 401-1 | New employee hires and employee turnover | A Responsible Employer | 23 |
| 401-2 | Benefits provided to full-time employees that are not provided to temporary or part-time employees | NA | |
| 401-3 | Parental leave | NA | |
| GRI 403 O | CCUPATIONAL HEALTH AND SAFETY | | |
| 403-1 | Occupational health and safety management system | Occupational Health & Safety | 22 |
| 403-2 | Hazard identification, risk assessment, and incident investigation | Occupational Health & Safety | 22 |
| 403-3 | Occupational health services | health services Occupational Health & Safety | |
| 403-4 | Worker participation, consultation, and communication on occupational health and safety | Occupational Health & Safety | 22 |
| 403-5 | Worker training on occupational health and safety | Occupational Health & Safety | 22 |
| 403-6 | Promotion of worker health | Occupational Health & Safety | 22 |
| 403-7 | Prevention and mitigation of occupational health and safety impacts directly linked by business relationships | Occupational Health & Safety | 22 |
| 403-8 | Workers covered by an occupational health and safety management system | Occupational Health & Safety | 22 |
| 403-9 | Work-related injuries | Occupational Health & Safety | 22 |
| 403-10 | Work-related ill health | Occupational Health & Safety | 22 |

FINANCIAL CONTENTS

| INDEPENDENT AUDITOR'S REPORT 52 STATEMENTS OF FINANCIAL POSITION 56 CONSOLIDATED STATEMENT OF COMPREHENSIVE INCOME 58 STATEMENTS OF CHANGES IN EQUITY 59 CONSOLIDATED STATEMENT OF CASH FLOWS 60 NOTES TO THE FINANCIAL STATEMENTS 62 SHAREHOLDING STATISTICS 104 NOTICE OF ANNUAL GENERAL MEETING 106 | STATEMENT OF CORPORATE GOVERNANCE | 29 |
|---|--|-----|
| STATEMENTS OF FINANCIAL POSITION 56 CONSOLIDATED STATEMENT OF COMPREHENSIVE INCOME 58 STATEMENTS OF CHANGES IN EQUITY 59 CONSOLIDATED STATEMENT OF CASH FLOWS 60 NOTES TO THE FINANCIAL STATEMENTS 62 SHAREHOLDING STATISTICS 104 NOTICE OF ANNUAL GENERAL MEETING 106 | DIRECTORS' STATEMENT | 49 |
| CONSOLIDATED STATEMENT OF COMPREHENSIVE INCOME 58 STATEMENTS OF CHANGES IN EQUITY 59 CONSOLIDATED STATEMENT OF CASH FLOWS 60 NOTES TO THE FINANCIAL STATEMENTS 62 SHAREHOLDING STATISTICS 104 NOTICE OF ANNUAL GENERAL MEETING 106 | INDEPENDENT AUDITOR'S REPORT | 52 |
| STATEMENTS OF CHANGES IN EQUITY 59 CONSOLIDATED STATEMENT OF CASH FLOWS 60 NOTES TO THE FINANCIAL STATEMENTS 62 SHAREHOLDING STATISTICS 104 NOTICE OF ANNUAL GENERAL MEETING 106 | STATEMENTS OF FINANCIAL POSITION | 56 |
| CONSOLIDATED STATEMENT OF CASH FLOWS 60 NOTES TO THE FINANCIAL STATEMENTS 62 SHAREHOLDING STATISTICS 104 NOTICE OF ANNUAL GENERAL MEETING 106 | CONSOLIDATED STATEMENT OF COMPREHENSIVE INCOME | 58 |
| NOTES TO THE FINANCIAL STATEMENTS 62 SHAREHOLDING STATISTICS 104 NOTICE OF ANNUAL GENERAL MEETING 106 | STATEMENTS OF CHANGES IN EQUITY | 59 |
| SHAREHOLDING STATISTICS 104 NOTICE OF ANNUAL GENERAL MEETING 106 | CONSOLIDATED STATEMENT OF CASH FLOWS | 60 |
| NOTICE OF ANNUAL GENERAL MEETING 106 | NOTES TO THE FINANCIAL STATEMENTS | 62 |
| | SHAREHOLDING STATISTICS | 104 |
| ANNUAL GENERAL MEETING PROXY FORM 113 | NOTICE OF ANNUAL GENERAL MEETING | 106 |
| | ANNUAL GENERAL MEETING PROXY FORM | 113 |

STATEMENT OF **CORPORATE GOVERNANCE**

Union Steel Holdings Limited ("Company") and its subsidiaries (collectively, the "Group") are committed to set corporate governance practices in place which are in line with the recommendations of the Code of Corporate Governance 2018 ("Code") to provide the structure through which the objectives of protection of shareholders' interest and enhancement of long term shareholders' value are met.

This report describes the corporate governance practices adopted by the Company for the financial year ended 30 June 2021 with specific reference made to each of the principles of the Code. The Company has complied substantially with the requirements of the Code and will continue to review its practices on an ongoing basis. It has provided an explanation for any deviation from the Code, where applicable.

(A) BOARD MATTERS

Board's Conduct of its Affairs

Principle 1: The company is headed by an effective Board which is collectively responsible and works with Management for the long-term success of the company.

The Board's primary role is to protect and enhance long-term shareholders' value. Its responsibilities are distinct from Management responsibilities. It sets the overall strategy for the Group and supervises executive Management. To fulfil this role, the Board sets strategic direction, establishes goals for Management and monitors the achievement of these goals, thereby taking responsibility for the overall corporate governance of the Group.

In addition to its statutory duties, the principal functions of the Board are:

- (1) Approving policies, strategies and financial objectives of the Company and reviewing Management's performance;
- (2) Overseeing the processes for evaluating the adequacy of internal controls, risk management, financial reporting and compliance;
- (3) Approving nomination and appointment of directors, committee members and key personnel; and
- (4) Approving annual budget, major funding and expansion proposals, capital investment, major acquisition and divestment proposals.

All Directors objectively discharge their duties and responsibilities at all times as fiduciaries and take decisions in the interests of the Company.

To assist in the execution of its responsibilities, the Board has established a number of Board Committees, namely the Audit Committee ("AC"), the Nominating Committee ("NC") and the Remuneration Committee ("RC") (collectively "Board Committees"). These Board Committees function within clearly defined terms of reference and operating procedures, which are reviewed on a regular basis to ensure their continued relevance. The effectiveness of each Board Committees is also constantly monitored.

The Board currently holds at least 2 scheduled meetings each year. In addition, it holds additional meetings at such other times as may be necessary to address specific significant matters that may arise. Important matters concerning the Group are also put to the Board for its decision by way of written resolutions. The Company's Constitution has provision for Board meetings to be held via telephone or videoconference.

The following table discloses the number of meetings held for Board and Board Committees and the attendance of all Directors for the financial year ended 30 June 2021:

| | Во | ard | Audit Co | ommittee | Nominating | Committee | Remuneration Committe | |
|--------------|----------------------------|--------------------------------|----------------------------|--------------------------------|----------------------------|--------------------------------|----------------------------|--------------------------------|
| Name | No. of Meetings Held | No. of Meetings Attended |
| Ang Yu Seng | 2 | 2 | 2 | 2* | 1 | 1 | 1 | 1* |
| Ang Yew Chye | 2 | 2 | 2 | 2* | 1 | 1* | 1 | 1* |

^{*} By invitation

STATEMENT OF **CORPORATE GOVERNANCE**

| | Во | ard | Audit Co | ommittee | Nominating Committee Remuneration | | on Committee | |
|----------------------------|----------------------------|--------------------------------|----------------------------|--------------------------------|-----------------------------------|--------------------------------|----------------------------|--------------------------------|
| Name | No. of Meetings Held | No. of Meetings Attended | No. of Meetings Held | No. of Meetings Attended | No. of Meetings Held | No. of Meetings Attended | No. of Meetings Held | No. of Meetings Attended |
| Siau Kai Bing | 2 | 2 | 2 | 2 | 1 | 1 | 1 | 1 |
| Tan Min-Li | 2 | 2 | 2 | 2 | 1 | 1 | 1 | 1 |
| Wong Loke Tan | 2 | 2 | 2 | 2 | 1 | 1* | 1 | 1 |
| Goi Kok Ming (Wei Guoming) | 2 | 2 | 2 | 2* | 1 | - | 1 | - |

^{*} By invitation

The Board has adopted a set of internal guidelines setting forth matters that require Board approval. Matters which are specifically reserved for the Board's decision are those involving significant acquisitions, disposals and financing proposals, reviewing and approving the Group's corporate policies, monitoring the performance of the Group and transactions relating to investment, financing and legal and corporate secretarial. The Management understands that these matters require approval from the Board. The Board will review these internal guidelines on a periodic basis to ensure their relevance to the operations of the Company. Directors are required to act in good faith and discharge their fiduciary duties and responsibilities in the interest of the Company at all times.

The Directors are also updated regularly on changes to the Singapore Exchange Trading Securities Limited ("SGX-ST") listing rules, risk management, corporate governance, insider trading and the key changes in the relevant regulatory requirements and financial reporting standards and the relevant laws and regulations to facilitate effectively discharge of their fiduciary duties as Board or Board Committee members.

News releases issued by the SGX-ST and the Accounting and Corporate Regulatory Authority ("ACRA") which are relevant to the Directors are circulated to the Board. The Company Secretaries would inform the Directors of upcoming conferences and seminars relevant to their roles as Directors of the Company. Annually, the independent auditor ("EA") update the AC and the Board on the new and revised financial reporting standards that are applicable to the Group.

The Company has an orientation programme for all new Directors and also for Directors to attend any appropriate training programme in order to discharge their duties as Directors.

Directors are encouraged to attend seminars and receive training to improve themselves in the discharge of Directors' duties and responsibilities. Changes to regulations and accounting standards are monitored closely by the Management. To keep pace with such regulatory changes, the Company provides opportunities for ongoing education and training on the Board processes and best practices as well as updates on changes in legislation and financial reporting standards, regulations and guidelines from the SGX-ST Listing Rules that affect the Company and/or the Directors in discharging their duties.

Newly appointed Directors will be briefed by the Management on the business activities of the Group, governance policies, policies on disclosure of interests in securities, the rules relating to disclosure of any conflict of interest in a transaction involving the Company, prohibitions in dealing in the Company's securities and restrictions on disclosure of price sensitive information. In addition, the Management regularly updates and familiarises the Directors on the business activities of the Company during the Board meetings.

A formal letter of appointment would be furnished to every newly appointed Director upon their appointment explaining, among other matters, their roles, obligations, duties and responsibilities as member of the Board.

STATEMENT OF **CORPORATE GOVERNANCE**

Board Composition and Guidance

Principle 2: The Board has an appropriate level of independence and diversity of thought and background in its composition to enable it to make decisions in the best interests of the company.

Presently, the Board comprises two (2) Executive Directors, one (1) Non-Executive Director and three (3) Independent Directors:

| Name of Director | Board | Audit Committee | Nominating Committee | Remuneration Committee |
|--------------------------------|---|-----------------|----------------------|------------------------|
| Mr. Ang Yu Seng | Executive Chairman and Chief Executive Officer | - | Member | - |
| Mr. Ang Yew Chye | Executive Director | - | - | - |
| Mr. Goi Kok Ming (Wei Guoming) | Non-Executive Director | - | - | - |
| Mr. Siau Kai Bing | Lead Independent Director | Chairman | Member | Member |
| Mr. Wong Loke Tan | Independent Director | Member | - | Chairman |
| Ms. Tan Min-Li | Independent Director | Member | Chairman | Member |

There is presently a strong independent element on the Board. Half of the Board is made up of Independent Directors and the independence of each Director is reviewed by the NC. The criteria for independence is determined based on the definition as provided in the Code and the independence of each Director is reviewed annually by the NC. The Board considers an Independent Director as one who has no relationship with the Company, its related companies, its substantial shareholders or its officers that could interfere, or be reasonably perceived to interfere, with the exercise of the Directors' independent business judgment of the Group's affairs. The NC has reviewed the independence of each Independent Director and is of the view that these Directors are independent.

The NC has conducted a rigorous review on the independence of the Independent Director, Mr. Siau Kai Bing and has considered that Mr. Siau Kai Bing is independent even though he has served on the Board beyond 9 years. The relevant factors that were taken into consideration in determining the independence of Mr. Siau Kai Bing are set out in Principle 4 below. Having considered the relevant factors, the NC had determined that Mr. Siau Kai Bing has demonstrated strong independence in character and judgement over the years in discharging his duties and responsibilities as an Independent Director. His continued presence as an Independent Board member will ensure best practices being followed and provide effective oversight and compliance with good corporate governance.

Accordingly, the NC had recommended to the Board that he continues to be considered independent, notwithstanding he has served on the Board for more than nine years from the date of his first appointment. Mr. Siau Kai Bing, being a NC member, abstained from any discussion and voting on the matter.

The Board had concurred with the NC's assessment. As the Company will adopt the two-tier voting process ahead of the Rule 210(5) (d)(iii) of the Listing Manual of the SGX-ST coming into effect on 1 January 2022, Mr. Siau Kai Bing will be subject to the two-tier voting process in connection with his re-election and continued appointment as independent director at the forthcoming annual general meeting.

The NC reviews the size and composition of the Board and Board Committees of the Company to ensure that the size of the Board and Board Committees are conducive for effective discussions and decision-making and that the Board and Board Committees have the appropriate mix of skills, knowledge and experience as well as an appropriate balance of Independent Directors. The NC, with the concurrence of the Board and Board Committees, considers that the present Board size and number of Committees facilitate effective decision-making and are appropriate for the nature and scope of the Company's operations. The Board will constantly examine its size with a view to determining its impact upon its effectiveness.

STATEMENT OF **CORPORATE GOVERNANCE**

The Directors appointed are qualified professionals who, as a group, possess a diverse range of expertise to provide core competencies such as accounting or finance, business or management experience, legal and regulatory, and industry knowledge, which combined, provides core competencies necessary to lead and govern the Group effectively. The Directors' objective judgment, collective experience and knowledge are invaluable to the Group and this has allowed for the useful exchange of ideas and views.

The Non-Executive Director and Independent Directors exercise no management functions in the Group. The role of the Non-Executive Director and Independent Directors is particularly important in ensuring that the strategies proposed by Management are fully discussed and rigorously examined and reviewing the performance of Management in meeting agreed goals and objectives and monitor the reporting of performance.

The Company co-ordinates informal meeting sessions for the Non-Executive Director and Independent Directors to meet on a need-basis without the presence of the Management to discuss matters such as the Group's financial performance, corporate governance initiatives, Board processes, succession planning as well as leadership development and the remuneration of the Executive Directors.

Profiles of the Board are set out in "Board of Directors" section of this Annual Report.

Chairman and Chief Executive Officer ("CEO")

Principle 3: There is a clear division of responsibilities between the leadership of the Board and Management, and no one individual has unfettered powers of decision-making.

Mr. Ang Yu Seng, the Executive Chairman and CEO, is also the controlling shareholder of the Company, takes an active role in the Management of the Group.

The responsibilities of the Chairman include:

- (1) Scheduling of meetings to enable the Board to perform its duties responsibly while not interfering with the flow of the Group's operations;
- (2) Ensuring that Directors receive accurate, timely and clear information, and ensuring effective communication with shareholders;
- (3) Ensuring the Group's compliance with the Code; and
- (4) Acting in the best interest of the Group and of the shareholders.

The Company Secretaries may be called to assist the Chairman in any of the above. As the CEO, Mr. Ang Yu Seng is responsible for the overall management, strategic direction, ensuring that its organizational objectives are achieved and the day-to-day operations of the Group.

The Board had appointed Mr. Siau Kai Bing as the Lead Independent Director to co-ordinate and to lead the Independent Directors to provide a non-executive perspective and contribute to a balance of viewpoints on the Board. He is the principal liaison on Board issues between the Independent Directors and the Executive Chairman. He is available to shareholders when they have concerns or contact through the normal channels of the Executive Chairman and CEO / Group Finance Manager has failed to resolve or is inappropriate.

The Independent Directors, led by the Lead Independent Director, meet amongst themselves without the presence of the other Directors where necessary and the Lead Independent Director will provide feedback to the Chairman after such meetings.

Board Membership

Principle 4: The Board has a formal and transparent process for the appointment and re-appointment of directors, taking into account the need for progressive renewal of the Board.

The Board, through the delegation of its authority to the NC, has endeavoured to ensure that Directors appointed to the Board possess the relevant background, experience and knowledge in business, finance and management skill to enable the Board to make effective decisions.

STATEMENT OF CORPORATE GOVERNANCE

The NC comprises two (2) Independent Directors and one (1) Executive Director as follows:

Nominating Committee

Ms. Tan Min-Li (Chairman) Mr. Ang Yu Seng

Mr. Siau Kai Bing

Based on the written terms of reference approved by the Board, the principal functions of the NC are:

- (1) Reviewing and making recommendations to the Board on all candidates nominated for appointment to the Board of the Company and of its subsidiaries;
- (2) Reviewing and recommending to the Board on an annual basis, the Board structure, size and composition, taking into account, the balance between Executive Directors, Non-Executive Directors and Independent Directors to ensure that the Board as a whole possesses the right blend of relevant experiences and core competencies to effectively manage the Company;
- (3) Procuring that at least one-third of the Board shall comprise Independent Directors;
- (4) Identifying and making recommendations to the Board as to which Directors are to retire by rotation and to be put forward for reelection at each Annual General Meeting ("AGM") of the Company, having regard to the Directors' contribution and performance, including the Independent Directors;
- (5) Determining whether a Director is independent; and
- (6) Proposing a set of objective performance criteria to the Board for approval and implementation, evaluating the effectiveness of the Board as a whole and the contribution of each Director to the effectiveness of the Board.

The NC is responsible for identifying and recommending new Directors to the Board, after considering the necessary and desirable competencies. In selecting potential new Directors, the NC will seek to identify the competencies required to enable the Board to fulfil its responsibilities. The NC may engage consultants to undertake research on, or assess, candidates applying for new positions on the Board, or to engage such other independent experts, as it considers necessary to carry out its duties and responsibilities. Recommendations for new Directors are put to the Board for its consideration.

New Directors are appointed by way of a Board resolution following which they are subject to re-election at the next AGM.

The Company's Constitution requires one-third of the Board (except for the Managing Director) to retire by rotation at every AGM. Directors who retire are eligible to offer themselves for re-election. Pursuant to Regulation 97 of the Company's Constitution, Directors of the Company who were newly appointed by the Board since the last AGM will have to retire at the forthcoming AGM.

In considering whether an Independent Director who has served on the Board beyond 9 years is still independent, the Board has taken into consideration the following factors:

- (1) The amount of experience and wealth of knowledge that the Independent Director brings to the Company;
- (2) The attendance, active participation and ability to express his views independently at all times and present constructive challenges on issues, in the proceedings and decision-making process of the Board and Board Committee meetings;
- (3) Provision of continuity and stability to the Management at the Board level as the independent Director has developed deep insight into the business of the Company and possesses experience and knowledge of the business;
- (4) The qualifications of the Independent Director and his expertise provide reasonable checks and balances for the Management;
- (5) The Independent Director has provided adequate attention and sufficient time has been devoted to the proceedings and business of the Company. He is adequately prepared, responsive and heavily involved in the discussions at the meeting; and
- (6) The Independent Director provides overall guidance to Management and acts as a safeguard for the protection of Company's assets and shareholders' interests.

STATEMENT OF **CORPORATE GOVERNANCE**

In this regard, the NC has conducted a rigorous review of the suitability of Mr. Siau Kai Bing being the Independent Director who has served on the Board beyond 9 years and has determined that Mr. Siau Kai Bing remains independent. Mr. Siau Kai Bing had abstained from voting on any resolution in respect of his own appointment. In addition, the NC is of the view that Mr. Wong Loke Tan and Ms. Tan Min-Li are independent (as defined in the Code) and are able to exercise judgement on the corporate affairs of the Group independent of the Management.

Under the Listing Rule that will come into effect 1 January 2022, the appointment of independent directors who have served an aggregate period of more than nine years will be subject to a two-tier voting process to be approved by the majority of (i) all shareholders and (ii) all shareholders, excluding shareholders who also serve as directors or the CEO (and their associates). The two-tier voting process will be valid for a term of the independent director appointment (up to three years).

Mr. Siau Kai Bing had voluntarily offered himself to be subject to the two-tier voting process. The Company will adopt the two-tier voting process ahead of the Rule 210(5)(d)(iii) of the Listing Manual of the SGX-ST coming into effect on 1 January 2022 and table the respective resolutions proposing the re-election and continued appointment of Mr. Siau Kai Bing as independent director at the forthcoming AGM.

Despite some of the Directors having other Board representations, the NC is satisfied that these Directors are able to and have adequately carried out their duties as Directors of the Company. Currently, the Board has not determined the maximum number of listed Board representations which any director may hold. The NC and the Board will review the requirement to determine the maximum number of listed Board representations as and when it deems fit.

There is no alternate Director being appointed to the Board for the financial year ended 30 June 2021.

The NC has recommended to the Board that Mr. Siau Kai Bing and Ms. Tan Min-Li be nominated for re-election under Regulation 91 of the Company's Constitution at the forthcoming AGM. The Board had accepted the NC's recommendation.

Each member of the NC shall abstain from voting on any resolutions in respect of his or her re-nomination as a Director.

The key information regarding Directors such as academic and professional qualifications, Board Committees served, directorships or chairmanships both present and past held over the preceding three years in other listed companies and other major appointments, whether the appointment is executive or non-executive are set out in "Particulars of Directors pursuant to the Code of Corporate Governance" in the Annual Report.

Board Performance

Principle 5: The Board undertakes a formal annual assessment of its effectiveness as a whole, and that of each of its board committees and individual directors.

While the Code recommends the NC being responsible for assessing the Board as a whole and also the individual evaluation of each Directors' contribution, the NC is of the view that it is more appropriate and effective to assess the Board as a whole, bearing in mind that each member of the Board contributes in different way to the success of the Company and Board decisions are made collectively.

The NC has established a review process to assess the performance and effectiveness of the Board as a whole, the Board Committees and individual self-assessment to assess each Director's contribution to the Board's effectiveness. During FY2021, all Directors were requested to complete a Board Committees, Board and Individual Director Evaluation questionnaire designed to seek their views on the various aspects of the Board's performance so as to assess the overall effectiveness of the Board. No external facilitator was used during the evaluation process in FY2021.

The responses were collated and reviewed by the NC which then makes recommendations to the Board aimed at helping the Board to discharge its duties more effectively. The appraisal process focuses on a set of performance criteria which includes the evaluation of the size and composition of the Board, the Board's access to information, Board processes and accountability, Board performance in relation to discharging its principal responsibilities and the Directors' standards of conduct. Following the review, the NC is of the view that the Board and its Board Committees operate effectively and each Director is contributing to the overall effectiveness of the Board.

The Board and the NC have endeavoured to ensure that Directors appointed to the Board possess the relevant experience, knowledge and expertise critical to the Group's business.

STATEMENT OF **CORPORATE GOVERNANCE**

(B) REMUNERATION MATTERS

Procedures for Developing Remuneration Policies

Principle 6: The Board has a formal and transparent procedure for developing policies on director and executive remuneration, and for fixing the remuneration packages of individual directors and key management personnel. No director is involved in deciding his or her own remuneration.

The RC comprises three (3) Independent Directors as follows:

Remuneration Committee

Mr. Wong Loke Tan (Chairman) Mr. Siau Kai Bing Ms. Tan Min-Li

The RC is established for the purpose of ensuring that there is a formal and transparent procedure for developing policy on executive remuneration and for fixing the remuneration packages of individual Directors. The overriding principle is that no Director should be involved in deciding his or her own remuneration. It has adopted written terms of reference that defines its membership, roles and functions and administration.

The duties of the RC are as follows:

- (1) Reviewing and recommending to the Board a framework of remuneration and specific remuneration packages for all Directors of the Company;
- (2) Reviewing the service contracts of Executive Directors;
- (3) Reviewing and enhancing the compensation structure with incentive performance for key management personnel; and
- (4) Overseeing the general compensation of employees of the Group with a goal to motivate, recruit and retain employees and directors through competitive compensation and progressive policies.

No Director is involved in deciding his own remuneration, except in providing information and documents if specifically requested by the RC to assist in its deliberations.

The RC has full authority to engage any external professional advice on matters relating to remuneration as and when the need arises. The expenses of such services shall be borne by the Company. There were no remuneration consultants engaged by the Company in FY2021.

In reviewing the service agreements of the Executive Directors and key management personnel of the Company, the RC will review the Company's obligations arising in the event of termination of these service agreements to ensure that such service agreements contain fair and reasonable termination clauses which are not overly generous. The RC aims to be fair and avoid rewarding poor performance.

Level and Mix of Remuneration

Principle 7: The level and structure of remuneration of the Board and key management personnel are appropriate and proportionate to the sustained performance and value creation of the company, taking into account the strategic objectives of the company.

The remuneration policy of the Company is to provide compensation packages at market rates, which reward successful performance and attract, retain and motivate Directors and key Senior Management.

STATEMENT OF **CORPORATE GOVERNANCE**

The Executive Directors' and key Senior Management's remuneration packages are based on service agreements and their remuneration is determined by having regard to the performance of the individuals, the Group and industry benchmarks. The remuneration package for the Executive Directors and key Senior Management staff are made up of both fixed and variable components. The variable component is determined based on the performance of the individual employee as well as the Group's performance. The service agreements of the Executive Directors have been renewed for a further period of 3 years with effect from 1 July 2021. The Executive Directors do not receive Directors' fees.

Non-Executive Director and Independent Directors are paid Directors' fees of an agreed amount based on their contributions, taking into account factors such as effort and time spent and the respective responsibilities of the Directors. Directors' fees are recommended by the Board for approval at the Company's AGM.

The Company does not use contractual provisions to allow the Company to reclaim incentive components of remuneration from Executive Directors and key management personnel in exceptional circumstances of misstatement of financial results or of misconduct resulting in financial loss to the Company. The Executive Directors owe a fiduciary duty to the Company. The Company should be able to avail itself to remedy against the Executive Directors in the event of such breach of fiduciary duties.

Directors' Remuneration

36

Principle 8: The company is transparent on its remuneration policies, level and mix of remuneration, the procedure for setting remuneration, and the relationships between remuneration, performance and value creation.

A breakdown showing the level and mix of remuneration paid/payable for the financial year ended 30 June 2021 to each individual Director of the Company is as follows:

| Name of Director | Salary | Bonus | Director's Fees | Allowances and Other Benefits* | Total |
|------------------------------------|--------|-------|-----------------|-----------------------------------|-------|
| | % | % | % | % | % |
| \$\$750,000 to below \$\$1,000,000 | | | | | |
| Mr. Ang Yu Seng | 50 | 4 | - | 46 | 100 |
| \$\$500,000 to below \$750,000 | | | | | |
| Mr. Ang Yew Chye | 55 | 5 | - | 40 | 100 |
| Below S\$250,000 | | | | | |
| Mr. Goi Kok Ming | - | - | 100 | - | 100 |
| Mr. Siau Kai Bing | - | - | 100 | - | 100 |
| Mr. Wong Loke Tan | - | - | 100 | - | 100 |
| Ms. Tan Min-Li | - | - | 100 | - | 100 |

^{*} Allowances and Other benefits of Executive Directors include performance incentives

For the financial year ended 30 June 2021, the Company only identified 1 key management personnel. Details of remuneration paid to top key management personnel of the Group (who is not Directors or CEO) for the financial year ended 30 June 2021 are set out below:

| Name of Key Management Personnel | Allowances and Other Salary Bonus Benefits* T | | | | |
|----------------------------------|--|---|----|-----|--|
| | % | % | % | % | |
| \$\$250,000 to below \$\$500,000 | | | | | |
| Mr. Wilson Ong | 81 | 4 | 15 | 100 | |

^{*} Allowances and Other benefits of Key management include performance incentives

STATEMENT OF CORPORATE GOVERNANCE

Given the general sensitivity and confidentiality of remuneration matters, the Company is not disclosing the remuneration of each Director and key management personnel of the Group. However, the Company adopts the disclosure of remuneration in bands of S\$250,000 which would provide a good overview and is informative of the remuneration of each Director and key management personnel.

There were no terminations, retirement or post-employment benefits granted to Directors and key management personnel other than the standard contractual notice period termination payment in lieu of service for FY2021.

Immediate Family Members of Directors or CEO

There are two employees of the Group who are immediate family members of the Company's Executive Directors, Mr. Ang Jun Long, son of Mr. Ang Yu Seng and Ms. Ang Ru Mei, Renne, daughter of Mr. Ang Yew Chye. The basis for determining the compensation of our related employees is the same as the basis of determining the compensation of other unrelated employees.

Details of remuneration paid to the immediate family members of Directors or CEO for the financial year ended 30 June 2021 are set out below:

| Name of Immediate Family Member | Salary | Bonus | Allowances and Other Benefits* | Total |
|----------------------------------|--------|-------|-----------------------------------|-------|
| | % | % | % | % |
| \$\$250,000 to below \$\$500,000 | | | | |
| Mr. Ang Jun Long | 22 | 2 | 76 | 100 |
| \$\$50,000 to below \$\$100,000 | | | | |
| Ms. Ang Ru Mei, Renne | 72 | 6 | 22 | 100 |

^{*} Allowances and Other benefits of Immediate Family Members of Directors or CEO include performance incentives

Save for the above disclosure, the Company does not have any employee who is an immediate family member of a Director or CEO in the financial year ended 30 June 2021.

In view of confidentiality of remuneration matters, the Board is of the opinion that it is in the best interests of the Group not to disclose the exact remuneration of Directors and key management personnel in the Annual Report.

(C) ACCOUNTABILITY AND AUDIT

Risk Management and Internal Control

Principle 9: The Board is responsible for the governance of risk and ensures that Management maintains a sound system of risk management and internal controls, to safeguard the interests of the company and its shareholders.

The Board is responsible for the overall risk management and internal control framework, but acknowledges that no cost-effective risk management and internal controls system will preclude all errors and irregularities. The system is designed to manage rather than eliminate the risk of failure to achieve business objectives, and can provide only reasonable and not absolute assurance against material misstatement or loss. The internal controls in place will address the financial, operational, compliance and information technology risks, and the objectives of these controls are to provide reasonable assurance that there are no material financial misstatements or material loss and assets are safeguarded.

As the Group does not have a risk management committee, the Board and Management assume the responsibility of the risk management function. Management is responsible for designing, implementing and monitoring the risk management and internal control systems. Management reviews regularly the Group's business and operational activities to identify areas of significant risks as well as appropriate measures to control and mitigate these risks. Management reviews significant policies and procedures and highlights significant matters to the Board and the AC.

STATEMENT OF **CORPORATE GOVERNANCE**

Relying on the reports from the internal auditors ("IA") and EA, the AC carried out assessments of the adequacy and effectiveness of key internal controls during the financial year. Any material non-compliance or weaknesses in internal controls or recommendations from the IA and EA to further improve the internal controls were reported to the AC. The AC will also follow up on the actions taken by the Management and on the recommendations made by both the IA and EA.

As the Group continues to grow and with the business environment evolving, the Board will continue to review and take appropriate steps to strengthen the Group's overall system of risk management and internal controls. The Board and the AC also noted that all internal controls contain inherent limitations and no systems of internal controls could provide absolute assurance against the occurrence of material errors, poor judgment in decision making, human errors, losses, fraud or other irregularities.

The CEO and the Group Finance Manager have assured the Board that:

- (1) The financial records have been properly maintained and the financial statements for the financial year ended 30 June 2021 give a true and fair view of the Company's operations and finances; and
- (2) The Group's risk management and internal control systems are operating adequately and effectively in all material aspects given its current business environment.

Based on the reports and work performed by both the IA and EA, the assurance from Management and the on-going review as well as the continuing efforts in enhancing controls and processes which are currently in place, the Board, with the concurrence of the AC, is of the opinion that there are adequate and effective internal controls and risk management systems in place for the Group to address financial, operational, compliance and information technology risks of the Group as at 30 June 2021.

Audit Committee

Principle 10: The Board has an Audit Committee ("AC") which discharges its duties objectively.

The AC comprises entirely of Independent Non-Executive Directors which are as follows:-

Audit Committee

Mr. Siau Kai Bing (Chairman)

Mr. Wong Loke Tan Ms. Tan Min-Li

The AC is established to assist the Board with discharging its responsibility of safeguarding the Company's assets, maintaining adequate accounting records and developing and maintaining effective systems of internal control. The Board is of the opinion that the members of the AC possess the necessary accounting or related financial management qualifications, expertise and experience in discharging their duties. The details of the Board member's qualifications and experience are presented in this Annual Report under the heading "Board of Directors".

The AC has written terms of reference, setting out their duties and responsibilities, which include the following:

- (1) monitor the integrity of the financial information provided by the Company;
- (2) assess and challenge, where necessary, the correctness, completeness, and consistency of financial information (including interim reports) before submittal to the Board for approval or made public;
- (3) review any formal announcements relating to the Company's financial performance;
- (4) discuss problems and concerns, if any, arising from the interim and final audits, in consultation with the EA and the IA where necessary;

STATEMENT OF **CORPORATE GOVERNANCE**

- (5) assess the adequacy and effectiveness of the internal controls and risk management (including financial, operational, compliance, information technology controls) systems established by Management to identify, assess, manage, and disclose financial and non-financial risks (including those relating to compliances with existing legislation and regulation) at least once a year in compliance with Guideline 10.1 of the Code;
- (6) review and ensure that the assurance has been received from the CEO (or equivalent) and the Group Finance Manager in relation to the interim/final unaudited financial statement and system of the risk management and internal control;
- (7) review the IA's reports on the effectiveness of the systems for internal controls, financial reporting and risk management;
- (8) monitor and assess the role and effectiveness of the internal audit function in the overall context of the Company's risk management system;
- (9) in connection with the terms of engagement to the EA, to make recommendations to the Board on the selection, appointment, reappointment, and resignation of the EA based on a thorough assessment of the EA's functioning, and approve the remuneration and Terms of Engagement of the EA;
- (10) monitor and assess the EA's independence and keep the nature and extent of non-audit services provided by the EA under review to ensure the EA's independence or objectivity is not impaired;
- (11) assess, at the end of the audit cycle, the effectiveness of the audit process;
- (12) review interested person transactions to consider whether they are on normal commercial terms and are not prejudicial to the interests of the company or its minority shareholders; and
- (13) review the Company's procedures for detecting fraud and ensure that arrangements are in place by which staff may, in confidence, raise concerns about possible improprieties in matters of financial reporting, financial control, or any other matters.

Apart from the duties listed above, the AC is given the task of commissioning investigations into matters where there is suspected fraud or irregularity, or failure of internal controls or infringement of any law, rule or regulation which has or is likely to have a material impact on the Company's operating results or financial position, and to review its findings.

The AC had evaluated the performance of the EA based on the key indicators of audit quality set out in the Guidance to Audit Committees on Evaluation of Quality of Work performed by External Auditors.

The AC has full access to and the co-operation of Management and the full discretion to invite any Director or Executive Officer to attend its meetings and has reasonable resources to enable it to discharge its functions properly. The EA had unrestricted access to the AC.

The AC recommends to the Board the proposals to the shareholders on the appointment, re-appointment and removal of the EA and approving the remuneration of the EA. The AC has recommended to the Board the nomination of Nexia TS Public Accounting Corporation for re-appointment as EA at the forthcoming AGM of the Company. The Company confirmed that Rule 712 and Rule 715 of the Listing Manual of the SGX-ST had been complied with.

The AC will meet with the EA and the IA without the presence of the Management as and when necessary to review the adequacy of audit arrangements with emphasis on the scope and quality, objectivity and observation of their audit and their independence.

The AC conducted a review of all non-audit services provided by the EA and is satisfied that the nature and extent of such services does not prejudice the independence and objectivity of the EA. For the financial year ended 30 June 2021, the fees that are charged to the Group by the EA for audit services were approximately S\$140,000 There were no non-audit fees paid to the EA.

Anti-Bribery Compliance Policy

The Group has implemented an anti-bribery compliance policy to demonstrate its commitment and has provided standards of conduct for employees and third-party representatives to conduct its businesses in a professional, fair, ethical manner and in compliance with anti-bribery and corruption laws in the various jurisdictions in which the Group has its business presence.

As of to-date, there were no reports received through the anti-bribery channels.

STATEMENT OF **CORPORATE GOVERNANCE**

Fraud Risk Management Policy

The Group has implemented a fraud risk management policy to prevent, detect and respond to incidents of fraud. Any acts of fraud committed by employees or parties may face consequences such as disciplinary warnings, termination of employment or other contractual relationship, and be reported to the appropriate law enforcement or regulatory body.

Fraud risk assessment, fraud communication and training, background and due diligence checks are preventive measures taken by the Group to detect fraud.

This policy is reviewed at least annually and revised, where applicable, to meet the changing needs of the Group.

As of to-date, there were no incidents of fraud detected.

Whistle-Blowing Policy

The Group also has implemented a whistle blowing policy whereby accessible channels are provided for employees to raise concerns about possible improprieties in matters of financial reporting or other matters which they become aware and to ensure that:

- (1) independent investigations are carried out in an appropriate and timely manner;
- (2) appropriate action is taken to correct the weakness in internal controls and policies which allowed the perpetration of fraud and/or misconduct and to prevent a recurrence; and
- (3) administrative, disciplinary, civil and/or criminal actions that are initiated following the completion of investigations are appropriate, balance and fair, while providing reassurance that employees will be protected from reprisals or victimisation for whistle blowing in good faith and without malice.

As of to-date, there were no reports received through the whistle blowing mechanism.

The AC is kept updated annually or from time to time on any changes to the accounting and financial reporting standards by the EA. No former partner or director of the Company's existing auditing firm has acted as a member of the AC.

Internal Audit Function

The Company has outsourced its internal audit functions and has appointed a professional firm, Ardent Business Advisory Pte. Ltd. as the IA. The IA reviews the effectiveness of internal controls as directed by the AC. Procedures are in place for the IA to report independently on their findings and recommendations to the AC for review. Management will update the AC on the status of the remedial action plans. The IA has unfettered access to all the Company's documents, records, properties and personnel, including access to the AC.

The AC approves the hiring, removal, evaluation and compensation of the internal audit function which the IA is outsourced. The AC also annually reviews the adequacy and effectiveness of the IA to ensure that resources are adequate and that the internal audits are performed effectively.

The AC is satisfied that the internal audit function is staffed by suitably qualified and experienced professionals with the relevant experience to perform its function effectively.

STATEMENT OF **CORPORATE GOVERNANCE**

(D) SHAREHOLDER RIGHTS AND RESPONSIBILITIES

Shareholder Rights and Conduct of General Meetings

Principle 11: The company treats all shareholders fairly and equitably in order to enable them to exercise shareholders' rights and have the opportunity to communicate their views on matters affecting the company. The company gives shareholders a balanced and understandable assessment of its performance, position and prospects.

The Company does not practise selective disclosure. In line with the continuous obligations of the Company under the SGX-ST Listing Manual and the Companies Act, Chapter 50, the Board's policy is that all shareholders should equally and on a timely basis be informed of all major developments that impact the Group via SGXNet.

Shareholders are informed of general meetings through the announcements released to the SGXNet and notice contained in the annual report or circulars sent to all shareholders. These notices are also advertised in a national newspaper. Shareholders are also informed on the procedures for the poll voting at the general meetings. All Shareholders are entitled to attend the general meetings and provide the opportunity to participate in the general meetings. If any Shareholders are unable to attend, he/she is allowed to appoint up to two proxies to vote on his/her behalf at the general meeting through proxy forms sent in advance. The Company's current Constitution does not include the nominee or custodial services to appoint more than two proxies.

On 3 January 2016, the legislation was amended, among other things, to allow certain members, defined as "Relevant Intermediary" to attend and participate in general meetings without being constrained by the two-proxy requirement. Relevant intermediary includes corporations holding licenses in providing nominee and custodial services and CPF Board which purchase shares on behalf of the CPF investors.

The shareholders are encouraged to attend the Company's general meetings to ensure a high level of accountability and to stay informed of the Group's strategies and growth plans. Notice of the general meetings are dispatched to shareholders, together with explanatory notes or a circular on items of special businesses (if necessary), at least 14 clear calendar days before the meeting. The Board welcomes questions from shareholders who wish to raise issues, either informally or formally before or during the general meetings.

Each item of special business included in the notice of the general meetings will be accompanied by explanation of the effects of a proposed resolution. Separate resolutions are proposed for each substantially separate issue at general meetings.

All Directors, including the Chairman of the AC, NC and RC are normally present and available to address questions relating to the work of their respective Board Committees at general meetings. Furthermore, the EA is present to assist our Board in addressing any relevant queries by our shareholders.

The Company will make available minutes of general meetings to shareholders upon their request.

The Company acknowledges that voting by poll in all its general meetings is integral in the enhancement of corporate governance. The Company adheres to the requirements of the Listing Manual of the SGX-ST and the Code where all resolutions at the Company's general meetings held on or after 1 August 2015, are put to vote by poll. The detailed results of each resolution are announced via SGXNet after the general meetings. The Company has adopted electronic polls for all resolutions noted at the AGM held in FY2020.

The Company will publish the minutes of general meetings of shareholders on both the SGX website via SGXNet and the Company's website as soon as practicable.

The Group does not have a concrete dividend policy at present. The form, frequency and amount of dividends declared each year will take into consideration the Group's profit growth, cash position, positive cash flow generated from operations, projected capital requirements for business growth and other factors as the Board may deem appropriate. For FY2021, the Board has recommended a final dividend of 4.0 cents per share which is subject to shareholders' approval at the forthcoming AGM of the Company.

STATEMENT OF **CORPORATE GOVERNANCE**

ENGAGEMENT WITH SHAREHOLDERS

Principle 12: The company communicates regularly with its shareholders and facilitates the participation of shareholders during general meetings and other dialogues to allow shareholders to communicate their views on various matters affecting the company.

The Company believes in high standards of transparent corporate disclosure and is committed to disclose to its shareholders, the information in a timely and fair manner via SGXNet. Where there is inadvertent disclosure made to a selected Group, the Company will make the same disclosure publicly to all others as soon as practicable. Communication is made through:-

- Annual Report prepared and issued to all shareholders. The Board ensures that the annual report includes all relevant information
 about the Company and the Group, including future developments, if any, and other disclosures required by the Companies Act,
 Chapter 50 and Singapore Financial Reporting Standards;
- Interim announcements containing a summary of the financial information and affairs of the Group for that period;
- Press releases on major developments of the Group;
- Notices of explanatory memoranda for AGMs and Extraordinary General Meetings ("EGM"). The notice of AGM and EGM are also advertised in a national newspaper; and
- The Company's website at "http://www.unionsteel.com.sg" at which shareholders can access financial information, corporation announcements, press releases, annual reports and profile of the Group.

By supplying shareholders with reliable and timely information, the Company is able to strengthen the relationship with its shareholders based on trust and accessibility.

To enable shareholders to contact the Company easily, the Shareholders may reach the Corporate Marketing & Finance Team of the Company at the registered office of the Company and the contact details are set out in the corporate information of the Annual Report as well as on the Company's website.

MANAGING STAKEHOLDINGS RELATIONSHIPS

Engagement With Stakeholders

Principle 13: The Board adopts an inclusive approach by considering and balancing the needs and interests of material stakeholders, as part of its overall responsibility to ensure that the best interests of the company are served.

The Company acknowledges the importance for establishing effective communication among the stakeholders through regular engagement and various communication platforms to achieve mutually beneficial goals.

The Company has identified five key stakeholders' groups, namely, the shareholders and investors, customers, suppliers, employees and public and communities. The Company's approach to the engagement with key stakeholders and materiality assessment were disclosed in the Company's Sustainability Report for FY2021 where the Company would continue to monitor and improve to ensure that the best interest of the Company.

The Company does not practice selective disclosure. Price sensitive information is first publicly released through SGXNet, either before the Company meets with any investors or analysts. All shareholders of the Company will receive the annual report with notice of AGM by post and published in the newspapers within the mandatory period, which is held within four months after the close of the financial year

To promote regular, effective and fair communication with stakeholders, the Company maintains a corporate website at http://www. unionsteel.com.sg through which stakeholders are able to access up-to date information on the Group. The website provides annual reports, financial information, stock information, profiles of the Group, and contact details of the investor relations of the Group.

STATEMENT OF **CORPORATE GOVERNANCE**

(E) DEALINGS IN COMPANY'S SECURITIES

In compliance with Rule 1207(19) of the SGX-ST Listing Manual, the Company has adopted a Code of Best Practices to provide guidance to its officers on securities transactions by the Company and its officers.

The Company and its officers are not allowed to deal in the Company's shares during the period commencing two weeks before the announcement of the Company's financial results for the first half year of its financial year, and one month before the announcement of the Company's full-year financial results and ending on the date of the announcement of the relevant results.

Directors and executives are also expected to observe insider-trading laws at all times even when dealing with securities within the permitted trading period or when they are in possession of unpublished price-sensitive information and they are not to deal in the Company's securities on short-term considerations.

(F) MATERIAL CONTRACTS

There were no material contracts of the Company and its subsidiaries involving the interests of the CEO, each Director or controlling shareholder, either still subsisting at the end of the financial year or entered into since the end of the previous financial year.

(G) INTERESTED PERSON TRANSACTIONS

The Company has established a procedure for recording and reporting interested person transactions ("IPTs"). All IPTs are subject to review by the AC to ensure that they were conducted on normal commercial terms and are not prejudicial to the interests of the Company and its minority shareholders.

There were no IPTs and any of its interested persons (namely, Directors, CEO or controlling shareholders of the Group or the associates of such Directors, CEO or controlling shareholders) subsisting for the financial year ended 30 June 2021.

STATEMENT OF **CORPORATE GOVERNANCE**

PARTICULARS OF DIRECTORS PURSUANT TO THE CODE OF CORPORATE GOVERNANCE

| Name of Director | Board Appointment Executive/Non- Executive | Board Committees as Chairman or Member | Directorship Date First Appointed | Date of Re- election | Directorships in the other listed companies and other major appointments | Past directorships in other listed companies and other major appointment over the preceding 3 years |
|-----------------------------------|---|--|--------------------------------------|-------------------------|--|---|
| Mr. Ang Yu Seng | Executive Chairman and Chief Executive Officer | Chairman of the Board Member of the Nominating Committee | 12 August 2004 | 29 October 2020 | Nil | Nil |
| Mr. Ang Yew Chye | Executive Director | Board Member | 12 August 2004 | 24 October 2019 | Nil | Nil |
| Mr. Siau Kai Bing | Lead Independent Director | Board Member Chairman of the Audit Committee Member of the Nominating Committee & Remuneration Committee | 28 June 2005 | 24 October 2019 | Nordic Group Limited Econ Healthcare (Asia) Limited | Nil |
| Ms. Tan Min-Li | Independent Director | Board Member Chairman of the Nominating Committee Member of the Audit Committee & Remuneration Committee | 1 April 2015 | 22 October 2018 | Colin Ng & Partners LLP Anchun International Holdings Ltd Ocean Sky International Limited | Nil |
| Mr. Wong Loke Tan | Independent Director | Board Member Chairman of the Remuneration Committee Member of the Audit Committee | 18 November 2016 | 29 October 2020 | Koyo International Limited Adventus Holdings Limited K2 F&B Holdings Limited International Cement Group Ltd. | Nil |
| Mr. Goi Kok Ming (Wei Guoming) | Non-Executive Director | Board Member | 8 August 2019 | 24 October 2019 | GSH Corporation Limited Hanwell Holdings Limited Serial System Ltd | Nil |

STATEMENT OF CORPORATE GOVERNANCE

ADDITIONAL INFORMATION ON DIRECTORS NOMINATED FOR RE-ELECTION — Pursuant to Rule 720(6) of the Listing Manual of the SGX-ST, the information as set out in Appendix 7.4.1 of the Listing Manual of the SGX-ST relating to Mr Siau Kai Bing and Ms. Tan Min-Li, being the Directors who are retiring in accordance with the Company's Constitution at the forthcoming AGM, is set out below:

| | Name of Director | | | | |
|--|---|--|--|--|--|
| Details | Siau Kai Bing | Tan Min-Li | | | |
| Date of Appointment | 28 June 2005 | 1 April 2015 | | | |
| Date of last re-appointment (if applicable) | 24 October 2019 | 22 October 2018 | | | |
| Age | 67 | 53 | | | |
| Country of principal residence | Singapore | Singapore | | | |
| The Board's comments on this appointment (including rationale, selection criteria, and the search and nomination process) | The Board of the Company has accepted the NC's recommendation, who has reviewed and considered Mr. Siau Kai Bing is able to exercise judgement as the Independent Director on the corporate affairs of the Group and independent of the Management. | The Board of the Company has accepted the NC's recommendation, who has reviewed and considered Ms. Tan Min-Li is able to exercise judgement as the Independent Director on the corporate affairs of the Group and independent of the Management. | | | |
| | The Board considers Mr. Siau Kai Bing to be independent for the purpose of Rule 704(8) of the Listing Manual of the SGX-ST | The Board considers Ms. Tan Min-Li to be independent for the purpose of Rule 704(8) of the Listing Manual of the SGX-ST | | | |
| Whether appointment is executive, and if so, the area of responsibility | Non-Executive. | Non-Executive. | | | |
| Job Title (e.g. Lead ID, AC Chairman, AC Member etc.) | Lead Independent Director, Chairman of the Audit Committee and member of the Nominating Committee and Remuneration Committee | Independent Director, Chairman of the Nominating Committee and member of the Audit Committee and Remuneration Committee | | | |
| Professional qualifications | Accountancy Degree from the National University of Singapore Fellow Chartered Accountant with the Institute of Singapore Chartered Accountants | Master of Law (Merit in International Business Law), University College London, University of London. Bachelor of Law Degree (Honours) from the National University of Singapore. | | | |
| Working experience and occupation(s) during the past 10 years | 2006 to Present – Chief Financial Officer of DP Architects Pte Ltd | June 2003 to present: CNPLaw LLP, Partner | | | |
| Shareholding interest in the listed issuer and its subsidiaries | 12,000 Ordinary Shares | Nil | | | |
| Any relationship (including immediate family relationships) with any existing director, existing executive officer, the issuer and/or substantial shareholder of the listed issuer or of any of its principal subsidiaries | Nil | Nil | | | |

STATEMENT OF **CORPORATE GOVERNANCE**

| | Name of Director | | | |
|---|---|--|--|--|
| Details | Siau Kai Bing | Tan Min-Li | | |
| Conflict of interest (including any competing business) | Nil | Nil | | |
| Undertaking (in the format set out in Appendix 7.7) under Rule 720(1) has been submitted to the listed issuer | Yes | Yes | | |
| Other Principal Commitments Including | Past (for the last 5 years) | Past (for the last 5 years)** | | |
| Directorships | QAF Limited | CNP Services Pte. Ltd. | | |
| | | Linkasia Consult Pte. Ltd. | | |
| | Present | Westgrove International Pte. Ltd.* | | |
| | Nordic Group LimitedEcon Healthcare (Asia) Limited | Xeitgeist Entertainment Group Pte. Limited | | |
| | | * The Company has been struck off. | | |
| | | ** Excludes companies which Ms. Tan Min-Li was appointed as a director for purposes of incorporation only and in the course of her professional practice, and companies where she acted as nominee director | | |
| | | Present | | |
| | | CNPLaw LLP | | |
| | | Ocean Sky International Limited | | |
| | | Anchun International Holdings Ltd. | | |
| | | Belle Curve Holdings Pte. Ltd. | | |
| | | Plan B Projects Pte. Ltd. | | |
| | | Whitelight Ventures Inc | | |
| | | | | |

STATEMENT OF **CORPORATE GOVERNANCE**

| | Name of Director | | | |
|--|------------------|------------|--|--|
| Details | Siau Kai Bing | Tan Min-Li | | |
| The general statutory disclosures of the Directors are as follows: | | | | |
| a. Whether at any time during the last 10 years, an application or a petition under any bankruptcy law of any jurisdiction was filed against him or against a partnership of which he was a partner at the time when he was a partner or at any time within 2 years from the date he ceased to be a partner? | No | No | | |
| b. Whether at any time during the last 10 years, an application or a petition under any law of any jurisdiction was filed against an entity (not being a partnership) of which he was a director or an equivalent person or a key executive, at the time when he was a director or an equivalent person or a key executive of that entity or at any time within 2 years from the date he ceased to be a director or an equivalent person or a key executive of that entity, for the winding up or dissolution of that entity or, where that entity is the trustee of a business trust, that business trust, on the ground of insolvency? | No | No | | |
| c. Whether there is any unsatisfied judgment against him? | No | No | | |
| I. Whether he has ever been convicted of any offence, in Singapore or elsewhere, involving fraud or dishonesty which is punishable with imprisonment, or has been the subject of any criminal proceedings (including any pending criminal proceedings of which he is aware) for such purpose? | No | No | | |
| e. Whether he has ever been convicted of any offence, in Singapore or elsewhere, involving a breach of any law or regulatory requirement that relates to the securities or futures industry in Singapore or elsewhere, or has been the subject of any criminal proceedings (including any pending criminal proceedings of which he is aware) for such breach? | No | No | | |
| Whether at any time during the last 10 years, judgment has been entered against him in any civil proceedings in Singapore or elsewhere involving a breach of any law or regulatory requirement that relates to the securities or futures industry in Singapore or elsewhere, or a finding of fraud, misrepresentation or dishonesty on his part, or he has been the subject of any civil proceedings (including any pending civil proceedings of which he is aware) involving an allegation of fraud, misrepresentation or dishonesty on his part? | No | No | | |
| g. Whether he has ever been convicted in Singapore or elsewhere of any offence in connection with the formation or management of any entity or business trust? | No | No | | |
| n. Whether he has ever been disqualified from acting as a director or an equivalent person of any entity (including the trustee of a business trust), or from taking part directly or indirectly in the management of any entity or business trust? | No | No | | |

STATEMENT OF **CORPORATE GOVERNANCE**

| | | Name of Director | | | |
|----|--|---|--|--|--|
| De | tails | Siau Kai Bing | Tan Min-Li | | |
| i. | Whether he has ever been the subject of any order, judgment or ruling of any court, tribunal or governmental body, permanently or temporarily enjoining him from engaging in any type of business practice or activity? | No | No | | |
| j. | Whether he has ever, to his knowledge, been concerned with the management or conduct, in Singapore or elsewhere, of the affairs of:— | | | | |
| | any corporation which has been investigated for a breach of any law or regulatory requirement governing corporations in Singapore or elsewhere; or | No | No | | |
| | ii. any entity (not being a corporation) which has been investigated for a breach of any law or regulatory requirement governing such entities in Singapore or elsewhere; or | No | No | | |
| | iii. any business trust which has been investigated for a breach of any law or regulatory requirement governing business trusts in Singapore or elsewhere; or | No | No | | |
| | iv. any entity or business trust which has been investigated for a breach of any law or regulatory requirement that relates to the securities or futures industry in Singapore or elsewhere, in connection with any matter occurring or arising during that period when he was so concerned with the entity or business trust? | No | No | | |
| | Whether he has been the subject of any current or past investigation or disciplinary proceedings, or has been reprimanded or issued any warning, by the Monetary Authority of Singapore or any other regulatory authority, exchange, professional body or government agency, whether in Singapore or elsewhere? | No | No | | |
| ın | y prior experience as a director of an issuer listed on the Exchange? | Yes | Yes | | |
| 5 | ves, please provide details of prior experience. | Independent Director of Union Steel Holdings Limited | Independent Director of Union Stee Holdings Limited | | |
| | | Independent Director of Nordic Group Limited | Independent Director of Anchun International Holdings Ltd | | |
| | | Independent Director of Econ Healthcare (Asia) Limited | Independent Director of Ocean Sky International Limited | | |

DIRECTORS' STATEMENT

The directors present their statement to the members together with the audited consolidated financial statements of the Group for the financial year ended 30 June 2021 and the statement of financial position for the Company as at 30 June 2021 and statement of changes in equity of the Company for the financial year then ended.

In the opinion of the directors:

- (a) the consolidated financial statements of the Group and the statement of financial position and the statement of changes in equity of the Company as set out on pages 56 to 103 are drawn up so as to give a true and fair view of the financial position of the Group and of the Company as at 30 June 2021, and the financial performance, changes in equity and cash flows of the Group and changes in equity of the Company for the financial year covered by these financial statements; and
- (b) at the date of this statement, there are reasonable grounds to believe that the Company will be able to pay its debts as and when they fall due.

Directors

The directors of the Company in office at the date of this statement are:

Ang Yu Seng Ang Yew Chye Siau Kai Bing Tan Min-Li Wong Loke Tan Goi Kok Ming (Wei Guoming)

Arrangements to enable directors to acquire benefits by means of acquisition of shares and debentures

Neither at the end of the financial year nor at any time during the financial year did there subsist any arrangement whose object is to enable the directors of the Company to acquire benefits by means of the acquisition of shares or debentures in the Company or any other body corporate.

Directors' interests in shares or debentures

The directors of the Company holding office at the end of the financial year had no interests in the share capital and debentures of the Company and related corporations as recorded in the register of directors' shareholdings kept by the Company under Section 164 of the Singapore Companies Act except as follows:

| | Shareholdings registered in the name of directors | | |
|---|---|------------|--|
| Name of directors and company in which interests are held | At beginning of financial year | | |
| The Company (No. of ordinary shares) | | | |
| Ang Yu Seng | 13,724,840 | 13,724,840 | |
| Ang Yew Chye | 3,427,843 | 3,701,043 | |
| Siau Kai Bing | 12,000 | 12,000 | |

By virtue of Section 7 of the Singapore Companies Act, Mr Ang Yu Seng is deemed to have an interest in all subsidiary corporations of the Company.

There was no change in the above-mentioned directors' interests between the end of the financial year and 21 July 2021.

DIRECTORS' STATEMENT

Share options

- (a) Options to take up unissued shares
 - During the financial year, no options to take up unissued shares of the Company or any corporation in the Group were granted.
- (b) Options exercised
 - During the financial year, there were no shares of the Company or any corporation in the Group issued by virtue of the exercise of an option to take up unissued shares.
- (c) Unissued shares under option
 - At the end of the financial year, there were no unissued shares of the Company or any corporation in the Group under options.

Audit Committee

The Audit Committee of the Company, consisting all independent non-executive directors, is chaired by Mr Siau Kai Bing, and includes Ms Tan Min-Li and Mr Wong Loke Tan. The Audit Committee has met 2 times since the last Annual General Meeting ("AGM") and has reviewed the following, where relevant, with the executive directors, the independent auditor and internal auditors of the Company:

- (a) The audit plans and results of the internal auditors' examination and evaluation of the Group's systems of internal accounting controls;
- (b) The Group's financial and operating results and accounting policies;
- (c) The statement of financial position and the statement of changes in equity of the Company and the consolidated financial statements of the Group before their submission to the directors of the Company and the independent auditor's report on those financial statements;
- (d) The half-yearly and annual announcements as well as the related press releases on the results and financial position of the Company and the Group;
- (e) The co-operation and assistance given by management to the Company's independent auditor and internal auditors; and
- (f) The re-appointment of the independent auditor of the Company.

The Audit Committee has full access to and co-operation of management and has been given the resources required for it to discharge its function properly. It also has full discretion to invite any director and executive officer to attend its meetings. The independent auditor and internal auditors have unrestricted access to the Audit Committee.

The Audit Committee has recommended to the directors that the independent auditor, Nexia TS Public Accounting Corporation, be nominated for re-appointment at the forthcoming annual general meeting of the Company.

DIRECTORS' STATEMENT

| Independent auditor |
|--|
| The independent auditor, Nexia TS Public Accounting Corporation, has expressed its willingness to accept re-appointment. |
| |
| On behalf of the directors |
| |
| |
| |
| Ang Yu Seng Director |
| |
| |
| Ang Yew Chye |

Singapore 23 September 2021

Director

INDEPENDENT AUDITOR'S REPORT

To the Members of Union Steel Holdings Limited

Report on the Audit of the Financial Statements

Opinion

We have audited the accompanying financial statements of Union Steel Holdings Limited (the "Company") and its subsidiary corporations (the "Group") which comprise the consolidated statement of financial position of the Group and the statement of financial position of the Company as at 30 June 2021, and the consolidated statement of comprehensive income, consolidated statement of changes in equity and consolidated statement of cash flows of the Group and the statement of changes in equity of the Company for the financial year then ended, and notes to the financial statements, including a summary of significant accounting policies, as set out on pages 56 to 103.

In our opinion, the accompanying consolidated financial statements of the Group and the statement of financial position and statement of changes in equity of the Company are properly drawn up in accordance with the provisions of the Companies Act, Chapter 50 (the "Act") and Singapore Financial Reporting Standards (International) ("SFRS(I)s") so as to give a true and fair view of the consolidated financial position of the Group and the financial position of the Company as at 30 June 2021, and of the consolidated financial performance, consolidated changes in equity and consolidated cash flows of the Group and of the changes in equity of the Company for the financial year ended on that date.

Basis for Opinion

We conducted our audit in accordance with Singapore Standards on Auditing ("SSAs"). Our responsibilities under those standards are further described in the *Auditor's Responsibilities for the Audit of the Financial Statements* section of our report. We are independent of the Group in accordance with the Accounting and Corporate Regulatory Authority *Code of Professional Conduct and Ethics for Public Accountants and Accounting Entities* ("ACRA Code") together with the ethical requirements that are relevant to our audit of the financial statements in Singapore, and we have fulfilled our other ethical responsibilities in accordance with these requirements and the ACRA Code. We believe that the audit evidence we have obtained is sufficient and appropriate to provide a basis for our opinion.

Other Matter

The financial statements of the Group for the financial year ended 30 June 2020 were audited by another independent auditor who expressed an unmodified opinion on those financial statements on 7 October 2020.

Key Audit Matters

Key audit matters are those matters that, in our professional judgement, were of most significance in our audit of the financial statements of the current year. These matters were addressed in the context of our audit of the financial statements as a whole, and in forming our opinion thereon, and we do not provide a separate opinion on these matters.

Revenue Recognition

See accounting policies on Note 2.14 and Note 2.6(b) Refer to Note 20 to the financial statements.

Area of focus

The Group derives revenue primarily from sale of goods and provision of scaffolding and engineering services.

Sale of goods are recognised when the Group satisfied its performance obligation by transferring the control of the promised goods to the customers, which is when the goods are delivered to the destination specified by the customers, typically refers to the incoterms specified in the contracts with the customers.

Revenue from scaffolding services are recognised over time, at the contractual rates, as the services are rendered and direct expenses are incurred.

INDEPENDENT AUDITOR'S REPORT

To the Members of Union Steel Holdings Limited

Key Audit Matters (continued)

Revenue from engineering services are recognised at a point in time when the services have been performed and rendered.

The Group also recognises rental income from operating leases which are recognised on a straight-line basis over the term of the relevant lease unless another systematic basis is more representative of the time pattern in which use benefit derived from the leased asset is diminished.

We focused on this area as a key audit matter as there is a presumed fraud risk with regards to revenue recognition and revenue is one of the key performance indicators of the Group. The potential existence of management to override controls and large volume of transactions also increase the inherent risk of material misstatement in the amount of revenue reported.

How our audit addressed the area of focus

In obtaining sufficient audit evidence, the following procedures have been performed:

- Performed an understanding and evaluate the effectiveness of management's process and controls over the relevant assertions
 of revenue recognition;
- Evaluated management's assessment of the application of relevant accounting treatment for revenue recognition, particularly SFRS(I) 15 Revenue from Contracts with Customer and considered the appropriateness of the Group's revenue recognition accounting policies;
- Assessed the risks of material misstatement arising from ordinarily presumed fraud risk on revenue recognition in accordance with SSA 240 The Auditor's Responsibilities Relating to Fraud in an Audit of Financial Statements;
- Performed substantive audit procedures through verification of samples of sales invoices, delivery orders and/or service performance forms, representing satisfaction of the identified performance obligation;
- Performed analytical review by comparing the current financial year performance to prior financial year;
- Performed sales cut-off procedures at financial year end to ensure that revenue are recognised in the correct financial period;
- Reviewed credit notes, focusing on those raised after financial year end; and
- Reviewed the journal entries posted to revenue for any indication of fraud.

Valuation of inventories

See accounting policies on Note 2.7 Refer to Note 3.2(a) and Note 8 to the financial statements.

Area of focus

As at 30 June 2021 the carrying amount of inventories of the Group amounting to \$21,657,000 (2020: \$24,507,000) representing 20% (2020: 23%) of the Group's total assets and 39% (2020: 50%) of the Group's total current assets.

The inventories consist mainly of winches, hydraulic power units ("HPU"), cranes, metals and spare parts.

Cost is calculated using the weighted average method or specific identification method. Allowance for write-down of inventories is required when the net realisable values of specific inventory items fall below their costs. Net realisable value ("NRV") is defined as the estimated selling price in the ordinary course of business less estimated costs necessary to make the sale.

We focused on this area as inventories represent a substantial portion of the Group's current assets. Accordingly, estimates relating to net realisable values and allowances for write-down of inventories may have significant impact on the Group's working capital and liquidity position. The estimation of NRV of inventories is based on current market conditions and historical experience which involves management's judgement in assessing the market positioning of the Group's products and are dependent on factors such as customer specification requirements, demands and price competition in response to the industry life cycles.

INDEPENDENT AUDITOR'S REPORT

To the Members of Union Steel Holdings Limited

Key Audit Matters (continued)

How our audit addressed the area of focus

In obtaining sufficient audit evidence, the following procedures have been performed:

- Reviewed obsolete or slow-moving inventories identified by management through the physical inventories count observation and enquiries of relevant personnel;
- Reviewed the Group's costing approach and the appropriateness of the costing methods used for the inventories (winches, HPU, cranes, metals and spare parts);
- Reviewed the appropriateness of the Group's policy for identifying obsolete or slow-moving inventories, the assumptions/basis used and assessed the adequacy of the allowance for write-down of inventories made by management; and
- On a sample basis, we verified management's assessment of inventories valuation at the lower cost and net realisable value by comparing the carrying amount of the inventories to market selling prices and/or recent sales transactions.

Other Information

Management is responsible for the other information. The other information comprises the information included in the annual report, but does not include the financial statements and our auditor's report thereon.

Our opinion on the financial statements does not cover the other information and we do not express any form of assurance conclusion thereon.

In connection with our audit of the financial statements, our responsibility is to read the other information and, in doing so, consider whether the other information is materially inconsistent with the financial statements or our knowledge obtained in the audit or otherwise appears to be materially misstated. If, based on the work we have performed, we conclude that there is a material misstatement of this other information, we are required to report that fact. We have nothing to report in this regard.

Responsibilities of Management and Directors for the Financial Statements

Management is responsible for the preparation of financial statements that give a true and fair view in accordance with the provisions of the Act and SFRS(I)s, and for devising and maintaining a system of internal accounting controls sufficient to provide a reasonable assurance that assets are safeguarded against loss from unauthorised use or disposition; and transactions are properly authorised and that they are recorded as necessary to permit the preparation of true and fair financial statements and to maintain accountability of assets.

In preparing the financial statements, management is responsible for assessing the Group's ability to continue as a going concern, disclosing, as applicable, matters related to going concern and using the going concern basis of accounting unless management either intends to liquidate the Group or to cease operations, or has no realistic alternative but to do so.

The directors' responsibilities include overseeing the Group's financial reporting process.

Auditor's Responsibilities for the Audit of the Financial Statements

Our objectives are to obtain reasonable assurance about whether the financial statements as a whole are free from material misstatement, whether due to fraud or error, and to issue an auditor's report that includes our opinion. Reasonable assurance is a high level of assurance, but is not a guarantee that an audit conducted in accordance with SSAs will always detect a material misstatement when it exists. Misstatements can arise from fraud or error and are considered material if, individually or in the aggregate, they could reasonably be expected to influence the economic decisions of users taken on the basis of these financial statements.

INDEPENDENT AUDITOR'S REPORT

To the Members of Union Steel Holdings Limited

Auditor's Responsibilities for the Audit of the Financial Statements (continued)

As part of an audit in accordance with SSAs, we exercise professional judgement and maintain professional scepticism throughout the audit. We also:

- Identify and assess the risks of material misstatement of the financial statements, whether due to fraud or error, design and perform audit procedures responsive to those risks, and obtain audit evidence that is sufficient and appropriate to provide a basis for our opinion. The risk of not detecting a material misstatement resulting from fraud is higher than for one resulting from error, as fraud may involve collusion, forgery, intentional omissions, misrepresentations, or the override of internal control.
- Obtain an understanding of internal control relevant to the audit in order to design audit procedures that are appropriate in the circumstances, but not for the purpose of expressing an opinion on the effectiveness of the Group's internal control.
- Evaluate the appropriateness of accounting policies used and the reasonableness of accounting estimates and related disclosures made by management.
- Conclude on the appropriateness of management's use of the going concern basis of accounting and, based on the audit evidence obtained, whether a material uncertainty exists related to events or conditions that may cast significant doubt on the Group's ability to continue as a going concern. If we conclude that a material uncertainty exists, we are required to draw attention in our auditor's report to the related disclosures in the financial statements or, if such disclosures are inadequate, to modify our opinion. Our conclusions are based on the audit evidence obtained up to the date of our auditor's report. However, future events or conditions may cause the Group to cease to continue as a going concern.
- Evaluate the overall presentation, structure and content of the financial statements, including the disclosures, and whether the financial statements represent the underlying transactions and events in a manner that achieves fair presentation.
- Obtain sufficient appropriate audit evidence regarding the financial information of the entities or business activities within the Group to express an opinion on the consolidated financial statements. We are responsible for the direction, supervision and performance of the Group audit. We remain solely responsible for our audit opinion.

We communicate with the directors regarding, among other matters, the planned scope and timing of the audit and significant audit findings, including any significant deficiencies in internal control that we identify during our audit.

We also provide the directors with a statement that we have complied with relevant ethical requirements regarding independence, and to communicate with them all relationships and other matters that may reasonably be thought to bear on our independence, and where applicable, related safeguards.

From the matters communicated with the directors, we determine those matters that were of most significance in the audit of the financial statements of the current year and are therefore the key audit matters. We describe these matters in our auditor's report unless law or regulation precludes public disclosure about the matter or when, in extremely rare circumstances, we determine that a matter should not be communicated in our report because the adverse consequences of doing so would reasonably be expected to outweigh the public interest benefits of such communication.

Report on Other Legal and Regulatory Requirements

In our opinion, the accounting and other records required by the Act to be kept by the Company and by those subsidiary corporations incorporated in Singapore of which we are the auditors have been properly kept in accordance with the provisions of the Act.

The engagement director on the audit resulting in this independent auditor's report is Ms. Meriana Ang Mei Ling.

Nexia TS Public Accounting Corporation Public Accountants and Chartered Accountants

STATEMENTS OF FINANCIAL POSITION

As at 30 June 2021

56

| | | Group | | |
|---|------|--------------|--------------|--|
| | Note | 30 June 2021 | 30 June 2020 | 1 July 2019 |
| | | \$'000 | \$'000 | \$'000 |
| <u>SSETS</u> | | | Restated | Restated |
| urrent assets | | | | |
| ash and cash equivalents | 6 | 17,338 | 13,302 | 15,489 |
| rade and other receivables | 7 | 16,252 | 11,417 | 14,791 |
| nventories | 8 | 21,657 | 24,507 | 21,911 |
| | | 55,247 | 49,226 | 52,191 |
| on-current assets | | | | |
| roperty, plant and equipment | 9 | 32,866 | 33,865 | 35,511 |
| ight-of-use assets | 10 | 9,727 | 11,346 | 12,364 |
| vestment property | 11 | 5,867 | 6,685 | 9,924 |
| oodwill | 12 | 5,053 | 5,053 | 7,583 |
| ther intangible assets | | 209 | 213 | 217 |
| eferred tax assets | 17 | 65 | 65 | 65 |
| | | 53,787 | 57,227 | 65,664 |
| otal assets | | 109,034 | 106,453 | 117,855 |
| ABILITIES AND EQUITY | | | | |
| urrent liabilities | | | | |
| ank loans and bills payable | 14 | 14,115 | 28,662 | 27,936 |
| rade and other payables | 15 | 12,203 | 7,752 | 8,498 |
| ease liabilities | 16 | 2,089 | 2,428 | 2,132 |
| ncome tax payable | | 1,647 | 277 | 284 |
| | | 30,054 | 39,119 | 38,850 |
| on-current liabilities | | | | |
| ank loans | 14 | 4,823 | - | 2,545 |
| ease liabilities | 16 | 9,365 | 10,629 | 11,897 |
| eferred tax liabilities | 17 | 3,390 | 3,032 | 15,489 14,791 21,911 52,191 35,511 12,364 9,924 7,583 217 65 65,664 117,855 27,936 8,498 2,132 284 38,850 |
| | | 17,578 | 13,661 | 17,531 |
| apital and reserves | | | | |
| hare capital | 18 | 36,603 | 36,603 | 36,603 |
| etained earnings | | 20,016 | 12,403 | 20,046 |
| apital reserve | 19 | 5,237 | 5,237 | 5,237 |
| oreign currency translation reserve | | (338) | (343) | (336) |
| quity attributable to owners of the Company | | 61,518 | 53,900 | 61,550 |
| on-controlling interests | | (116) | (227) | (76) |
| otal equity | | 61,402 | 53,673 | 61,474 |
| otal liabilities and equity | | 109,034 | 106,453 | 117,855 |

STATEMENTS OF FINANCIAL POSITION

As at 30 June 2021

| | | Company | |
|---------------------------------------|------|---------|----------|
| | Note | 2021 | 2020 |
| | | \$'000 | \$'000 |
| ASSETS | | | |
| Current assets | | | |
| Cash and cash equivalents | 6 | 1,433 | 1,047 |
| Frade and other receivables | 7 | 6,721 | 6,814 |
| | | 8,154 | 7,861 |
| Non-current assets | | | |
| Property, plant and equipment | 9 | 55 | 80 |
| nvestments in subsidiary corporations | 13 | 40,802 | 42,102 |
| Other intangible assets | | 201 | 201 |
| | | 41,058 | 42,383 |
| Total assets | | 49,212 | 50,244 |
| LIABILITIES AND EQUITY | | | |
| Current liabilities | | | |
| Bank loans and bills payable | 14 | 161 | 2,074 |
| Frade and other payables | 15 | 21,619 | 24,241 |
| | | 21,780 | 26,315 |
| Non-current liabilities | | | |
| Deferred tax liabilities | 17 | 39 | 39 |
| | | 39 | 39 |
| Capital and reserves | | | |
| Share capital | 18 | 36,603 | 36,603 |
| Accumulated losses | | (9,210) | (12,713) |
| Total equity | | 27,393 | 23,890 |
| Fotal liabilities and equity | | 49,212 | 50,244 |

CONSOLIDATED STATEMENT OF COMPREHENSIVE INCOME

For the financial year ended 30 June 2021

58

| | Note | 2021 | 2020 |
|---|------|----------|------------|
| | | \$'000 | \$'000 |
| Revenue | 20 | 77,325 | 59,742 |
| Cost of sales | | (58,981) | (48,750) |
| Gross profit | | 18,344 | 10,992 |
| Other income | | | |
| Interest | | 24 | 78 |
| Others | 21 | 5,329 | 3,843 |
| Distribution costs | | (183) | (218) |
| Administrative expenses | | (9,668) | (9,226) |
| Other operating expenses | | | |
| Reversal of/(loss allowance) on financial assets at amortised cost | 7 | 188 | (986) |
| Others | 22 | (3,502) | (10,737) |
| Finance costs | 23 | (1,076) | (1,604) |
| Profit/(loss) before income tax | | 9,456 | (7,858) |
| ncome tax | 24 | (1,732) | 64 |
| Net profit/(loss) for the financial year | 25 | 7,724 | (7,794) |
| Other comprehensive income/(loss) | | | |
| tem that may be reclassified subsequently to profit or loss: | | | |
| Exchange differences on translation of foreign operations | | 5 | (7) |
| Total comprehensive income/(loss) for the financial year | | 7,729 | (7,801) |
| Net profit/(loss) for the financial year attributable to: | | | |
| Owners of the Company | | 7,613 | (7,643) |
| Non-controlling interests | | 111 | (151) |
| | | 7,724 | (7,794) |
| Total comprehensive income/(loss) for the financial year attributable to: | | | |
| Owners of the Company | | 7,618 | (7,650) |
| Non-controlling interests | | 111 | (151) |
| | | 7,729 | (7,801) |
| Earnings/(loss) per share | | | |
| Basic and diluted | 26 | 19 cents | (19 cents) |

STATEMENTS OF CHANGES IN EQUITY

For the financial year ended 30 June 2021

| | Share capital | Retained earnings | Capital reserve | Foreign currency translation reserve | Equity attributable to owners of the Company | Non- controlling interests | Total equity |
|---|------------------|----------------------|--------------------|---|---|----------------------------------|--------------|
| | \$'000 | \$'000 | \$'000 | \$'000 | \$'000 | \$'000 | \$'000 |
| <u>Group</u> | | | | | | | |
| 2021 | | | | | | | |
| Balance as at 1 July 2020 | 36,603 | 12,403 | 5,237 | (343) | 53,900 | (227) | 53,673 |
| Net profit for the financial year | - | 7,613 | - | - | 7,613 | 111 | 7,724 |
| Other comprehensive income for the financial year | - | - | - | 5 | 5 | - | 5 |
| Balance as at 30 June 2021 | 36,603 | 20,016 | 5,237 | (338) | 61,518 | (116) | 61,402 |
| 2020 | | | | | | | |
| Balance as at 1 July 2019 | 36,603 | 20,046 | 5,237 | (336) | 61,550 | (76) | 61,474 |
| Net loss for the financial year | - | (7,643) | - | - | (7,643) | (151) | (7,794) |
| Other comprehensive loss for the financial year | - | - | - | (7) | (7) | - | (7) |
| Balance as at 30 June 2020 | 36,603 | 12,403 | 5,237 | (343) | 53,900 | (227) | 53,673 |

| | Share capital | Accumulated losses | Total equity |
|--|---------------|--------------------|--------------|
| | \$'000 | \$'000 | \$'000 |
| Company | | | |
| Balance as at 1 July 2020 | 36,603 | (12,713) | 23,890 |
| Net profit, representing total comprehensive income for the financial year | - | 3,503 | 3,503 |
| Balance as at 30 June 2021 | 36,603 | (9,210) | 27,393 |
| Balance as at 1 July 2019 | 36,603 | (6,079) | 30,524 |
| Net loss, representing total comprehensive loss for the financial year | - | (6,634) | (6,634) |
| Balance as at 30 June 2020 | 36,603 | (12,713) | 23,890 |

CONSOLIDATED STATEMENT OF CASH FLOWS

For the financial year ended 30 June 2021

60

| | Note | 2021 | 2020 |
|--|------|----------|--------------------|
| | | \$'000 | \$'000 Restated |
| perating activities | | | |
| rofit/(loss) before income tax | | 9,456 | (7,858) |
| djustments for: | | | |
| Depreciation of property, plant and equipment | 9 | 3,516 | 4,345 |
| Depreciation of right-of-use assets | 10 | 2,047 | 1,976 |
| Property, plant and equipment written off | 22 | - | 399 |
| Gain on disposal of property, plant and equipment | 21 | (170) | (27) |
| Fair value loss on investment property | 22 | 818 | 3,239 |
| (Reversal of)/loss allowance on financial assets at amortised cost | 7 | (188) | 986 |
| Allowance for write-down of inventories | 22 | 128 | 1,507 |
| Amortisation of other intangible assets | 22 | 4 | 4 |
| Impairment of goodwill | 22 | - | 2,530 |
| Interest expense | 23 | 1,076 | 1,604 |
| Interest income | | (24) | (78) |
| perating cash flows before movements in working capital | | 16,663 | 8,627 |
| Trade and other receivables | | (4,647) | 2,388 |
| Inventories | | 338 | (5,531) |
| Trade and other payables | | 4,451 | (746) |
| ash generated from operations | | 16,805 | 4,738 |
| Income tax paid | | (4) | - |
| nterest received | | 24 | 78 |
| et cash generated from operating activities | | 16,825 | 4,816 |
| evesting activities | | | |
| Purchase of property, plant and equipment | | (3,252) | (3,929) |
| Proceeds from disposal of property, plant and equipment | | 3,289 | 2,286 |
| et cash generated from/(used in) investing activities | | 37 | (1,643) |
| inancing activities | | | |
| Decrease in bills payable | | (1,198) | (795) |
| New bank loans raised | | 8,600 | 4,504 |
| Repayment of bank loans | | (17,584) | (6,438) |
| Repayment of lease liabilities | | (2,649) | (2,624) |
| let cash used in financing activities | | (12,831) | (5,353) |
| et increase/(decrease) in cash and cash equivalents | | 4,031 | (2,180) |
| ash and cash equivalents | | | |
| eginning of financial year | | 13,302 | 15,489 |
| ffect of currency translation on cash and cash equivalents | | 5 | (7) |
| | | | |

CONSOLIDATED STATEMENT OF CASH FLOWS

For the financial year ended 30 June 2021

RECONCILIATION OF LIABILITIES ARISING FROM FINANCING ACTIVITIES

| | | | Principal | N | | | |
|------------------------------|-------------|----------------------------|--------------------------|--------------------------|------------------|----------------------|--------------|
| | 1 July 2020 | Proceeds from Borrowing | and interest payments | Addition – new leases | Interest expense | Termination of lease | 30 June 2021 |
| | \$'000 | \$'000 | \$'000 | \$'000 | \$'000 | \$'000 | \$'000 |
| Bank loans and bills payable | 28,662 | 8,600 | (18,782) | - | 458 | - | 18,938 |
| Lease liabilities | 13,057 | - | (2,649) | 576 | 618 | (148) | 11,454 |
| | 41,719 | 8,600 | (21,431) | 576 | 1,076 | (148) | 30,392 |

| | 30 June 2019 | Adoption of SFRS(I) 16 Leases | 1 July 2019 | Proceeds from Borrowing | Principal and interest payments | Non-cash changes | | | |
|------------------------------|--------------|-------------------------------------|-------------|-------------------------------|---------------------------------------|--------------------------|------------------|--------------|--|
| | | | | | | Addition – new leases | Interest expense | 30 June 2020 | |
| | \$'000 | \$'000 | \$'000 | \$'000 | \$'000 | \$'000 | \$'000 | \$'000 | |
| Bank loans and bills payable | 30,481 | - | 30,481 | 4,504 | (7,233) | - | 910 | 28,662 | |
| Lease liabilities | - | 14,029 | 14,029 | - | (2,624) | 958 | 694 | 13,057 | |
| Finance leases | 53 | (53) | - | - | - | - | - | - | |
| | 30,534 | 13,976 | 44,510 | 4,504 | (9,857) | 958 | 1,604 | 41,719 | |

NOTES TO THE **FINANCIAL STATEMENTS**

For the financial year ended 30 June 2021

These notes form an integral part of and should be read in conjunction with the accompanying financial statements.

1. General information

Union Steel Holdings Limited (the "Company") (Registration No. 200410181W) is incorporated in Singapore with its principal place of business and registered office at 33 Pioneer Road North, Singapore 628474. The Company is listed on the Singapore Exchange Securities Trading Limited.

The principal activity of the Company is that of investment holding. The principal activities of its subsidiary corporations are disclosed in Note 13 to the financial statements.

The consolidated financial statements of the Group for the financial year ended 30 June 2021, and the statement of financial position as at 30 June 2021 and statement of changes in equity of the Company for the financial year then ended were authorised for issue by the Board of Directors on 23 September 2021.

2. Significant accounting policies

2.1 Basis of preparation

The financial statements have been prepared in accordance with the historical cost basis, except as disclosed in the accounting policies below, and are drawn up in accordance with the provisions of the Singapore Companies Act and Singapore Financial Reporting Standards (International) ("SFRS(I)s").

Historical cost is generally based on the fair value of the consideration given in exchange for goods and services.

Fair value is the price that would be received to sell an asset or paid to transfer a liability in an orderly transaction between market participants at the measurement date, regardless of whether that price is directly observable or estimated using another valuation technique. In estimating the fair value of an asset or a liability, the Group takes into account the characteristics of the asset or liability which market participants would take into account when pricing the asset or liability at the measurement date. Fair value for measurement and/or disclosure purposes in these consolidated financial statements is determined on such a basis, except for share-based payment transactions that are within the scope of SFRS(I) 2 Share-based Payment, leasing transactions that are within the scope of SFRS(I) 16 Leases, and measurements that have some similarities to fair value but are not fair value, such as net realisable value in SFRS(I) 1-2 Inventories or value in use in SFRS(I) 1-36 Impairment of Assets.

In addition, for financial reporting purposes, fair value measurements are categorised into Level 1, 2 or 3 based on the degree to which the inputs to the fair value measurements are observable and the significance of the inputs to the fair value measurement in its entirety, which are described as follows:

- Level 1 inputs are quoted prices (unadjusted) in active markets for identical assets or liabilities that the entity can access at the measurement date;
- Level 2 inputs are inputs, other than quoted prices included within Level 1, that are observable for the asset or liability, either directly or indirectly; and
- Level 3 inputs are unobservable inputs for the asset or liability.

The preparation of financial statements in conformity with SFRS(I)s requires management to exercise its judgement in the process of applying the Group's accounting policies. It also requires the use of certain critical accounting estimates and assumptions. The areas involving a higher degree of judgement or complexity, or areas where assumptions and estimates are significant to the financial statements are disclosed in Note 3.

2.2 Interpretations and amendments to published standards effective in 2020

On 1 January 2020, the Group has adopted the new or amended SFRS(I)s and Interpretations of SFRS(I) ("INT SFRS(I)") that are mandatory for application for the financial year. Changes to the Group's accounting policies have been made as required, in accordance with the transitional provisions in the respective SFRS(I)s and INT SFRS(I).

The adoption of these new or amended SFRS(I)s and INT SFRS(I) did not result in substantial changes to the Group's accounting policies and had no material effect on the amounts reported for the current or prior financial years.

NOTES TO THE **FINANCIAL STATEMENTS**

For the financial year ended 30 June 2021

2. Significant accounting policies (continued)

2.3 Basis of consolidation

The consolidated financial statements incorporate the financial statements of the Company and entities (including structured entities) controlled by the Company and its subsidiary corporations. Control is achieved when the Company:

- · Has power over the investee;
- · Is exposed, or has rights, to variable returns from its involvement with the investee; and
- Has the ability to use its power to affect its returns.

The Company reassesses whether or not it controls an investee if facts and circumstances indicate that there are changes to one or more of the three elements of control listed above.

When the Company has less than a majority of the voting rights of an investee, it has power over the investee when the voting rights are sufficient to give it the practical ability to direct the relevant activities of the investee unilaterally. The Company considers all relevant facts and circumstances in assessing whether or not the Company's voting rights in an investee are sufficient to give it power, including:

- The size of the Company's holding of voting rights relative to the size and dispersion of holdings of the other vote holders;
- · Potential voting rights held by the Company, other vote holders or other parties;
- · Rights arising from other contractual arrangements; and
- Any additional facts and circumstances that indicate that the Company has, or does not have, the current ability to direct the relevant activities at the time that decisions need to be made, including voting patterns at previous shareholders' meetings.

Consolidation of a subsidiary corporation begins when the Company obtains control over the subsidiary corporation and ceases when the Company loses control of the subsidiary corporation. Specifically, income and expenses of a subsidiary corporation acquired or disposed of during the financial year are included in the consolidated statement of comprehensive income from the date the Company gains control until the date when the Company ceases to control the subsidiary corporation.

In preparing the consolidated financial statements, transactions, balances and unrealised gains on transactions between group entities are eliminated. Unrealised losses are also eliminated unless the transaction provides evidence of an impairment indicator of the transferred asset. Accounting policies of subsidiary corporations have been changed where necessary to ensure consistency with the policies adopted by the Group.

Profit or loss and each component of other comprehensive income are attributed to the owners of the Company and to the non-controlling interests. Non-controlling interests comprise the portion of a subsidiary corporation's net results of operations and its net assets, which is attributable to the interests that are not owned directly or indirectly by the equity holders of the Company. They are shown separately in the consolidated statement of comprehensive income, statement of changes in equity, and statement of financial position. Total comprehensive income of subsidiary corporations is attributed to the owners of the Company and to the non-controlling interests even if this results in the non-controlling interests having a deficit balance.

Changes in the Group's ownership interests in existing subsidiary corporations

Changes in the Group's ownership interests in subsidiary corporations that do not result in the Group losing control over the subsidiary corporations are accounted for as equity transactions. The carrying amounts of the Group's interests and the non-controlling interests are adjusted to reflect the changes in their relative interests in the subsidiary corporations. Any difference between the amount by which the non-controlling interests are adjusted and the fair value of the consideration paid or received is recognised directly in equity and attributed to owners of the Company.

NOTES TO THE **FINANCIAL STATEMENTS**

For the financial year ended 30 June 2021

2. Significant accounting policies (continued)

2.3 Basis of consolidation (continued)

When the Group loses control of a subsidiary corporation, a gain or loss is recognised in profit or loss and is calculated as the difference between (i) the aggregate of the fair value of the consideration received and the fair value of any retained interest and (ii) the previous carrying amount of the assets (including goodwill), and liabilities of the subsidiary corporation and any non-controlling interests. All amounts previously recognised in other comprehensive income in relation to that subsidiary corporation are accounted for as if the Group had directly disposed of the related assets or liabilities of the subsidiary corporation (i.e. reclassified to profit or loss or transferred to another category of equity as specified/permitted by applicable SFRS(I)s). The fair value of any investment retained in the former subsidiary corporation at the date when control is lost is regarded as the fair value on initial recognition for subsequent accounting under SFRS(I) 9 *Financial Insruments*. The difference between the carrying amount of the retained interest at the date when control is lost and its fair value is recognised in profit or loss.

In the Company's separate financial statements, investments in subsidiary corporations are carried at cost less any impairment in net recoverable value that has been recognised in profit or loss. On disposal of such investments, the difference between disposal proceeds and the carrying amounts of the investments are recognised in profit or loss.

2.4 Business combinations

Acquisitions of subsidiary corporations and businesses are accounted for using the acquisition method. The consideration for each acquisition is measured at the aggregate of the acquisition date fair values of assets given, liabilities incurred by the Group to the former owners of the acquiree, and equity interests issued by the Group in exchange for control of the acquiree. Acquisition-related costs are recognised in profit or loss as incurred.

Where applicable, the consideration for the acquisition includes any asset or liability resulting from a contingent consideration arrangement, measured at its acquisition-date fair value. Subsequent changes in such fair values are adjusted against the cost of acquisition where they qualify as measurement period adjustments (see below). The subsequent accounting for changes in the fair value of the contingent consideration that do not qualify as measurement period adjustments depends on how the contingent consideration is classified. Contingent consideration that is classified as equity is not remeasured at subsequent reporting dates and its subsequent settlement is accounted for within equity. Contingent consideration that is classified as an asset or a liability is remeasured at subsequent reporting dates at fair value, with changes in fair value recognised in profit or loss.

Where a business combination is achieved in stages, the Group's previously held interests in the acquired entity are remeasured to fair value at the acquisition date (i.e. the date the Group attains control) and the resulting gain or loss, if any, is recognised in profit or loss. Amounts arising from interests in the acquiree prior to the acquisition date that have previously been recognised in other comprehensive income are reclassified to profit or loss, where such treatment would be appropriate if that interest were disposed of.

The acquiree's identifiable assets, liabilities and contingent liabilities that meet the conditions for recognition under the SFRS(I)s are recognised at their fair value at the acquisition date, except that:

- Deferred tax assets or liabilities and liabilities or assets related to employee benefit arrangements are recognised and measured in accordance with SFRS(I) 1-12 *Income Taxes* and SFRS(I) 1-19 *Employee Benefits* respectively;
- Liabilities or equity instruments related to share-based payment transactions of the acquiree or the replacement of an acquiree's share-based payment awards transactions with share-based payment awards transactions of the acquirer in accordance with the method in SFRS(I) 2 Share-based Payment at the acquisition date; and
- Assets (or disposal groups) that are classified as held for sale in accordance with SFRS(I) 5 Non-current Assets Held for Sale and Discontinued Operations are measured in accordance with that standard.

Non-controlling interests that are present ownership interests and entitle their holders to a proportionate share of the entity's net assets in the event of liquidation may be initially measured either at fair value or at the non-controlling interests' proportionate share of the recognised amounts of the acquiree's identifiable net assets. The choice of measurement basis is made on a transaction-by-transaction basis. Other types of non-controlling interests are measured at fair value or, when applicable, on the basis specified in another SFRS(I)s.

NOTES TO THE **FINANCIAL STATEMENTS**

For the financial year ended 30 June 2021

2. Significant accounting policies (continued)

2.4 Business combinations (continued)

If the initial accounting for a business combination is incomplete by the end of the reporting period in which the combination occurs, the Group reports provisional amounts for the items for which the accounting is incomplete. Those provisional amounts are adjusted during the measurement period (see below), or additional assets or liabilities are recognised, to reflect new information obtained about facts and circumstances that existed as of the acquisition date that, if known, would have affected the amounts recognised as of that date.

The measurement period is the period from the date of acquisition to the date the Group obtains complete information about facts and circumstances that existed as of the acquisition date and is subject to a maximum of one year from acquisition date.

2.5 Financial instruments

Financial assets and financial liabilities are recognised on the statement of financial position when the Group becomes a party to the contractual provisions of the instruments.

Financial assets and financial liabilities are initially measured at fair value. Transaction costs that are directly attributable to the acquisition or issue of financial assets and financial liabilities are added to or deducted from the fair value of the financial assets or financial liabilities, as appropriate, on initial recognition.

Financial assets are recognised on the statements of financial position when, and only when, the Group becomes a party to the contractual provisions of the financial instrument. The Group determines the classification of its financial assets at initial recognition.

All recognised financial assets are subsequently measured in their entirety at either amortised cost or fair value, depending on the classification of the financial assets.

Financial assets

(a) Classification of financial assets

These mainly comprise cash and bank balances and trade and other receivables that meet the following conditions and are subsequently measured at amortised cost:

- the financial asset is held within a business model whose objective is to hold financial assets in order to collect contractual cash flows; and
- the contractual terms of the financial asset give rise on specified dates to cash flows that are solely payments of principal and interest on the principal amount outstanding.

Amortised cost and effective interest method

The effective interest method is a method of calculating the amortised cost of a debt instrument and of allocating interest income over the relevant period.

For financial instruments other than purchased or originated credit-impaired financial assets the effective interest rate is the rate that exactly discounts estimated future cash receipts (including all fees and points paid or received that form an integral part of the effective interest rate, transaction costs and other premiums or discounts) excluding expected credit losses, through the expected life of the debt instrument, or, where appropriate, a shorter period, to the gross carrying amount of the debt instrument on initial recognition. For purchased or originated credit-impaired financial assets, a credit-adjusted effective interest rate is calculated by discounting the estimated future cash flows, including expected credit losses, to the amortised cost of the debt instrument on initial recognition.

The amortised cost of a financial asset is the amount at which the financial asset is measured at initial recognition minus the principal repayments, plus the cumulative amortisation using the effective interest method of any difference between that initial amount and the maturity amount, adjusted for any loss allowance. On the other hand, the gross carrying amount of a financial asset is the amortised cost of a financial asset before adjusting for any loss allowance.

NOTES TO THE **FINANCIAL STATEMENTS**

For the financial year ended 30 June 2021

2. Significant accounting policies (continued)

2.5 Financial instruments (continued)

Financial assets (continued)

(a) Classification of financial assets (continued)

Interest income is recognised using the effective interest method for debt instruments measured subsequently at amortised cost, except for short-term balances when the effect of discounting is immaterial.

(b) Impairment of financial assets

The Group recognises a loss allowance for expected credit losses ("ECL") on trade and other receivables. The amount of expected credit losses is updated at each reporting date to reflect changes in credit risk since initial recognition of the respective financial instrument.

The Group always recognises lifetime ECL for trade receivables. The expected credit losses on these financial assets are estimated using a provision matrix based on the Group's historical credit loss experience, adjusted for factors that are specific to the debtors, general economic conditions and an assessment of both the current as well as the forecast direction of conditions at the reporting date, including time value of money where appropriate.

For all other financial instruments, the Group recognises lifetime ECL when there has been a significant increase in credit risk since initial recognition. If, on the other hand, the credit risk on the financial instrument has not increased significantly since initial recognition, the Group measures the loss allowance for that financial instrument at an amount equal to 12-month ECL. The assessment of whether lifetime ECL should be recognised is based on significant increases in the likelihood or risk of a default occurring since initial recognition instead of on evidence of a financial asset being credit-impaired at the reporting date or an actual default occurring.

Significant increase in credit risk

In assessing whether the credit risk on a financial instrument has increased significantly since initial recognition, the Group compares the risk of a default occurring on the financial instrument as at the reporting date with the risk of a default occurring on the financial instrument as at the date of initial recognition. In making this assessment, the Group considers historical loss rates for each category of customers and adjusts to reflect current and forward-looking macroeconomic factors affecting the ability of the customers to settle the receivables. Forward-looking information considered includes the future prospects of the industries in which the Group's debtors operate as well as consideration of various external sources of actual and forecast economic information that relate to the Group's core operations.

The Group presumes that the credit risk on a financial asset has increased significantly since initial recognition when contractual payments are more than 30 days past due, unless the Group has reasonable and supportable information that demonstrates otherwise.

The Group assumes that the credit risk on a financial instrument has not increased significantly since initial recognition if the financial instrument is determined to have low credit risk at the reporting date. A financial instrument is determined to have low credit risk if (i) the financial instrument has a low risk of default, (ii) the borrower has a strong capacity to meet its contractual cash flow obligations in the near term and (iii) adverse changes in economic and business conditions in the longer term may, but will not necessarily, reduce the ability of the borrower to fulfil its contractual cash flow obligations.

The Group regularly monitors the effectiveness of the criteria used to identify whether there has been a significant increase in credit risk and revises them as appropriate to ensure that the criteria are capable of identifying significant increase in credit risk before the amount becomes past due.

Definition of default

The Group considers that default has occurred when a financial asset is more than 90 days past due unless the Group has reasonable and supportable information to demonstrate that a more lagging default criterion is more appropriate.

NOTES TO THE FINANCIAL STATEMENTS

For the financial year ended 30 June 2021

2. Significant accounting policies (continued)

2.5 Financial instruments (continued)

Financial assets (continued)

(b) Impairment of financial assets (continued)

Credit-impaired financial assets

A financial asset is credit-impaired when one or more events that have a detrimental impact on the estimated future cash flows of that financial asset have occurred.

Write-off policy

The Group writes off a financial asset when there is information indicating that the counterparty is in severe financial difficulty and there is no realistic prospect of recovery. Financial assets written off may still be subject to enforcement activities under the Group's recovery procedures, taking into account legal advice where appropriate. Any recoveries made are recognised in profit or loss.

Measurement and recognition of expected credit losses

For financial assets, the ECL is estimated as the difference between all contractual cash flows that are due to the Group in accordance with the contract and all the cash flows that the Group expects to receive, discounted at the original effective interest rate.

If the Group has measured the loss allowance for a financial instrument at an amount equal to lifetime ECL in the previous reporting period, but determines at the current reporting date that the conditions for lifetime ECL are no longer met, the Group measures the loss allowance at an amount equal to 12 months ECL at the current reporting date.

(c) Derecognition of financial assets

The Group derecognises a financial asset only when the contractual rights to the cash flows from the asset expire, or when it transfers the financial asset and substantially all the risks and rewards of ownership of the asset to another party. If the Group neither transfers nor retains substantially all the risks and rewards of ownership and continues to control the transferred asset, the Group recognises its retained interest in the asset and an associated liability for amounts it may have to pay. If the Group retains substantially all the risks and rewards of ownership of a transferred financial asset, the Group continues to recognise the financial asset and also recognises a collateralised borrowing for the proceeds received.

Financial liabilities and equity instruments

(a) Classification as debt or equity

Financial liabilities and equity instruments issued by the Group are classified according to the substance of the contractual arrangements entered into and the definitions of a financial liability and an equity instrument.

(b) Equity instruments

An equity instrument is any contract that evidences a residual interest in the assets of the Group after deducting all of its liabilities. Equity instruments are recorded at the proceeds recurred, net of direct issue costs.

(c) Financial liabilities

Trade and other payables represent liabilities for goods and services provided to the Group prior to the end of financial year which are unpaid. They are classified as current liabilities if payment is due within one year or less (or in the normal operating cycle of the business if longer). Otherwise, they are presented as non-current liabilities.

Trade and other payables are initially measured at fair value, and are subsequently measured at amortised cost, using the effective interest method, except for short-term balances when the recognition of interest would be immaterial.

NOTES TO THE FINANCIAL STATEMENTS

For the financial year ended 30 June 2021

2. Significant accounting policies (continued)

2.5 Financial instruments (continued)

Financial liabilities and equity instruments (continued)

(c) Financial liabilities (continued)

Borrowings (interest-bearing bank loans and bills payable) are presented as current liabilities unless the Group has an unconditional right to defer settlement for at least 12 months after the reporting date, in which case they are presented as non-current liabilities.

Borrowings are initially measured at fair value, net of transaction costs, and are subsequently measured at amortised cost, using the effective interest method. Any difference between the proceeds (net of transaction costs) and the settlement or redemption of borrowings is recognised over the term of the borrowings using the effective interest method.

(d) Derecognition of financial liabilities

The Group derecognises financial liabilities when, and only when, the Group's obligations are discharged, cancelled or they expire.

Offsetting arrangements

Financial assets and financial liabilities are offset and the net amount presented in the statement of financial position when the Group has a legally enforceable right to set off the recognised amounts; and intends either to settle on a net basis, or to realise the asset and settle the liability simultaneously. A right to set-off must be available today rather than being contingent on a future event and must be exercisable by any of the counterparties, both in the normal course of business and in the event of default, insolvency or bankruptcy.

2.6 Leases

(a) The Group as lessee

The Group assesses whether a contract is or contains a lease, at inception of the contract. The Group recognises a right-of-use asset and a corresponding lease liability with respect to all lease arrangements in which it is the lessee, except for short-term leases (defined as leases with a lease term of 12 months or less) and leases of low value assets. For these leases, the Group recognises the lease payments as an operating expense on a straight-line basis over the term of the lease unless another systematic basis is more representative of the time pattern in which economic benefits from the leased assets are consumed.

The lease liability is initially measured at the present value of the lease payments that are not paid at the commencement date, discounted by using the rate implicit in the lease. If this rate cannot be readily determined, the Group uses the incremental borrowing rate specific to the lessee.

Lease payments included in the measurement of the lease liability comprise:

- fixed lease payments (including in-substance fixed payments), less any lease incentives;
- variable lease payments that depend on an index or rate, initially measured using the index or rate at the commencement date;
- the amount expected to be payable by the lessee under residual value guarantees;
- · the exercise price of purchase options, if the lessee is reasonably certain to exercise the options; and
- payments of penalties for terminating the lease, if the lease term reflects the exercise of an option to terminate the lease.

The lease liability is presented as a separate line in the statement of financial position.

The lease liability is subsequently measured by increasing the carrying amount to reflect interest on the lease liability (using the effective interest method) and by reducing the carrying amount to reflect the lease payments made.

NOTES TO THE **FINANCIAL STATEMENTS**

For the financial year ended 30 June 2021

2. Significant accounting policies (continued)

2.6 Leases (continued)

(a) The Group as lessee (continued)

The Group remeasures the lease liability (and makes a corresponding adjustment to the related right-of-use asset) whenever:

- the lease term has changed or there is a change in the assessment of exercise of a purchase option, in which case the lease liability is remeasured by discounting the revised lease payments using a revised discount rate;
- the lease payments change due to changes in an index or rate or a change in expected payment under a guaranteed residual value, in which cases the lease liability is remeasured by discounting the revised lease payments using the initial discount rate (unless the lease payments change is due to a change in a floating interest rate, in which case a revised discount rate is used); or
- a lease contract is modified and the lease modification is not accounted for as a separate lease, in which case the lease liability is remeasured by discounting the revised lease payments using a revised discount rate at the effective date of modification.

The right-of-use assets comprise the initial measurement of the corresponding lease liability, lease payments made at or before the commencement day and any initial direct costs. The subsequent measurement of right-of-use asset will depend on whether it is classified as investment property or property, plant and equipment and presented as a separate line in the statements of financial position.

The right-of-use assets which meet the definition as investment property in accounted for in a manner consistent with the accounting policy for the Group's owned investment property as set out in Note 2.9.

The right-of-use assets classified as property, plant and equipment are subsequently measured at cost less accumulated depreciation and impairment losses. They are depreciated over the shorter period of lease term and useful life of the underlying asset. If a lease transfers ownership of the underlying asset or the cost of the right-of-use asset reflects that the Group expects to exercise a purchase option, the related right-of-use asset is depreciated over the useful life of the underlying asset. The depreciation starts at the commencement date of the lease. The Group applies SFRS(I) 1-36 Impairment of Assets to determine whether a right-of-use asset is impaired and accounts for any identified impairment loss as in Note 2.12.

(b) The Group as lessor

Leases where the Group retains substantially all risks and rewards incidental to ownership are classified as operating leases. Rental income from operating leases is recognised on a straight-line basis over the term of the relevant lease unless another systematic basis is more representative of the time pattern in which use benefit derived from the leased asset is diminished. Initial direct costs incurred in negotiating and arranging an operating lease are added to the carrying amount of the leased asset and recognised as an expense over the lease term on the same basis as the lease income. Contingent rents are recognised as income in profit or loss when earned.

2.7 Inventories

Inventories are stated at the lower of cost and net realisable value. Cost comprises direct materials and other costs that have been incurred in bringing the inventories to their present location and condition. Cost is calculated using the weighted average method or specific identification method. Net realisable value represents the estimated selling price less all estimated costs of completion and costs to be incurred in marketing, selling and distribution.

2.8 Property, plant and equipment

Property, plant and equipment are stated at cost less accumulated depreciation and any accumulated impairment losses.

The cost of an item of property, plant and equipment initially recognised includes its purchase price and any cost that is directly attributable to bringing the asset to the location and condition necessary for it to be capable of operating in the manner intended by management.

NOTES TO THE **FINANCIAL STATEMENTS**

For the financial year ended 30 June 2021

2. Significant accounting policies (continued)

2.8 Property, plant and equipment (continued)

Depreciation is charged so as to write off the cost less residual values, over their estimated useful lives, using the straight-line method, on the following bases:

Land and buildingsOver the lease termAir-conditioners, electrical installations and computers5 yearsContainers, renovations and warehouse5 yearsFurniture, fittings and office equipment5 yearsPlant, machinery and material handling equipment5 to 10 yearsMotor vehicles, trucks and cranes5 yearsRental materials10 years

There are no future lease payments required in respect of leasehold land and buildings presented under property, plant and equipment.

The estimated useful lives, residual values and depreciation method are reviewed at each financial year end, with the effect of any changes in estimate recognised in profit or loss on a prospective basis.

Subsequent expenditure relating to property, plant and equipment that has already been recognised is added to the carrying amount of the asset only when it is probable that future economic benefits associated with the item will flow to the entity and the cost of the item can be measured reliably. All other repair and maintenance expenses are recognised in profit or loss when incurred.

The gain or loss arising on disposal or retirement of an item of property, plant and equipment is determined as the difference between the sales proceeds and the carrying amount of the asset and is recognised in profit or loss.

2.9 Investment property

Investment property, which is property held to earn rentals and/or for capital appreciation, is measured initially at its cost, including transaction costs. Subsequent to initial recognition, investment property is measured at fair value. Gains or losses arising from changes in the fair value of investment property are included in profit or loss for the period in which they arise.

An investment property is derecognised upon disposal or when the investment property is permanently withdrawn from use and no future economic benefits are expected from the disposal. Any gain or loss arising on derecognition of the property (calculated as the difference between the net disposal proceeds and the carrying amount of the asset) is included in profit or loss in the period in which the property is derecognised.

Transfers are made to or from investment property only when there is a change in use. For a transfer from investment property to owner-occupied property, the deemed cost for subsequent accounting is the fair value at the date of change of use.

2.10 Goodwill

Goodwill arising in a business combination is recognised as an asset at the date that control is acquired (the acquisition date). Goodwill is measured as the excess of the sum of the consideration transferred, the amount of any non-controlling interest in the acquiree and the fair value of the acquirer's previously held equity interest (if any) in the entity over net of the acquisition-date amounts of the identifiable assets acquired and the liabilities assumed.

If, after reassessment, the Group's interest in the fair value of the acquiree's identifiable net assets exceeds the sum of the consideration transferred, the amount of any non-controlling interest in the acquiree and the fair value of the acquirer's previously held equity interest in the acquiree (if any), the excess is recognised immediately in profit or loss as a bargain purchase gain.

NOTES TO THE FINANCIAL STATEMENTS

For the financial year ended 30 June 2021

2. Significant accounting policies (continued)

2.10 Goodwill (continued)

Goodwill is not amortised but is reviewed for impairment at least annually and whenever there is indication that the goodwill may be impaired. For the purpose of impairment testing, goodwill is allocated to each of the Group's cash-generating units expected to benefit from the synergies of the combination. Cash-generating units to which goodwill has been allocated are tested for impairment annually, or more frequently when there is an indication that the unit may be impaired. If the recoverable amount of the cash-generating unit is less than its carrying amount, the impairment loss is allocated first to reduce the carrying amount of any goodwill allocated to the unit and then to the other assets of the unit pro-rata on the basis of the carrying amount of each asset in the unit. An impairment loss recognised for goodwill is not reversed in a subsequent period.

On disposal of a subsidiary corporation or the relevant cash-generating unit, the attributable amount of goodwill is included in the determination of the profit or loss on disposal.

2.11 Intangible assets

Intangible assets acquired separately are reported at cost less accumulated amortisation (where they have finite useful lives) and accumulated impairment losses. Intangible assets with finite useful lives are amortised on a straight-line basis over their estimated useful lives. The estimated useful life and amortisation method are reviewed at the end of each annual reporting period, with the effect of any changes in estimate being accounted for on a prospective basis. Intangible assets with indefinite useful lives are not amortised. Each period, the useful lives of such assets are reviewed to determine whether events and circumstances continue to support an indefinite useful life assessment for the asset. Such assets are tested for impairment in accordance with the policy below.

Intangible assets acquired in a business combination are identified and recognised separately from goodwill. The cost of such intangible assets is their fair value at the acquisition date. Subsequent to initial recognition, intangible assets acquired in a business combination are reported at cost less accumulated amortisation and accumulated impairment losses, on the same basis as intangible assets acquired separately.

2.12 Impairment of non-financial assets excluding goodwill

At the end of each reporting period, the Group reviews the carrying amounts of its non-financial assets to determine whether there is any indication that those assets have suffered an impairment loss. If any such indication exists, the recoverable amount of the asset is estimated in order to determine the extent of the impairment loss (if any). Where it is not possible to estimate the recoverable amount of an individual asset, the Group estimates the recoverable amount of the cash-generating unit to which the asset belongs.

Recoverable amount is the higher of fair value less costs to sell and value in use. In assessing value in use, the estimated future cash flows are discounted to their present value using a pre-tax discount rate that reflects current market assessments of the time value of money and the risks specific to the asset for which the estimates of future cash flows have not been adjusted.

If the recoverable amount of an asset (or cash-generating unit) is estimated to be less than its carrying amount, the carrying amount of the asset (cash-generating unit) is reduced to its recoverable amount. An impairment loss is recognised immediately in profit or loss.

An impairment loss for an asset other than goodwill is reversed if, and only if, there has been a change in the estimates used to determine the asset's recoverable amount since the last impairment loss was recognised. Where an impairment loss subsequently reverses, the carrying amount of the asset (cash-generating unit) is increased to the revised estimate of its recoverable amount, but so that the increased carrying amount does not exceed the carrying amount that would have been determined had no impairment loss been recognised for the asset (cash-generating unit) in prior years. A reversal of an impairment loss is recognised immediately in profit or loss.

For the financial year ended 30 June 2021

2. Significant accounting policies (continued)

2.13 Provisions

Provisions are recognised when the Group has a present obligation (legal or constructive) as a result of a past event, it is probable that the Group will be required to settle the obligation, and a reliable estimate can be made of the amount of the obligation.

The amount recognised as a provision is the best estimate of the consideration required to settle the present obligation at the end of the reporting period, taking into account the risks and uncertainties surrounding the obligation. Where a provision is measured using the cash flows estimated to settle the present obligation, its carrying amount is the present value of those cash flows.

When some or all of the economic benefits required to settle a provision are expected to be recovered from a third party, the receivable is recognised as an asset if it is virtually certain that reimbursement will be received and the amount of the receivable can be measured reliably.

2.14 Revenue recognition

Revenue are measured based on the consideration specified in a contract with a customer and excludes amounts collected on behalf of third parties. The Group has generally concluded that it is the principal in its revenue arrangements and records revenue on a gross basis because it typically controls the goods or services before transferring them to the customer.

Revenue from sale of goods are recognised at the point in time when control of the goods is transferred to the customers, typically on delivery to the destination specified by the customers as specified in the contracts with the customers.

Revenue from scaffolding services are recognised over time, at the contractual rates, as the service are rendered and direct expenses are incurred.

Revenue from engineering services such as repair and commissioning services are recognised at a point in time when the services have been performed and rendered.

The Group's policy for recognition of income from operating leases is described in Note 2.6(b) to the financial statements.

2.15 Government grants

Government grants are not recognised until there is reasonable assurance that the Group will comply with the conditions attaching to them and the grants will be received.

Government grants relating to income are recognised as income over the periods necessary to match them with the costs for which they are intended to compensate, on a systematic basis. Government grants that are receivable as compensation for expenses or losses already incurred or for the purpose of giving immediate financial support to the Group with no future related costs are recognised in profit or loss in the period in which they become receivable.

2.16 Borrowing costs

All borrowing costs are recognised in profit or loss using the effective interest method in the period in which they are incurred.

2.17 Income tax

Current income tax for current and prior periods is recognised at the amount expected to be paid to or recovered from the tax authorities, using the tax rates and tax laws that have been enacted or substantively enacted by the reporting date. Management periodically evaluates positions taken in tax returns with respect to situations in which applicable tax regulation is subject to interpretation and considers whether it is probable that a tax authority will accept an uncertain tax treatment. The Group measures its tax balances either based on the most likely amount or the expected value, depending on which method provides a better prediction of the resolution of the uncertainty.

Deferred income tax is recognised for all temporary differences arising between the tax bases of assets and liabilities and their carrying amounts in the financial statements except when the deferred income tax arises from the initial recognition of goodwill or an asset or liability in a transaction that is not a business combination and affects neither accounting nor taxable profit or loss at the time of the transaction.

NOTES TO THE FINANCIAL STATEMENTS

For the financial year ended 30 June 2021

2. Significant accounting policies (continued)

2.17 Income tax (continued)

A deferred income tax liability is recognised on temporary differences arising on investments in subsidiary corporations, associated company and a joint venture, except where the Group is able to control the timing of the reversal of the temporary difference and it is probable that the temporary difference will not reverse in the foreseeable future.

A deferred income tax asset is recognised to the extent that it is probable that future taxable profit will be available against which the deductible temporary differences and tax losses can be utilised.

Deferred income tax is measured:

- (i) at the tax rates that are expected to apply when the related deferred income tax asset is realised or the deferred income tax liability is settled, based on tax rates and tax laws that have been enacted or substantively enacted by the reporting date; and
- (ii) based on the tax consequence that will follow from the manner in which the Group expects, at the reporting date, to recover or settle the carrying amounts of its assets and liabilities.

Current and deferred income taxes are recognised as income or expense in profit or loss, except to the extent that the tax arises from a business combination or a transaction which is recognised directly in equity. Deferred tax arising from a business combination is adjusted against goodwill on acquisition.

The Group accounts for investment tax credits (for example, productivity and innovative credit) similar to accounting for other tax credits where deferred tax asset is recognised for unused tax credits to the extent that it is probable that future taxable profit will be available against which the unused tax credit can be utilised.

2.18 Currency translation

(a) Functional and presentation currency

Items included in the financial statements of each entity in the Group are measured using the currency of the primary economic environment in which the entity operates ("functional currency"). The financial statements are presented in Singapore Dollar ("\$"), which is the functional currency of the Company and have been rounded to the nearest thousand ("\$'000").

(b) Transactions and balances

Transactions in a currency other than the functional currency ("foreign currency") are translated into the functional currency using the exchange rates at the dates of the transactions. Currency exchange differences resulting from the settlement of such transactions and from the translation of monetary assets and liabilities denominated in foreign currencies at the closing rates at the reporting date are recognised in profit or loss. Monetary items include primarily financial assets (other than equity investments), contract assets and financial liabilities. However, in the consolidated financial statements, currency translation differences arising from borrowings in foreign currencies and other currency instruments designated and qualifying as net investment hedges and net investment in foreign operations, are recognised in other comprehensive income and accumulated in the currency translation reserve.

When a foreign operation is disposed of or any loan forming part of the net investment of the foreign operation is repaid, a proportionate share of the accumulated currency translation differences is reclassified to profit or loss, as part of the gain or loss on disposal.

Foreign exchange gains and losses that relate to borrowings are presented in the consolidated statement of comprehensive income within "Finance costs". All other foreign exchange gains and losses impacting profit or loss are presented in the consolidated statement of comprehensive income within "Other operating expenses".

Non-monetary items measured at fair values in foreign currencies are translated using the exchange rates at the date when the fair values are determined.

For the financial year ended 30 June 2021

2. Significant accounting policies (continued)

2.18 Currency translation (continued)

(c) Translation of Group entities' financial statements

The results and financial position of all the Group entities (none of which has the currency of a hyperinflationary economy) that have a functional currency different from the presentation currency are translated into the presentation currency as follows:

- (i) Assets and liabilities are translated at the closing exchange rates at the reporting date;
- (ii) Income and expenses are translated at average exchange rates (unless the average is not a reasonable approximation of the cumulative effect of the rates prevailing on the transaction dates, in which case income and expenses are translated using the exchange rates at the dates of the transactions); and
- (iii) All resulting currency translation differences are recognised in other comprehensive income and accumulated in the currency translation reserve. These currency translation differences are reclassified to profit or loss on disposal or partial disposal of the entity giving rise to such reserve.

Goodwill and fair value adjustments arising on the acquisition of foreign operations are treated as assets and liabilities of the foreign operations and translated at the closing rates at the reporting date.

2.19 Employee compensation

Employee benefits are recognised as an expense, unless the cost qualifies to be capitalised as an asset.

(a) Defined contribution plans

Defined contribution plans are post-employment benefit plans under which the Group pays fixed contributions into separate entities such as the Central Provident Fund on a mandatory, contractual or voluntary basis. The Group has no further payment obligations once the contributions have been paid.

(b) Short term leave entitlement

Employee entitlements to annual leave are recognised when they accrue to employees. A provision is made for the estimated liability for annual leave as a result of services rendered by employees up to the reporting date.

2.20 Financial guarantees

The Company has issued corporate guarantees to banks for bank borrowings of its subsidiary corporations. These guarantees are financial guarantees as they require the Company to reimburse the banks if the subsidiary corporations fail to make principal or interest payments when due in accordance with the terms of their borrowings. Intra-Group transactions are eliminated on consolidation.

Financial guarantee contracts are initially measured at fair value plus transaction costs and subsequently measured at the higher of:

- (a) premium received on initial recognition less the cumulative amount of income recognised in accordance with the principles of SFRS(I) 15; and
- (b) the amount of expected loss allowance computed using the impairment methodology under Note 2.5 to the financial statements.

2.21 Segment reporting

Operating segments are reported in a manner consistent with the internal reporting provided to the board of directors whose members are responsible for allocating resources and assessing performance of the operating segments.

2.22 Cash and cash equivalents in the statement of cash flows

Cash and cash equivalents in the statement of cash flows comprise cash on hand, fixed deposit and bank balances that are subject to an insignificant risk of changes in value.

NOTES TO THE **FINANCIAL STATEMENTS**

For the financial year ended 30 June 2021

2. Significant accounting policies (continued)

2.23 Share capital

Ordinary shares are classified as equity. Incremental costs directly attributable to the issuance of new ordinary shares are deducted against the share capital account.

3. Critical accounting judgements and key sources of estimation uncertainty

In the application of the Group's accounting policies, which are described in Note 2 to the financial statements, management is required to make judgements, estimates and assumptions about the carrying amounts of assets and liabilities that are not readily apparent from other sources. The estimates and associated assumptions are based on historical experience and other factors that are considered to be relevant. Actual results may differ from these estimates.

The estimates and underlying assumptions are reviewed on an ongoing basis. Revisions to accounting estimates are recognised in the period in which the estimate is revised if the revision affects only that period, or in the period of the revision and future periods if the revision affects both current and future periods.

3.1 Critical judgements in applying the Group's accounting policies

Management is of the opinion that any instances of application of judgements are not expected to have a significant effect on the amounts recognised in the financial statements apart from those involving estimation uncertainties which are dealt with below.

3.2 Key sources of estimation uncertainty

The key assumptions concerning the future and other key sources of estimation uncertainty at the end of the reporting period, that will have a significant risk of causing a material adjustment to the carrying amounts of assets and liabilities within the next financial year, are discussed below:

(a) Allowance for write-down of inventories

A review is made periodically for excess inventory, obsolescence and declines in net realisable value below cost and management records an allowance against the inventory balance for any such declines. These reviews are based on current market conditions and historical experience which require management's judgement in assessing the market positioning of the Group's products and are dependent on factors such as customer specification requirements, demands and price competition in response to the industry life cycles. Possible changes in these judgements could result in revisions to the valuation of inventory. Management is of the view that the allowances disclosed in Note 8 to the financial statements are adequate.

(b) Calculation of loss allowances

When measuring ECL, the Group uses reasonable and supportable forward-looking information, which is based on assumptions for the future movement of different economic drivers and how these drivers will affect each other.

Loss given default is an estimate of the loss arising on default. It is based on the difference between the contractual cash flows due and those that the lender would expect to receive, taking into account cash flows from collateral and integral credit enhancements.

Probability of default constitutes a key input in measuring ECL. Probability of default is an estimate of the likelihood of default over a given time horizon, the calculation of which includes historical data, assumptions and expectations of future conditions. Details of the loss allowances on trade and other receivables are disclosed in Note 7 to the financial statements.

(c) Impairment of property, plant and equipment and right-of-use assets

The Group assesses whether there are any indicators of impairment for its property, plant and equipment and right-of-use assets at each reporting date. Property, plant and equipment and right-of-use assets are tested for impairment when there are indicators that the carrying amounts may not be recoverable. When value-in-use calculations are undertaken, management must estimate the expected future cash flows from the asset or cash generating unit and choose a suitable discount rate in order to calculate the present value of those cash flows. The carrying amount of property, plant and equipment and right-of-use assets are disclosed in Notes 9 and 10 respectively to the financial statements.

For the financial year ended 30 June 2021

3. Critical accounting judgements and key sources of estimation uncertainty (continued)

3.2 Key sources of estimation uncertainty (continued)

(d) Fair value measurement of investment property

The Group's investment property is stated at estimated fair value, as accounted for by management based on independent external appraisals. The estimated fair value may differ from the price at which the Group's assets could be sold at a particular time, since actual selling prices are negotiated between willing buyers and sellers. Also, certain estimates such as overall market conditions require an assessment of factors not within management's control. As a result, actual results of operations and realisation of net assets may vary significantly from that estimate. The carrying amount of investment property at the end of the reporting period and information about the valuation techniques and inputs used in determining the fair value of investment property are disclosed in Note 11 to the financial statements.

(e) Impairment of goodwill

Determining whether goodwill is impaired requires an estimation of the value in use of the cash-generating unit to which goodwill has been allocated. The value in use calculation requires the entity to estimate the future cash flows expected to arise from the cash-generating unit and a suitable discount rate in order to calculate present value. Based on calculations performed, management is of the view that no impairment charge is required for the financial year ended 30 June 2021 (2020: \$2,530,000). Further details are disclosed in Note 12 to the financial statements.

(f) <u>Impairment of investments in subsidiary corporations</u>

In determining whether investments in subsidiary corporations are impaired, the Company evaluates the market and economic environment in which each subsidiary corporation operates and its economic performance to determine if indicators of impairment exist. Where such indicators exist, the subsidiary corporation's recoverable amount are determined based on value-in-use calculations. These calculations require the use of estimates and key assumptions, inter alia, future income, operating costs, capital expenditure and an appropriate discount rate to determine the extent of the impairment loss, if any. Based on the value in use calculations, management is of the view that an impairment charge of \$1,300,000 is required for the financial year ended 30 June 2021 (2020: \$7,500,000). The carrying amount of investments in subsidiary corporations is disclosed in Note 13 to the financial statements.

4. Financial instruments, financial risks and capital management

(a) Categories of financial instruments

The following table sets out the financial instruments as at the end of the reporting year:

| | Group | | Company | |
|--|---------|---------|---------|--------|
| | 2021 | 2020 | 2021 | 2020 |
| | \$'000 | \$'000 | \$'000 | \$'000 |
| Financial assets | | | | |
| Cash and cash equivalents | 17,338 | 13,302 | 1,433 | 1,047 |
| Frade and other receivables | 16,252 | 11,417 | 6,721 | 6,814 |
| Less: prepayments | (4,207) | (3,879) | (26) | (61) |
| inancial assets at amortised cost | 29,383 | 20,840 | 8,128 | 7,800 |
| inancial liabilities | | | | |
| Bank loans and bills payable | 18,938 | 28,662 | 161 | 2,074 |
| rade and other payables | 12,203 | 7,752 | 21,619 | 24,241 |
| ease liabilities | 11,454 | 13,057 | - | - |
| .ess: advances from customers | (1,068) | (1,464) | - | - |
| inancial liabilities at amortised cost | 41,527 | 48,007 | 21,780 | 26,315 |

NOTES TO THE **FINANCIAL STATEMENTS**

For the financial year ended 30 June 2021

4. Financial instruments, financial risks and capital management (continued)

- (b) Financial risk management policies and objectives
 - (i) Foreign exchange risk management

The Group's foreign currency exposures arise mainly from the exchange rate movements of the United States Dollar, Malaysia Ringgit and Euro against the Singapore Dollar.

At the reporting date, significant carrying amounts of monetary assets and liabilities denominated in currencies other than the Group entities' functional currencies are as follows:

| | Ass | Assets | | Liabilities | |
|----------------------|--------|--------|--------|-------------|--|
| | 2021 | 2020 | 2021 | 2020 | |
| | \$'000 | \$'000 | \$'000 | \$'000 | |
| Group | | | | | |
| United States Dollar | 1,917 | 4,212 | - | 1,147 | |
| Malaysia Ringgit | 1,549 | 1,515 | - | - | |
| Euro | 339 | 120 | 1,076 | 1,864 | |

Foreign currency sensitivity

The sensitivity rate used when reporting foreign currency risk exposures internally to key management personnel is 10%, which represents management's assessment of the possible change in foreign exchange rates.

If the United States Dollar were to strengthen/weaken by 10% against the Singapore Dollar, the Group's profit before income tax (2020: loss before income tax) will increase/decrease by \$192,000 (2020: decrease/increase by \$307,000).

If the Malaysia Ringgit were to strengthen/weaken by 10% against the Singapore Dollar, the Group's profit before income tax (2020: loss before income tax) will increase/decrease by \$155,000 (2020: decrease/increase by \$152,000).

If the Euro were to strengthen/weaken by 10% against the Singapore Dollar, the Group's profit before income tax (2020: loss before income tax) will decrease/increase by \$74,000 (2020: increase/decrease by \$174,000).

The Company does not have any significant foreign currency denominated financial instruments.

(ii) Interest rate risk management

The Group is exposed to interest rate risk mainly through its variable rate borrowings as disclosed in Note 14 to the financial statements.

Interest rate sensitivity

The sensitivity analysis below has been determined based on the exposure to interest rates for financial instruments at the end of the reporting period and the stipulated change taking place at the beginning of the financial year and held constant throughout the reporting period in the case of instruments that have floating rates. A 50 basis point increase is used when reporting interest rate risk internally to key management personnel and represents management's assessment of the possible change in interest rates.

If interest rates had been 50 basis points higher/lower during the financial year and all other variables were held constant, the Group's profit before income tax (2020: loss before income tax) would decrease/increase by \$95,000 (2020: increase/decrease by \$143,000).

If interest rates had been 50 basis points higher/lower during the financial year and all other variables were held constant, the Company's profit before income tax (2020: loss before income tax) would decrease/increase by \$1,000 (2020: increase/decrease by \$10,000).

For the financial year ended 30 June 2021

4. Financial instruments, financial risks and capital management (continued)

- (b) Financial risk management policies and objectives (continued)
 - (iii) Credit risk management

The Group's current credit risk grading framework comprises the following categories:

| Category | Description | Basis for recognising expected credit losses (ECL) |
|------------|---|--|
| Performing | The counterparty has a low risk of default and does not have any past-due amounts. | 12-month ECL |
| Doubtful | Amount is > 30 days past due or there has been a significant increase in credit risk since initial recognition. | Lifetime ECL - not credit-impaired |
| In default | Amount is > 90 days past due or there is evidence indicating the asset is credit-impaired. | Lifetime ECL - credit-impaired |
| Write-off | There is evidence indicating that the debtor is in severe financial difficulty and the Group has no realistic prospect of recovery. | Amount is written off |

The tables below detail the credit quality of the Group's financial assets and other items, as well as maximum exposure to credit risk by credit risk rating grades:

| | Note | Internal credit rating | 12-month or lifetime ECL | Gross carrying amount | Loss allowance | Net carrying amount |
|-----------------------|------|------------------------|--------------------------|-----------------------|-------------------|---------------------|
| | | | | \$'000 | \$'000 | \$'000 |
| <u>Group</u> | | | | | | |
| 2021 | | | | | | |
| Trade receivables | 7 | (N1) | Lifetime ECL | 13,604 | (2,706) | 10,898 |
| Non-trade receivables | 7 | Performing | 12-month ECL | 884 | - | 884 |
| 2020 | | | | | | |
| Trade receivables | 7 | (N1) | Lifetime ECL | 10,034 | (3,367) | 6,667 |
| Non-trade receivables | 7 | Performing | 12-month ECL | 871 | - | 871 |
| Company | | | | | | |
| 2021 | | | | | | |
| Non-trade receivables | 7 | Performing | 12-month ECL | 10,948 | (4,253) | 6,695 |
| 2020 | | | | | | |
| Non-trade receivables | 7 | Performing | 12-month ECL | 18,690 | (11,937) | 6,753 |

⁽N1) For trade receivables, the Group has applied the simplified approach in SFRS(I) 9 to measure the loss allowance at lifetime ECL. The Group determines the expected credit losses on these items by using a provision matrix, estimated based on historical credit loss experience based on the past due status of the debtors, adjusted as appropriate to reflect current conditions and estimates of future economic conditions. Accordingly, the credit risk profile of these assets is presented based on their past due status in terms of the provision matrix. Note 7 to the financial statements includes further details on the loss allowance for trade receivables.

⁽N2) For non-trade receivables, the Group and the Company has applied a 12-month ECL to measure the loss allowance. The counterparties generally have a low risk of default and do not have any past-due amounts.

NOTES TO THE FINANCIAL STATEMENTS

For the financial year ended 30 June 2021

4. Financial instruments, financial risks and capital management (continued)

- (b) Financial risk management policies and objectives (continued)
 - (iii) Credit risk management (continued)

The Group develops and maintains its credit risk gradings to categorise exposures according to their degree of risk of default. The Group uses its own trading records to rate its major customers and other debtors.

Trade receivables consist of a large number of customers, spread across diverse industries. Ongoing credit evaluation is performed on the financial condition of accounts receivable.

The maximum exposure to credit risk in the event that the counterparties fail to perform their obligations as at the end of the reporting period in relation to each class of recognised financial assets is the carrying amount of those assets as stated in the statement of financial position.

Further details of credit risks on trade and other receivables are disclosed in Note 7 to the financial statements.

(iv) Liquidity risk management

The Group monitors its liquidity risk and maintains a level of bank balances deemed adequate by management to finance its operations and to mitigate the effects of fluctuations in cash flows. Liquidity risk is further managed by matching the payment and receipt cycle.

Liquidity and interest risk analyses

Non-derivative financial liabilities

The following table details the expected maturity for non-derivative liabilities. The tables below have been drawn up based on the undiscounted contractual maturities of the financial liabilities including interest that will be earned on these liabilities except where the Group anticipates that the cash flow will occur in a different period. Balances due less than 1 year equal their carrying amounts as the impact of discounting is not significant.

For the financial year ended 30 June 2021

80

4. Financial instruments, financial risks and capital management (continued)

- (b) Financial risk management policies and objectives (continued)
 - (iv) Liquidity risk management (continued)

| | Weighted average effective interest rate | On demand or within 1 year | Within 2 to 5 years | After 5 years |
|------------------------------------|---|-------------------------------|------------------------|------------------|
| | % | \$'000 | \$'000 | \$'000 |
| <u>Group</u> | | | | |
| 2021 | | | | |
| Non-interest bearing | - | 11,135 | - | - |
| Fixed interest rate instruments | 5.0 | 2,089 | 8,280 | 4,114 |
| Variable interest rate instruments | 1.9 | 14,115 | 4,916 | - |
| Total | | 27,339 | 13,196 | 4,114 |
| 2020 | | | | |
| Non-interest bearing | - | 6,288 | - | - |
| Fixed interest rate instruments | 5.0 | 2,428 | 8,587 | 5,877 |
| Variable interest rate instruments | 3.1 | 28,662 | - | - |
| Total | | 37,378 | 8,587 | 5,877 |
| Company | | | | |
| 2021 | | | | |
| Non-interest bearing | - | 21,619 | - | - |
| Variable interest rate instruments | 2.9 | 161 | - | - |
| Total | | 21,780 | - | |
| 2020 | | | | |
| Non-interest bearing | - | 24,241 | - | - |
| Variable interest rate instruments | 4.0 | 2,074 | - | - |
| Total | | 26,315 | - | - |

Non-derivative financial assets

All financial assets of the Group and the Company are due within one year from the end of the reporting period and are non-interest bearing.

The Company issued guarantees to banks for loans obtained by its subsidiary corporations to the extent of \$17,700,000 (2020: \$24,376,000). The earliest period that the guarantee could be called is within 1 year from the end of the reporting period. Management considers that it is unlikely that any amount will be payable under these financial guarantee arrangements.

(v) Fair values of financial assets and financial liabilities

The carrying amounts of cash and cash equivalents, trade and other receivables and payables approximate their respective fair values due to the relatively short-term maturity of these financial instruments. Management is of the view that the carrying amount of loans approximates the fair value, as the interest rates approximate the prevailing market rates.

The Group and the Company have no financial assets or financial liabilities that are measured at fair value on a recurring basis.

NOTES TO THE FINANCIAL STATEMENTS

For the financial year ended 30 June 2021

4. Financial instruments, financial risks and capital management (continued)

(c) Capital management policies and objectives

The Group manages its capital to ensure that entities in the Group will be able to continue as a going concern while maximising the return to stakeholders through the optimisation of the debt and equity balance. The Group's overall strategy remains unchanged from prior year.

The capital structure of the Group consists of equity attributable to owners of the Company, comprising issued capital, reserves and retained earnings.

5. Related party transactions

Some of the Group's transactions and arrangements are with related parties and the effect of these on the basis determined between the parties is reflected in these financial statements. The balances are unsecured, interest-free and repayable on demand.

Sale and purchase of goods and services

There are no sales and purchases of goods and services with related parties for the financial years ended 30 June 2021 and 2020 respectively.

Related parties comprise mainly companies which are controlled or significantly influenced by the Group's key management personnel, directors and their close family members.

Compensation of directors and key management personnel

The remuneration of directors and other members of key management during the financial year was as follows:

| | Gr | Group | |
|----------------------------|--------|--------|--|
| | 2021 | 2020 | |
| | \$'000 | \$'000 | |
| Short-term benefits | 1,832 | 1,472 | |
| Defined contribution plans | 32 | 33 | |
| | 1,864 | 1,505 | |

6. Cash and cash equivalents

| | G | Group | | Company | |
|---------------|--------|--------|--------|---------|--|
| | 2021 | 2020 | 2021 | 2020 | |
| | \$'000 | \$'000 | \$'000 | \$'000 | |
| Cash on hand | 21 | 20 | 1 | 1 | |
| Cash at bank | 15,854 | 11,842 | 1,432 | 1,046 | |
| Fixed deposit | 1,463 | 1,440 | - | - | |
| | 17,338 | 13,302 | 1,433 | 1,047 | |

The fixed deposit bears interest at average interest rate of 1.5% (2020: 1.7%) per annum, with tenure of 3 months or less.

For the financial year ended 30 June 2021

7. Trade and other receivables

82

| | Group | | Company | |
|---------------------------|---------|---------|---------|---------|
| | 2021 | 2020 | 2021 | 2020 |
| | \$'000 | \$'000 | \$'000 | \$'000 |
| Trade receivables: | | | | |
| - Non-related parties | 13,604 | 10,034 | - | - |
| Less: Loss allowance | (2,706) | (3,367) | - | - |
| | 10,898 | 6,667 | - | - |
| Non-trade receivables: | | | | |
| - Non-related parties | 884 | 871 | 4 | 14 |
| - Subsidiary corporations | - | - | 10,944 | 18,676 |
| Less: Loss allowance | - | - | (4,253) | (11,937 |
| | 884 | 871 | 6,695 | 6,753 |
| Deposit | 263 | - | - | - |
| Prepayments | 4,207 | 3,879 | 26 | 61 |
| | 4,470 | 3,879 | 26 | 61 |
| | 16,252 | 11,417 | 6,721 | 6,814 |

The average credit period on sale of goods is 30 days (2020: 30 days). No interest is charged on the outstanding balance.

Loss allowance for trade receivables has always been measured at an amount equal to lifetime ECL. The ECL on trade receivables are estimated using a provision matrix by reference to past default experience of the debtor and an analysis of the debtor's current financial position, adjusted for factors that are specific to the debtors, general economic conditions of the industry in which the debtors operate.

Within prepayments are advances made to supplier amounted to \$3,550,000 (2020: \$3,317,000).

Non-trade receivables due from subsidiary corporations are unsecured, interest-free and are repayable on demand.

The following table details the risk profile of trade receivables:

| | Gr | Group | | |
|----------------------------|---------|---------|--|--|
| | 2021 | 2020 | | |
| | \$'000 | \$'000 | | |
| lot past due | 3,375 | 1,320 | | |
| ast due for 1 to 90 days | 4,566 | 3,422 | | |
| ast due for 91 to 180 days | 1,226 | 1,280 | | |
| ast due for > 180 days | 4,437 | 4,012 | | |
| | 13,604 | 10,034 | | |
| oss allowance | (2,706) | (3,367) | | |
| | 10,898 | 6,667 | | |

Specific expected credit loss rates have been applied to each aging category in order to derive the allowance for credit losses.

NOTES TO THE FINANCIAL STATEMENTS

For the financial year ended 30 June 2021

7. Trade and other receivables (continued)

The movement in the Group's allowance for credit losses is as follows:

| | Gro | Group | |
|---|--------|--------|--|
| | 2021 | 2020 | |
| | \$'000 | \$'000 | |
| eginning of financial year | 3,367 | 2,381 | |
| Novement in loss allowance: | | | |
| Additional loss allowance | 100 | 986 | |
| Amounts recovered | (288) | - | |
| let amount recognised in profit or loss | (188) | 986 | |
| mounts written-off against allowance | (473) | - | |
| nd of financial year | 2,706 | 3,367 | |

Based on the Group's historical credit loss experience with the relevant counterparties, as well as relevant forward-looking estimates, the Group has assessed the expected credit losses on other receivables to be insignificant.

Non-trade receivables from subsidiary corporations

For the purpose of impairment assessment, non-trade receivables from subsidiary corporations that are not impaired are considered to have low credit risk as the timing of payment is controlled by the Company taking into account cash flow management within the Group and there has been no significant increase in the risk of default on the loan since initial recognition. Accordingly, for the purpose of impairment assessment for these receivables, the loss allowance is measured at an amount equal to 12-month ECL.

In determining the ECL, the Company has taken into account the financial position of the respective subsidiary corporations, adjusted for factors specific to the subsidiary corporation and general economic conditions of the industry in which the subsidiary corporation operates. Management is of the view that no further ECL is required.

The movement in the Company's allowance for credit losses is as follows:

| | Con | Company | |
|--|---------|---------|--|
| | 2021 | 2020 | |
| | \$'000 | \$'000 | |
| Beginning of financial year | 11,937 | 11,937 | |
| Amount recovered during the financial year | (3,684) | - | |
| Amounts written-off against allowance | (4,000) | - | |
| End of financial year | 4,253 | 11,937 | |

For the financial year ended 30 June 2021

8. Inventories

84

| | Gr | Group | |
|--------------------------------|---------|---------|--|
| | 2021 | 2020 | |
| | \$'000 | \$'000 | |
| Trading inventories | 23,555 | 26,277 | |
| Less: Allowance for write-down | (1,898) | (1,770) | |
| | 21,657 | 24,507 | |

The movement in the Group's allowance for write-down of inventories is as follows:

| | Group | |
|---|--------|--------|
| | 2021 | 2020 |
| | \$'000 | \$'000 |
| Beginning of financial year | 1,770 | 263 |
| Additional allowance recognised in profit or loss (Note 22) | 128 | 1,507 |
| End of financial year | 1,898 | 1,770 |

The cost of inventories recognised as expense and included in cost of sales amounted to \$49,348,000 (2020: \$38,566,000).

During the financial year, the Group transferred inventories of materials and equipment amounted to \$2,384,000 (2020: \$1,428,000) to property, plant and equipment (Note 9) for the purpose of operational usage.

For the financial year ended 30 June 2021

9. Property, plant and equipment

| | Land and buildings | Air- conditioners, electrical installations and computers | Containers, renovations and warehouse | Furniture, fittings and office equipment | Plant, machinery and material handling equipment | Motor vehicles, trucks and cranes | Rental materials | Total |
|---------------------------------------|-----------------------|--|--|---|---|--|---------------------|---------|
| | \$'000 | \$'000 | \$'000 | \$'000 | \$'000 | \$'000 | \$'000 | \$'000 |
| Group | | | | | | | | |
| 2021 | | | | | | | | |
| Cost | | | | | | | | |
| Beginning of financial year | 18,745 | 1,114 | 2,876 | 985 | 26,161 | 5,382 | 31,280 | 86,543 |
| Additions | - | 31 | 601 | 39 | 144 | 448 | 1,989 | 3,252 |
| Disposal/Written off | - | (113) | (68) | (8) | (884) | (1,012) | (7,002) | (9,087) |
| Transferred from inventories (Note 8) | - | - | - | - | 2,384 | - | - | 2,384 |
| End of financial year | 18,745 | 1,032 | 3,409 | 1,016 | 27,805 | 4,818 | 26,267 | 83,092 |
| Accumulated depreciation | | | | | | | | |
| Beginning of financial year | 12,506 | 1,062 | 2,768 | 689 | 21,886 | 3,908 | 9,859 | 52,678 |
| Depreciation charge (Note 25) | 551 | 50 | 140 | 27 | 939 | 393 | 1,416 | 3,516 |
| Disposal/Written off | - | (116) | (64) | (10) | (844) | (851) | (4,083) | (5,968 |
| End of financial year | 13,057 | 996 | 2,844 | 706 | 21,981 | 3,450 | 7,192 | 50,226 |
| Net book value | | | | | | | | |
| End of financial year | 5,688 | 36 | 565 | 310 | 5,824 | 1,368 | 19,075 | 32,866 |
| | | | | | | | | |
| 2020 | | | | | | | | |
| Cost | | | | | | | | |
| Beginning of financial year | 18,745 | 1,132 | 2,898 | 1,018 | 25,824 | 5,265 | 30,446 | 85,328 |
| Additions | - | 65 | 37 | 18 | 776 | 407 | 2,626 | 3,929 |
| Disposal/Written off | - | (83) | (59) | (51) | (1,867) | (290) | (1,792) | (4,142 |
| Transferred from inventories (Note 8) | - | - | - | - | 1,428 | - | - | 1,428 |
| End of financial year | 18,745 | 1,114 | 2,876 | 985 | 26,161 | 5,382 | 31,280 | 86,543 |
| Accumulated depreciation | | | | | | | | |
| Beginning of financial year | 11,263 | 1,132 | 2,669 | 711 | 21,775 | 3,617 | 8,650 | 49,817 |
| Depreciation charge (Note 25) | 1,243 | 13 | 149 | 28 | 923 | 534 | 1,455 | 4,345 |
| Disposal/Written off | - | (83) | (50) | (50) | (812) | (243) | (246) | (1,484) |
| End of financial year | 12,506 | 1,062 | 2,768 | 689 | 21,886 | 3,908 | 9,859 | 52,678 |
| Net book value | | | | | | | | |
| End of financial year | 6,239 | 52 | 108 | 296 | 4,275 | 1,474 | 21,421 | 33,865 |

For the financial year ended 30 June 2021

86

9. Property, plant and equipment (continued)

| | Air-conditioners, electrical installations and computers | Furniture fittings and office equipment | Motor vehicles | Total |
|-------------------------------------|--|---|----------------|--------|
| | \$'000 | \$'000 | \$'000 | \$'000 |
| Company | | | | |
| 2021 | | | | |
| Cost | | | | |
| Beginning of financial year | 352 | 5 | 150 | 507 |
| Disposal/Written off | (58) | - | - | (58) |
| End of financial year | 294 | 5 | 150 | 449 |
| Accumulated depreciation | | | | |
| Beginning of financial year | 344 | 5 | 78 | 427 |
| Depreciation charge | 5 | - | 20 | 25 |
| Disposal/Written off | (58) | - | - | (58) |
| End of financial year | 291 | 5 | 98 | 394 |
| Net book value | | | | |
| End of financial year | 3 | - | 52 | 55 |
| 2020 | | | | |
| Cost | | | | |
| Beginning and end of financial year | 352 | 5 | 150 | 507 |
| Accumulated depreciation | | | | |
| Beginning of financial year | 335 | 5 | 58 | 398 |
| Depreciation charge | 9 | - | 20 | 29 |
| End of financial year | 344 | 5 | 78 | 427 |
| Net book value | | | | |
| End of financial year | 8 | _ | 72 | 80 |

Property, plant and equipment written off mainly relates to rental materials that are misplaced or damaged in the ordinary course of business.

Certain banking facilities of the Group were secured by mortgage of leasehold land and buildings of the Group with carrying amount of \$1,057,000 (2020: \$2,631,000) (Note 14).

NOTES TO THE FINANCIAL STATEMENTS

For the financial year ended 30 June 2021

9. Property, plant and equipment (continued)

Particulars of the leasehold properties held by the Group as at 30 June 2021 and 2020 are as follows:

| Location | Description | Tenure |
|--|--|----------------------------------|
| 12 Gul Road Singapore 629343 | Yard-cum-factory with land area of 32,986 square metres. | 20 years ending 7 August 2027 |
| 14 Gul Road Singapore 629344 | Yard with land area of 21,089 square metres. | 30 years ending 15 January 2040 |
| 41 Middle Road #03-00 Singapore 188950 | Office of 94 square metres. | 999 years ending 29 January 2834 |
| 39 Senoko Drive Singapore 758224 | Purpose-built single-storey detached factory with a two-storey office block with land area of 5,460 square metres. | 16 years ending 31 July 2022 |
| 20 Third Chin Bee Road Singapore 618639 | Two-storey main building with a rear workshop and a side shed with land area of 5,399 square metres. | 17 years ending 31 July 2024 |

Included in property, plant and equipment are right-of-use assets of \$5,688,000 (2020: \$6,239,000) relating to land and buildings for which no future lease payments are required (Note 10).

10. Right-of-use assets

| | Land and buildings | Staff accommodation | Total |
|---------------------------------|--------------------|---------------------|---------|
| | \$'000 | \$'000 | \$'000 |
| Group | | | |
| 2021 | | | |
| Cost | | | |
| Beginning of financial year | 14,506 | 428 | 14,934 |
| Prior year adjustment (Note 29) | (1,612) | - | (1,612) |
| As restated | 12,894 | 428 | 13,322 |
| Additions | 576 | - | 576 |
| Disposals | (533) | (428) | (961) |
| End of financial year | 12,937 | - | 12,937 |
| Accumulated depreciation | | | |
| Beginning of financial year | 1,999 | 154 | 2,153 |
| Prior year adjustment (Note 29) | (177) | - | (177) |
| As restated | 1,822 | 154 | 1,976 |
| Depreciation charge (Note 22) | 1,921 | 126 | 2,047 |
| Disposal | (533) | (280) | (813) |
| End of financial year | 3,210 | - | 3,210 |
| Carrying amount: | | | |
| End of financial year | 9,727 | - | 9,727 |

For the financial year ended 30 June 2021

10. Right-of-use assets (continued)

88

| | Land and buildings | Staff accommodation | Total |
|------------------------------------|--------------------|---------------------|---------|
| | \$'000 | \$'000 | \$'000 |
| Group | | | |
| 2020 | | | |
| Cost | | | |
| Beginning of financial year | 13,976 | - | 13,976 |
| Prior year adjustment (Note 29) | (1,612) | - | (1,612) |
| As restated | 12,364 | - | 12,364 |
| Additions | 530 | 428 | 958 |
| End of financial year, as restated | 12,894 | 428 | 13,322 |
| Accumulated depreciation | | | |
| Beginning of financial year | - | - | - |
| Depreciation charge (Note 22) | 1,822 | 154 | 1,976 |
| As previously reported (Note 29) | 1,999 | 154 | 2,153 |
| - Prior year adjustments (Note 29) | (177) | - | (177) |
| End of financial year, as restated | 1,822 | 154 | 1,976 |
| Carrying amount: | | | |
| End of financial year, as restated | 11,072 | 274 | 11,346 |

The Group's right-of-use assets of \$5,688,000 (2020: \$6,239,000) relating to land and buildings for which no future payments are required are presented within property, plant and equipment (Note 9).

11. Investment property

| | G | Group | |
|--|--------|--------------------|--|
| | 2021 | 2020 | |
| | \$'000 | \$'000 Restated | |
| Beginning of financial year | 5,250 | 8,312 | |
| Prior year adjustments (Note 29) | 1,435 | 1,612 | |
| As restated | 6,685 | 9,924 | |
| Fair value loss recognised in profit or loss (Note 22) | (818) | (3,239) | |
| As previously reported (Note 29) | - | (3,062) | |
| Prior year adjustments (Note 29) | - | (177) | |
| End of financial year | 5,867 | 6,685 | |

NOTES TO THE **FINANCIAL STATEMENTS**

For the financial year ended 30 June 2021

11. Investment property (continued)

The fair value of the Group's investment property at the end of financial year has been determined on the basis of valuation carried out at the reporting date by an independent valuer with a recognised and relevant professional qualification and experience in the location and category of the properties being valued, and not related to the Group. The fair value was determined based on transacted prices for similar properties, adjusted for comparability. Such adjustments mainly relate to differences in remaining lease term and size of the comparable properties. As these adjustments constitute significant unobservable inputs, the fair value measurement of the investment property is categorised into Level 3 of the fair value hierarchy. There were no transfers between the respective levels during the financial years ended 30 June 2021 and 2020.

In estimating the fair value of the property, the highest and best use of the property is their current use. There has been no change to the valuation technique during the financial year.

The property rental income from the investment property, all of which are leased out under operating leases, amounted to \$725,000 (2020: \$929,000) (Note 21). Direct operating expenses (including repairs and maintenance) arising from rental-generating investment property amounted to \$393,000 (2020: \$532,000).

The Group considers the adjusted price per square metre used by the independent valuers in determining the fair value measurement of the Group's investment property as sensitive to the fair value measurement. The higher/(lower) the transacted price per square metre, the higher/(lower) the fair value.

Particulars of the investment property held by the Group as at 30 June 2021 and 2020 are as follows:

| Location | Description | Tenure |
|--|--|--|
| 1,3,5,7 Gul Road Singapore 629362, 629339, 629363, 629364 (Lot 4085T, Mukim 7) | Yard-cum-factory warehouse with land area of 15,665 square metres. | Leasehold (21 years ending 31 July 2028) |

12. Goodwill

| Gr | Group | |
|--------|-------------------------|--|
| 2021 | 2020 | |
| \$'000 | \$'000 | |
| 5,053 | 7,583 | |
| | (2,530) | |
| 5,053 | 5,053 | |
| | 2021 \$'000 5,053 | |

Goodwill acquired in a business combination is allocated, at acquisition, to the cash-generating units ("CGUs") that are expected to benefit from that business combination. The allocation is as follows:

| | Gr | Group | |
|---|--------|--------|--|
| | 2021 | 2020 | |
| | \$'000 | \$'000 | |
| Scaffolding services CGU-Hock Ann Metal Scaffolding Pte Ltd | 4,603 | 4,603 | |
| Other CGUs with insignificant goodwill | 450 | 450 | |
| | 5,053 | 5,053 | |

For the financial year ended 30 June 2021

12. Goodwill (continued)

Goodwill is tested annually for impairment or more frequently if there are indications that goodwill might be impaired. The recoverable amounts of the CGUs are determined using value in use calculations, derived from the most recent financial budgets approved by management for the next five years. Key assumptions as follows:

| | Estimated aver | Estimated average growth rate | | ınt rate |
|--------------------------|----------------|-------------------------------|------|----------|
| | 2021 | 2020 | 2021 | 2020 |
| Scaffolding services CGU | 3.0% | 3.0% | 6.2% | 6.5% |

Management has forecast future cash flows taking into account the effects of COVID-19, including developments subsequent to year end. Discount rate used is derived from comparable rates used by other companies in the similar nature of business section. The pre-tax discount rate is estimated to be 7.4% (2020: 7.7%) per annum.

As at 30 June 2021, any reasonably possible change to the key assumptions applied are not likely to cause the recoverable amounts to be below the carrying amounts of the CGU. If the discount rate for forecast of future cash flow had increased to 10.1%, with all other key assumptions remaining the same, the recoverable amount of the CGU would fall to its carrying amount.

On 30 June 2020, the Group recognised a total impairment charges amounting to \$2,530,000. The impairment loss is included within "Other operating expenses" in profit or loss. As the carrying amount of the CGUs has been reduced to its recoverable amount, any adverse change in the assumptions used in the calculation of the recoverable amount would result in further impairment loss.

13. Investments in subsidiary corporations

| | Cor | Company | |
|---------------------------------|----------|----------|--|
| | 2021 | 2020 | |
| | \$'000 | \$'000 | |
| Jnquoted equity shares, at cost | 59,802 | 59,802 | |
| less: Allowance for impairment | (19,000) | (17,700) | |
| | 40,802 | 42,102 | |

Movement in the allowance for impairment:

| | Company | |
|---|---------|--------|
| | 2021 | 2020 |
| | \$'000 | \$'000 |
| Beginning of financial year | 17,700 | 10,200 |
| Additional allowance recognised in profit or loss | 1,300 | 7,500 |
| End of financial year | 19,000 | 17,700 |

The Company has considered indicators of impairment on certain subsidiary corporations and estimated the recoverable amount using the value-in-use calculations. An impairment charge of \$1,300,000 (2020: \$7,500,000) has been recognised for the financial year ended 30 June 2021 based on the value in use calculations referred in Note 3(f).

Certain banking facilities of the Group are secured by a charge over shares of a subsidiary corporation with carrying amount of \$11,500,000 (2020: \$11,500,000) (Note 14).

NOTES TO THE FINANCIAL STATEMENTS

For the financial year ended 30 June 2021

13. Investments in subsidiary corporations (continued)

The Group's subsidiary corporations as at 30 June 2021 and 2020 are listed in the table below.

| | | Place of | | uity interest power held |
|---|---|----------------------------|------|-----------------------------|
| Name of subsidiary corporation | Principal activities | incorporation and business | 2021 | 2020 |
| | | | % | % |
| Held by the Company | | | | |
| Union Steel Pte Ltd ⁽¹⁾ | Trading of steel products. | Singapore | 100 | 100 |
| YLS Steel Pte Ltd ⁽¹⁾ | Recycling of scrap metals, trading of steel products, waste collection and management, and rental of materials. | Singapore | 100 | 100 |
| Yew Lee Seng Metal Pte Ltd ⁽¹⁾ | Trading of ferrous and non-ferrous scrap metals. | Singapore | 100 | 100 |
| Union Engineering Pte Ltd ⁽¹⁾ | Investment property holding and rental of properties. | Singapore | 100 | 100 |
| Hock Ann Metal Scaffolding Pte Ltd ⁽¹⁾ | Scaffolding services. | Singapore | 100 | 100 |
| Gee Sheng Machinery & Engineering Pte Ltd ⁽¹⁾ | Mechanical engineering services. | Singapore | 100 | 100 |
| Transvictory Holdings Pte Ltd ⁽¹⁾ | Investment holding. | Singapore | 100 | 100 |
| Held by the subsidiary corporations | ì | | | |
| Hock Ann Marine Scaffolding Pte Ltd ⁽¹⁾ | Scaffolding services. | Singapore | 100 | 100 |
| Union CHH Sdn Bhd ⁽²⁾ | Inactive. | Malaysia | 100 | 100 |
| Transvictory Winch System Pte Ltd ⁽¹⁾ | Sale of marine deck equipment. | Singapore | 100 | 100 |
| Steadfast Offshore & Marine Pte Ltd ⁽¹⁾ | Sale of marine deck equipment. | Singapore | 100 | 100 |
| Megafab Engineering Pte Ltd ⁽¹⁾ | Equipment and related installation of industrial machinery, mechanical engineering work. | Singapore | 70 | 70 |
| Used Equipment Pte Ltd ⁽¹⁾ | Online portal for sales of industrial equipment. | Singapore | 100 | 100 |
| YLS Holdings Sdn Bhd ⁽²⁾⁽³⁾ | Investment holding. | Malaysia | 40 | 40 |

⁽¹⁾ Audited by Nexia TS Public Accounting Corporation.

Subsidiary corporations with non-controlling interests

Management is of the view that the non-controlling interests are not material to the Group. Accordingly, disclosures otherwise required by SFRS(I) 12 *Disclosure of Interests in Other Entities* have not been made.

⁽²⁾ Audited by other audit firm for statutory purpose and not significant to the Group.

⁽³⁾ The entity is considered to be a subsidiary corporation as the Group has the rights to appoint 2 out of 3 members of its board of directors. The board of directors has the power to direct the relevant activities of YLS Holdings Sdn Bhd.

For the financial year ended 30 June 2021

14. Bank loans and bills payable

| _ | Group | | Company | |
|--|----------|----------|---------|---------|
| | 2021 | 2020 | 2021 | 2020 |
| | \$'000 | \$'000 | \$'000 | \$'000 |
| Bills payable to banks | 1,076 | 2,212 | - | - |
| Bank loans | 17,862 | 26,450 | 161 | 2,074 |
| Less: Amount due for settlement within 12 months (shown under current liabilities) | (14,115) | (28,662) | (161) | (2,074) |
| Amount due for settlement after 12 months | 4,823 | - | - | - |

Bank loans are arranged at floating interest rates that ranged from 1.2% to 3.8 % (2020: 1.2% to 4.3%) per annum with periodic repayment over 1 to 4 years.

Management is of the view that the carrying amounts of the loans approximates their fair values as interest rates are repriced to market rates at regular intervals.

Loans amounting to \$161,000 (2020: \$2,074,000) are secured by a charge over shares of a subsidiary corporation (Note 13) and leasehold land and buildings (Note 9).

Loans as at 30 June 2020 amounted to \$376,000 were secured by a charge over leasehold land and buildings (Note 9).

As at 30 June 2020, the Group and the Company were not in compliance with certain financial covenants as stipulated by the banks. Consequently, the Group and the Company reclassified bank loans amounted to \$640,000 and \$322,000 respectively from non-current liabilities to current liabilities as at 30 June 2020, as it did not have an unconditional right to defer settlement of these amounts for at least 12 months from 30 June 2020. Subsequent to the end of financial year, the banks have granted the Group and the Company a waiver letter to the non-compliance of covenants until November 2021.

As at 30 June 2021, there were no instances of non-compliance with bank loan covenants.

The financing cash flows make up the net amount of proceeds from borrowings and repayments in the statement of cash flows.

15. Trade and other payables

| | Group | | Company | |
|-----------------------------------|--------|--------|---------|--------|
| | 2021 | 2020 | 2021 | 2020 |
| | \$'000 | \$'000 | \$'000 | \$'000 |
| Trade payables | | | | |
| - Non-related parties | 5,852 | 2,280 | - | - |
| Donated days of the medium debale | 1.550 | 1 577 | - | - |
| Rental deposits refundable | 1,659 | 1,577 | | |
| Advances received from customers | 1,068 | 1,464 | - | - |
| Accruals for operating expenses | 2,760 | 1,519 | 727 | 368 |
| | 11,339 | 6,840 | 727 | 368 |
| Non-trade payables | | | | |
| - Non-related parties | 864 | 912 | 85 | 100 |
| - Subsidiary corporations | | - | 20,807 | 23,773 |
| | 864 | 912 | 20,892 | 23,873 |
| | 12,203 | 7,752 | 21,619 | 24,241 |

The average credit period on purchases of goods is 30 days (2020: 30 days). No interest is charged on outstanding balances. Non-trade payables due to subsidiary corporations were unsecured, interest free and repayable on demand.

NOTES TO THE FINANCIAL STATEMENTS

For the financial year ended 30 June 2021

16. Lease liabilities

Lease liabilities (Disclosure required under SFRS(I) 16)

| | G | oup |
|--|---------|---------|
| | 2021 | 2020 |
| | \$'000 | \$'000 |
| Maturity analysis: | | |
| Within one year | 2,316 | 2,453 |
| In the second to fifth years inclusive | 8,280 | 8,587 |
| After five years | 4,114 | 5,877 |
| | 14,710 | 16,917 |
| Less: Unearned interest | (3,256) | (3,860) |
| | 11,454 | 13,057 |
| Analysed as: | | |
| Current | 2,089 | 2,428 |
| Non-current | 9,365 | 10,629 |
| | 11,454 | 13,057 |

The Group does not face a significant liquidity risk with regard to its lease liabilities. Lease liabilities are monitored within the Group's treasury function.

17. Deferred tax

The following are the major deferred tax liabilities and assets recognised by the Group and the Company, and the movements thereon, during the current and prior reporting periods:

| | Group | | Company | |
|--|---------|---------|---------|--------|
| | 2021 | 2020 | 2021 | 2020 |
| | \$'000 | \$'000 | \$'000 | \$'000 |
| Beginning of financial year | (2,967) | (3,024) | (39) | (39) |
| (Charged)/credited to profit or loss (Note 24) | (358) | 57 | - | - |
| End of financial year | (3,325) | (2,967) | (39) | (39) |

The following is the analysis of the deferred tax balances (after offset) for statement of financial position purposes:

| | Gr | Group | | Company | |
|--------------------------|---------|---------|--------|---------|--|
| | 2021 | 2020 | 2021 | 2020 | |
| | \$'000 | \$'000 | \$'000 | \$'000 | |
| Deferred tax assets | 65 | 65 | - | - | |
| Deferred tax liabilities | (3,390) | (3,032) | (39) | (39) | |
| | (3,325) | (2,967) | (39) | (39) | |

Deferred tax balances mainly relate to differences between tax and book depreciation of property, plant and equipment.

For the financial year ended 30 June 2021

18. Share capital

| | Group and Company | | | |
|--|-------------------|--------------------|--------|--------|
| | 2021 | 2020 | 2021 | 2020 |
| | Number of ordi | nary shares ('000) | \$'000 | \$'000 |
| Issued and fully paid: | | | | |
| - At beginning and end of financial year | 39,378 | 39,378 | 36,603 | 36,603 |

Fully paid ordinary shares, which have no par value, carry one vote per share and a right to dividends as and when declared by the Company.

19. Capital reserve

Capital reserve arose due to an increase in ownership interest in a subsidiary corporation during prior financial years. The balance represents the difference between the fair value of consideration paid and the carrying amount of non-controlling interests acquired.

Capital reserve is non-distributable.

20. Revenue

| | Metals | Scaffolding | Engineering | Total |
|-----------------------------------|--------|-------------|-------------|--------|
| | \$'000 | \$'000 | \$'000 | \$'000 |
| Fiming of revenue recognition | | | | |
| 2021 | | | | |
| At a point in time | 49,966 | 61 | 23,738 | 73,765 |
| Over time | | 3,560 | - | 3,560 |
| Total | 49,966 | 3,621 | 23,738 | 77,325 |
| 2020 | | | | |
| At a point in time | 38,594 | 103 | 16,072 | 54,769 |
| Over time | | 4,973 | - | 4,973 |
| Total | 38,594 | 5,076 | 16,072 | 59,742 |
| Type of good or services | | | | |
| 2021 | | | | |
| Sale of goods | 42,499 | 61 | 20,053 | 62,613 |
| Scaffolding services | - | 3,560 | - | 3,560 |
| Rental of materials and equipment | 6,178 | - | 3,241 | 9,419 |
| Other service income | 1,289 | - | 444 | 1,733 |
| Total | 49,966 | 3,621 | 23,738 | 77,325 |
| 2020 | | | | |
| Sale of goods | 31,133 | 103 | 14,289 | 45,525 |
| Scaffolding services | - | 4,973 | - | 4,973 |
| Rental of materials and equipment | 6,096 | - | 1,380 | 7,476 |
| Other service income | 1,365 | - | 403 | 1,768 |
| Total | 38,594 | 5,076 | 16,072 | 59,742 |

NOTES TO THE **FINANCIAL STATEMENTS**

For the financial year ended 30 June 2021

21. Other income

| | Group | |
|--|--------|--------|
| | 2021 | 2020 |
| | \$'000 | \$'000 |
| ransportation income | 106 | 71 |
| lental of leasehold properties and warehousing | 2,434 | 1,807 |
| lental of investment property (Note 11) | 725 | 929 |
| ain on disposal of property, plant and equipment | 170 | 27 |
| overnment grants | 1,855 | 983 |
| Others | 39 | 26 |
| | 5,329 | 3,843 |

Government grants mainly relate to wage support. The Jobs Support Scheme (the "JSS") is a temporary scheme introduced in the Singapore Budget 2020 to help enterprises retain local employees. Under the JSS, employers will receive cash grants in relation to the gross monthly wages of eligible employees. As at 30 June 2021, there is no deferred grant income included in non-trade payables (2020: deferred government grant of \$336,000 was included in non-trade payables).

22. Other operating expenses

| | Group | |
|---|--------|----------|
| | 2021 | 2020 |
| | \$'000 | \$'000 |
| | | Restated |
| llowance for write-down of inventories (Note 8) | 128 | 1,507 |
| roperty, plant and equipment written off | - | 399 |
| repreciation of right-of-use assets (Note 10) | 2,047 | 1,976 |
| air value loss on investment property (Note 11) | 818 | 3,239 |
| npairment of goodwill (Note 12) | - | 2,530 |
| mortisation of other intangible assets | 4 | 4 |
| ental expense – short-term leases (Note 25) | 400 | 1,239 |
| et foreign exchange losses/(gains) | 104 | (160) |
| thers | 1 | 3 |
| | 3,502 | 10,737 |

23. Finance costs

| | Gr | oup |
|-----------------------------|--------|--------|
| | 2021 | 2020 |
| | \$'000 | \$'000 |
| nterest on: | | |
| Bills payable | 62 | 116 |
| Bank loans | 396 | 794 |
| Lease liabilities (Note 25) | 618 | 694 |
| | 1,076 | 1,604 |

NOTES TO THE **FINANCIAL STATEMENTS**

For the financial year ended 30 June 2021

24. Income tax

| | Group | |
|--|--------|--------|
| | 2021 | 2020 |
| | \$'000 | \$'000 |
| ax expense attributable to profit is made up of: | | |
| Current income tax | 1,235 | 225 |
| Deferred income tax (Note 17) | 410 | (43) |
| Withholding tax | 23 | - |
| | 1,668 | 182 |
| Inder/(over) provision in prior financial years | | |
| Current income tax | 116 | (232) |
| Deferred income tax (Note 17) | (52) | (14) |
| | 64 | (246) |
| | 1,732 | (64) |

Income tax for the financial year can be reconciled to the accounting profit or loss as follows:

| | Group | |
|---|--------|---------|
| | 2021 | 2020 |
| | \$'000 | \$'000 |
| rofit/(loss) before income tax | 9,456 | (7,858) |
| | | |
| ax profit/credit calculated at statutory rate of 17% (2020: 17%) | 1,608 | (1,336) |
| openses not deductible for tax purposes | 598 | 1,779 |
| come not subject to tax | (403) | - |
| ax incentives | (99) | - |
| eferred tax assets not recognised | 83 | 58 |
| nder/(over) provision in prior financial years | 64 | (246) |
| tilisation of previously unabsorbed losses and capital allowances | (119) | (319) |
| | 1,732 | (64) |

The Group has unabsorbed tax losses and unutilised capital allowances of approximately \$3,900,000 (2020: \$4,600,000). The resulting deferred tax asset has not been recognised in the financial statements due to the unpredictability of future profit streams.

The use of these potential tax benefits is subject to the agreement of the Inland Revenue Authority of Singapore and compliance with certain provisions of the Singapore Income Tax Act.

NOTES TO THE **FINANCIAL STATEMENTS**

For the financial year ended 30 June 2021

25. Profit/loss for the financial year

Profit/loss for the financial year has been arrived at after charging:

| | Gr | oup |
|--|--------|--------|
| | 2021 | 2020 |
| | \$'000 | \$'000 |
| Directors' remuneration | | |
| of the Company | 1,522 | 1,124 |
| of the subsidiary corporations | 342 | 381 |
| Employee benefits expense (including directors' remuneration) | 10,572 | 9,964 |
| Cost of defined contribution plans included in employee benefits expense | 641 | 589 |
| Depreciation charge to | | |
| Cost of sales | 2,441 | 2,606 |
| Administrative expense | 1,075 | 1,739 |
| | 3,516 | 4,345 |
| Audit fees | | |
| paid/payable to auditors of the Company | 140 | 180 |
| paid/payable to other auditors | 2 | 42 |
| Amount recognised in profit or loss relating to leases (The Group as lessee) | | |
| Disclosure required under SFRS(I) 16) | | |
| Depreciation of right-of-use assets (Note 10) | 2,047 | 1,976 |
| nterest on lease liabilities (Note 23) | 618 | 694 |
| Expense relating to short-term leases (Note 22) | 400 | 1,239 |

26. Earnings/loss per share

Earnings per share for the financial year ended 30 June 2021 has been calculated based on the profit for the financial year attributable to owners of the Company of \$7,613,000 over weighted average share of 39,378,000 shares.

Loss per share for the financial year ended 30 June 2020 has been calculated based on the loss for the financial year attributable to owners of the Company of \$7,643,000 over weighted average share of 39,378,000 shares.

For the purpose of calculating diluted loss per share, loss attributable to owners of the Company and the weighted average number of ordinary shares outstanding are adjusted for the effects of all dilutive potential ordinary shares.

The Group does not have any dilutive potential ordinary shares.

For the financial year ended 30 June 2021

27. Operating lease arrangements

The Group as lessor

The Group leased out certain portions of its investment property, land and buildings and warehouse to non-related parties under operating leases. Rental income from these arrangements is disclosed in Note 21 in the financial statements.

(Disclosure required by SFRS(I) 16)

Management is of the view that unguaranteed residual values do not represent a significant risk for the Group. The Group did not identify any indications that the situation will change.

Maturity analysis of operating lease payments:

| | Gr | Group | |
|--------|--------|--------|--|
| | 2021 | 2020 | |
| | \$'000 | \$'000 | |
| ear 1 | 1,851 | 469 | |
| /ear 2 | 1,035 | 78 | |
| | 2,886 | 547 | |

Revenue from rental of materials and equipment is disclosed in Note 20 in the financial statements. These leases were arranged on a rolling basis with no fixed tenure.

28. Segment information

The Group's reportable segments under SFRS(I) 8 Operating Segments are as follows:

- Metals import and export of scrap metals, trading and leasing of metal products.
- Scaffolding provision of scaffolding services and related consultancy services.
- Engineering civil construction and engineering work, manufacturing of motor vehicle bodies and sale and rental of marine deck equipment.
- · Others income from rental of properties.

The following is an analysis of the Group's revenue and results by reportable segment

| | Revenue | | Net pro | fit/(loss) |
|---------------------------------|---------|--------|---------|------------|
| | 2021 | 2020 | 2021 | 2020 |
| | \$'000 | \$'000 | \$'000 | \$'000 |
| Metals | 49,966 | 38,594 | 7,824 | 1,949 |
| Scaffolding | 3,621 | 5,076 | 343 | (924) |
| Engineering | 23,738 | 16,072 | 4,816 | (2,760) |
| Others | | - | (381) | (2,650) |
| otal | 77,325 | 59,742 | 12,602 | (4,385) |
| Inallocated corporate expenses | | | (2,094) | (1,947) |
| nterest income | | | 24 | 78 |
| inance costs | | | (1,076) | (1,604) |
| Profit/(loss) before income tax | | | 9,456 | (7,858) |

NOTES TO THE FINANCIAL STATEMENTS

For the financial year ended 30 June 2021

28. Segment information (continued)

Revenue reported above represents revenue generated from external customers. There were no inter-segment sales in the current and prior financial years.

The accounting policies of the reportable segments are the same as the Group's accounting policies described in Note 2 to the financial statements. Segment profit represents the profit earned by each segment without allocation of central administration costs, interest income, finance costs and income tax expense. This is the measure reported to the chief operating decision maker for the purposes of resource allocation and assessment of segment performance.

Fair value loss on investment property of \$818,000 (2020: \$3,239,000) was allocated to the Others segment. There is no impairment loss on goodwill recognised during the financial year (2020: \$1,800,000 and \$730,000 were allocated to the Scaffolding and Engineering segments respectively).

| | | iroup |
|------------------------------|---------|---------|
| | 2021 | 2020 |
| | \$'000 | \$'000 |
| egment assets | | |
| letals | 51,885 | 54,119 |
| caffolding | 10,833 | 11,349 |
| ngineering | 36,808 | 30,811 |
| thers | 6,981 | 8,055 |
| otal segment assets | 106,507 | 104,334 |
| ther unallocated assets | 2,527 | 2,119 |
| otal assets | 109,034 | 106,453 |
| egment liabilities | | |
| etals | 33,388 | 39,536 |
| caffolding | 1,055 | 1,634 |
| ngineering | 10,575 | 7,316 |
| thers | 1,580 | 1,741 |
| otal segment liabilities | 46,598 | 50,227 |
| ther unallocated liabilities | 1,034 | 2,553 |
| | 47,632 | 52,780 |

For the purposes of monitoring segment performance and allocating resources between segments the chief operating decision maker monitors the assets and liabilities attributable to each segment.

For the financial year ended 30 June 2021

Segment information (continued)

Geographical information

The Group operates mainly in Singapore. The Group's revenue from external customers and information about its non-current assets are detailed below:

| | Revenue from e | xternal customers | Non-curi | rent assets |
|--------------|----------------|-------------------|----------|-------------|
| | 2021 | 2020 | 2021 | 2020 |
| | \$'000 | \$'000 | \$'000 | \$'000 |
| Singapore | 62,364 | 46,174 | 53,067 | 56,507 |
| India | 5,679 | 6,415 | - | - |
| South Africa | 3,250 | - | - | - |
| Malaysia | 1,504 | 1,315 | 720 | 720 |
| Indonesia | 1,191 | 1,692 | - | - |
| Pakistan | - | 1,051 | | |
| Netherlands | 1,313 | - | - | - |
| Others | 2,024 | 3,095 | | |
| | 77,325 | 59,742 | 53,787 | 57,227 |

Information about major customers

There were no customers which accounted for 10% or more of the Group's revenue.

Other segment information

| | Depreciation a | Depreciation and amortisation | | n-current assets |
|-------------|----------------|-------------------------------|--------|------------------|
| | 2021 | 2020 | 2021 | 2020 |
| | \$'000 | \$'000 Restated | \$'000 | \$'000 |
| Metals | 3,488 | 3,891 | 3,003 | 3,558 |
| caffolding | 492 | 443 | 461 | 1,084 |
| Engineering | 1,409 | 1,783 | 311 | 225 |
| Others | 178 | 208 | 53 | 20 |
| - otal | 5,567 | 6,325 | 3,828 | 4,887 |

29. Prior year adjustment

During the financial year, management reviewed and reassessed the classification of lease agreement for land related to the Group's investment property based on the guidance set out in SFRS(I) 16 which was adopted by the Group on 1 July 2019. In accordance with SFRS(I) 16, a lessee is required to account for right-of-use assets that meet the definition of investment property in a manner consistent with its policy for owned investment property which is measured at fair value based on the accounting policies set out in Note 2.9, accordingly, the Group shall account for the lease of land related to its investment property at fair value.

On the initial adoption of SFRS(I) 16, the lease of land related to the Group's investment property was inadvertently accounted for as right-of-use asset based on the present value of the remaining lease payments adjusted for the amount of any repaid or accrued lease payment and subsequently depreciated over the lease period. Following the reassessment, a prior year adjustment has been made to reclassify the right-of-use asset as part of the investment property.

NOTES TO THE **FINANCIAL STATEMENTS**

For the financial year ended 30 June 2021

29. Prior year adjustment (continued)

The effect of the abovementioned adjustment to the consolidated statement of financial position as at 30 June 2020 and 1 July 2019, consolidated statement of comprehensive income and consolidated statement of cash flows for the financial year ended 30 June 2020 are as follows:

Consolidated statement of financial position

| | | Group | | |
|---------------------|------------------------|-----------------------|----------------|--|
| | As previously reported | Prior year adjustment | As restated | |
| | \$'000 | \$'000 | \$'000 | |
| Non-current assets | | | | |
| As at 30 June 2020 | | | | |
| Investment property | 5,250 | 1,435 | 6,685 | |
| Right-of-use assets | 12,781 | (1,435) | 11,346 | |
| As at 1 July 2019 | | | | |
| Investment property | 8,312 | 1,612 | 9,924 | |
| Right-of-use assets | 13,976 | (1,612) | 12,364 | |

Consolidated statement of comprehensive income/consolidated statement of cash flows for the financial year ended 30 June 2020

| | Group | | | |
|---|---------------------------|-----------------------|-------------|--|
| | As previously reported | Prior year adjustment | As restated | |
| | \$'000 | \$'000 | \$'000 | |
| Other operating expenses/Adjustments for operating activities | | | | |
| Fair value loss on investment property | 3,062 | 177 | 3,239 | |
| Depreciation of right-of-use assets | 2,153 | (177) | 1,976 | |

There is no impact on the consolidated statement of changes in equity of the Group and the loss per share attributable to owner of the Company for the financial year ended 30 June 2020 as a result of the prior year adjustment.

30. Impact of COVID-19

The outbreak of COVID-19 has impacted the Group as there has been disruption to regular business operations due to the measures taken to curb the impact of the pandemic. Some of the Group's responses include the following:

- (i) The Group has assessed that the going concern basis of preparation for this set of financial statements remains appropriate.
- (ii) The Group has implemented measures to ensure the health and safety of employees by monitoring and ensuring compliance with guidelines and directives issued by the relevant authorities.
- (iii) As part of credit risk management, the Group undertook a review of its credit policies and reduced credit limits given to certain customers.
- (iv) As part of liquidity risk management, the Group will closely monitor the timing of payments to suppliers and seek extended payment terms where applicable.
- (v) The Group also implemented cost saving measures in relation to employee costs and other expenses and commenced price renegotiations with suppliers.

For the financial year ended 30 June 2021

30. Impact of COVID-19 (continued)

(vi) The Group has considered the market conditions (including the impact of COVID-19) as at reporting date, in making significant estimates and judgements disclosed in Note 3 to the financial statements.

The Group will continue to monitor economic conditions and assess their financial impact.

As the global COVID-19 situation remains very fluid as at the date of issuance of these financial statements, the Group cannot reasonably ascertain the full extent of the probable impact of the COVID-19 disruptions on its operating and financial performance for the financial year ending 30 June 2022.

31. Events occurring after reporting date

On 31 August 2021, the Company entered into a non-binding term sheet (the "Term Sheet") with New Oasis Pte. Ltd. (the "Seller"), a company incorporated in Singapore, (the Seller and the Company, collectively, the "Parties", and each, a "Party") in connection to the proposed acquisition of the entire issued and paid-up share capital of BTH Holdings Pte. Ltd. together with its subsidiary corporation (the "Target Group") by the Company (hereinafter referred to as the "Proposed Acquisition").

The Term Sheet sets out the main principles of the definitive legal documentation to be entered into between the Parties in respect of the Proposed Acquisition (the "Definitive Agreement(s)"). The Term Sheet is not legally binding between the Parties save for various provisions, and, accordingly, the Proposed Acquisition is subject to the Parties executing the Definitive Agreement(s). If the Proposed Acquisition is undertaken and completed by the Company, it constitutes a major transaction as classified under Chapter 10 of the Listing Manual and is subject to the approval of shareholders of the Company (the "Shareholders") at an extraordinary general meeting to be convened.

The Target Group is in various businesses catering to the offshore oil and petroleum industries. These businesses include the installation of industrial machinery and equipment, manufacture of pressure vessels, heat exchangers and plant and metal fabrication.

The Board believes that the Proposed Acquisition represents an attractive investment opportunity which will diversify its revenue streams. The Proposed Acquisition is in line with the Group's expansion plans into complementary business areas within the marine, offshore and oil & gas industries through strengthening its engineering and manufacturing capabilities. The Board also believes that this will help the Group strengthen its competitive advantage, value proposition and provide a holistic engineering solution to existing customers, eventually gaining access to new markets, customers and business opportunities.

Under the Term Sheet, the aggregate consideration is \$17 million ("Consideration") which will be subject to adjustments to be agreed between the Parties. A total of \$1,700,000 ("Deposit"), which amounts to 10% of the Consideration, has been paid by the Company as at the signing of the Term Sheet in connection with the Proposed Acquisition. If the signing of the Definitive Agreement(s) or the completion of the Proposed Acquisition does not occur, the Deposit shall be refunded to the Company as soon as reasonably practicable, and, in any event, within 7 days from the receipt of a written notice from the Company.

If the Proposed Acquisition is undertaken by the Company, the completion of the Proposed Acquisition will be subject to, amongst others:

- (i) Shareholders' approval of the Proposed Acquisition being obtained at an extraordinary general meeting to be convened;
- (ii) the due diligence having been completed to the Company's satisfaction; and
- (iii) such other conditions precedent arising out of or in connection with the Company's due diligence findings.

None of the directors or the controlling Shareholders of the Company has any interest, direct or indirect, in the Proposed Acquisition other than through their respective shareholdings in the Company.

As at the date of report signing off, the Company and the Seller are in the process of negotiating the terms of the Proposed Acquisition and the Definitive Agreement(s) have not yet been entered into. The Term Sheet is non-binding between the Parties and there is no certainty or assurance that the Proposed Acquisition will be proceeded with.

NOTES TO THE **FINANCIAL STATEMENTS**

For the financial year ended 30 June 2021

32. New or revised accounting standards and interpretations

Below are the mandatory standards, amendments and interpretations to existing standards that have been published and are relevant for the Group's accounting periods beginning on or after 1 July 2021 and which the Group has not early adopted.

Amendments to SFRS(I) 1-1 Presentation of Financial Statements:

Classification of Liabilities as Current or Non-current (effective for annual periods beginning on or after 1 January 2023)

The narrow-scope amendments to SFRS(I) 1-1 Presentation of Financial Statements clarify that liabilities are classified as either current or non-current, depending on the rights that exist at the end of the reporting period. Classification is unaffected by the expectations of the entity or events after the reporting date (e.g. the receipt of a waiver or a breach of covenant). The amendments also clarify what SFRS(I) 1-1 means when it refers to the 'settlement' of a liability.

The amendments could affect the classification of liabilities, particularly for entities that previously considered management's intentions to determine classification and for some liabilities that can be converted into equity.

The Group does not expect any significant impact arising from applying these amendments.

Amendments to SFRS(I) 1-16 Property, Plant and Equipment:

Proceeds before Intended Use (effective for annual periods beginning on or after 1 January 2022)

The amendment to SFRS(I) 1-16 Property, Plant and Equipment ("PPE") prohibits an entity from deducting from the cost of an item of PPE any proceeds received from selling items produced while the entity is preparing the asset for its intended use. It also clarifies that an entity is 'testing whether the asset is functioning properly' when it assesses the technical and physical performance of the asset. The financial performance of the asset is not relevant to this assessment.

Entities must disclose separately the amounts of proceeds and costs relating to items produced that are not an output of the entity's ordinary activities.

The Group does not expect any significant impact arising from applying these amendments.

Amendments to SFRS(I) 1-37 Provisions, Contingent Liabilities and Contingent Assets:

Onerous Contracts - Cost of Fulfilling a Contract (effective for annual periods beginning on or after 1 January 2022)

An onerous contract is a contract in which the unavoidable costs of meeting the obligations under the contract exceed the economic benefits expected to be received under it. The unavoidable costs under a contract reflect the least net cost of exiting from the contract, which is the lower of the costs of fulfilling it and any compensation or penalties arising from failure to fulfill it. The amendment to SFRS(I) 1-37 clarifies that the direct costs of fulfilling a contract include both the incremental costs of fulfilling the contract and an allocation of other costs directly related to fulfilling contracts.

The Group does not expect any significant impact arising from applying these amendments.

SHAREHOLDING STATISTICS

As at 16 September 2021

Number of shares (excluding treasury shares and subsidiary holdings) : 39,378,100
Class of shares
Voting rights : 39,378,100
Crdinary shares
One vote per share

No. of treasury shares and percentage : Nil No. of subsidiary holdings held and percentage : Nil

Distribution of shareholdings as at 16 September 2021

| Size of shareholdings | No. of shareholders | % | No. of shares | % |
|-----------------------|---------------------|--------|---------------|--------|
| 1 - 99 | 45 | 3.59 | 462 | 0.00 |
| 100 - 1,000 | 458 | 36.52 | 300,772 | 0.76 |
| 1,001 - 10,000 | 596 | 47.53 | 2,310,495 | 5.87 |
| 10,001 - 1,000,000 | 151 | 12.04 | 9,636,088 | 24.47 |
| 1,000,001 and above | 4 | 0.32 | 27,130,283 | 68.90 |
| Total | 1,254 | 100.00 | 39,378,100 | 100.00 |

Twenty largest shareholders as at 16 September 2021

| lo. | Name of shareholders | No. of shares | % |
|-----|-------------------------------------|---------------|-------|
| | Ang Yu Seng | 13,724,840 | 34.85 |
| | Goi Seng Hui | 8,584,000 | 21.80 |
| | Ang Yew Chye | 3,701,043 | 9.40 |
| | Lian Bee Metal Pte Ltd | 1,120,400 | 2.85 |
| | Lim & Tan Securities Pte Ltd | 804,500 | 2.04 |
| | Raffles Nominees (Pte) Limited | 745,470 | 1.89 |
| | Wilson Ong (Wilson Wang) | 670,100 | 1.70 |
| | Phillip Securities Pte Ltd | 555,906 | 1.41 |
| | Chew Ghim Bok | 450,000 | 1.14 |
|) | Ang Jun Long | 390,800 | 0.99 |
| 1 | Lim Ah Kaw @ Lim Lan Ching | 324,990 | 0.83 |
| 2 | Leh Bee Hoe | 263,600 | 0.67 |
| 3 | Maybank Kim Eng Securities Pte. Ltd | 225,500 | 0.57 |
| 1 | Lim Puay Lan | 207,300 | 0.53 |
| 5 | Cheng Buck Poh @ Chng Bok Poh | 203,400 | 0.52 |
| 5 | DBS Nominees Pte Ltd | 185,700 | 0.47 |
| 7 | Seah Kiok Leng | 159,300 | 0.40 |
| 3 | Goh Ching Yu @ Goh Chwee Lian | 120,600 | 0.31 |
|) | OCBC Securities Private Ltd | 116,966 | 0.30 |
|) | Chiam Hock Poh | 113,910 | 0.29 |
| | Total: | 32,668,325 | 82.96 |

SHAREHOLDING STATISTICS

As at 16 September 2021

Substantial Shareholders as at 16 September 2021

| Name | Direct Interest | | Deemed Interest | |
|--------------|------------------|-------|------------------|-----|
| | Number of Shares | (%) | Number of Shares | (%) |
| Ang Yu Seng | 13,724,840 | 34.85 | - | - |
| Goi Seng Hui | 8,584,000 | 21.80 | _ | - |
| Ang Yew Chye | 3,701,043 | 9.40 | _ | _ |

As at 16 September 2021, 33.92% of the Company's shares are held in the hands of public. Accordingly, the Company has complied with Rule 723 of the Listing Manual of the SGX-ST which requires 10% of the equity securities (excluding preference shares and convertible equity securities) in a class that is listed to be in the hands of the public.

NOTICE OF ANNUAL GENERAL MEETING

NOTICE IS HEREBY GIVEN that the Annual General Meeting ("AGM") of Union Steel Holdings Limited ("Company") will be held by way of electronic means on Wednesday, 27 October 2021 at 10.00 a.m. for the following purposes:

AS ORDINARY BUSINESS

1. To receive and adopt the Audited Financial Statements and Directors' Statement of the Company and the Group for the financial year ended 30 June 2021 together with the Independent Auditor's Report thereon.

Resolution 1

2. To declare a final dividend of 4 Singapore cents per share tax exempt (one-tier) for the financial year ended 30 June 2021.

Resolution 2

3. To approve the payment of Directors' fees of S\$174,600 for the financial year ending 30 June 2022, payable quarterly in arrears. (2021: S\$163,800)

Resolution 3

4. To re-elect the following Directors of the Company who retire pursuant to Regulation 91 of the Constitution of the Company:

Regulation 91

Mr. Siau Kai Bing
Ms. Tan Min-Li
Resolution 5

[See Explanatory Note (i)]

5. That contingent upon passing of Ordinary Resolution 4 above, to approve Mr. Siau Kai Bing's continued appointment as an Independent Director in accordance with Rule 210(5)(d)(iii) of the Listing Manual of Singapore Exchange Securities Trading Limited ("SGX-ST"), and such Resolution shall remain in force until the earliest of the following (i) Mr. Siau's retirement or resignation; or (ii) the conclusion of the third AGM following the passing of this Resolution.

[See Explanatory Note (ii)]

Resolution 6

6. That contingent upon passing of Ordinary Resolution 4 and 6 above, shareholders (excluding the Directors and the Chief Executive Officer ("CEO") of the Company, and the respective associates of such Directors and CEO) to approve Mr. Siau Kai Bing's continued appointment as an Independent Director in accordance with Rule 210(5)(d)(iii) of the Listing Manual of SGX-ST, and such Resolution shall remain in force until the earlier of the following: (i) Mr Siau's retirement or resignation; or (ii) the conclusion of the third AGM following the passing of this Resolution.

[See Explanatory Note (ii)]

Resolution 7

7. To re-appoint Nexia TS Public Accounting Corporation, as the Auditors of the Company and to authorise the Directors of the Company to fix their remuneration.

Resolution 8

8. To transact any other ordinary business which may properly be transacted at an AGM.

NOTICE OF ANNUAL GENERAL MEETING

AS SPECIAL BUSINESS

To consider and if thought fit, to pass the following resolutions as Ordinary Resolutions, with or without any modifications:

9. Authority to issue shares in the capital of the Company pursuant to Section 161 of the Companies Act, Chapter 50 and Rule 806 of the Listing Manual of the Singapore Exchange Securities Trading Limited.

That pursuant to Section 161 of the Companies Act, Chapter 50 and Rule 806 of the Listing Manual of the SGX-ST, the Directors of the Company be authorised and empowered to:

- (a) (i) issue shares in the Company ("Shares") whether by way of rights, bonus or otherwise; and/or
 - (ii) make or grant offers, agreements or options (collectively, "Instruments") that might or would require shares to be issued, including but not limited to the creation and issue of (as well as adjustments to) options, warrants, debentures or other instruments convertible into shares,

at any time and upon such terms and conditions and for such purposes and to such persons as the Directors of the Company may in their absolute discretion deem fit; and

(b) (notwithstanding the authority conferred by this Resolution may have ceased to be in force) issue shares pursuant to any Instrument made or granted by the Directors of the Company while this Resolution was in force,

(the "Share Issue Mandate")

provided that:

- (a) the aggregate number of shares (including shares to be issued pursuant to the Instruments, made or granted pursuant to this Resolution) and Instruments to be issued pursuant to this Resolution shall not exceed fifty per centum (50%) of the total number of issued shares (excluding treasury shares and subsidiary holdings) in the capital of the Company (as calculated in accordance with sub-paragraph (2) below), of which the aggregate number of shares and Instruments to be issued other than on a pro rata basis to existing shareholders of the Company shall not exceed twenty per centum (20%) of the total number of issued shares (excluding treasury shares and subsidiary holdings) in the capital of the Company (as calculated in accordance with sub-paragraph (2) below);
- (b) (subject to such manner of calculation as may be prescribed by the SGX-ST) for the purpose of determining the aggregate number of shares that may be issued under sub-paragraph (a) above, the percentage of the total issued shares shall be based on the total number of issued shares in the capital of the Company (excluding treasury shares and subsidiary holdings) at the time this Resolution is passed, after adjusting for:
 - (i) new shares arising from the conversion or exercise of the Instruments or any convertible securities;
 - (ii) new shares arising from exercising share options or vesting of share awards, provided the options or awards were granted in compliance with Part VIII of Chapter 8; and
 - (iii) any subsequent bonus issue, consolidation or subdivision of shares;

Adjustments in accordance with Rule 806(3)(a) or Rule 806(3)(b) are only to be made in respect of new shares arising from convertible securities, share options or share awards which were issued and outstanding or subsisting at the time of the passing of the resolution approving the mandate.

(c) in exercising the Share Issue Mandate conferred by this Resolution, the Company shall comply with the provisions of the Listing Manual of the SGX-ST for the time being in force (unless such compliance has been waived by the SGX-ST) and the Constitution of the Company; and

NOTICE OF ANNUAL GENERAL MEETING

(d) unless revoked or varied by the Company in a general meeting, the Share Issue Mandate shall continue in force (i) until the conclusion of the next AGM of the Company or the date by which the next AGM of the Company is required by law to be held, whichever is earlier or (ii) in the case of shares to be issued in pursuance of the Instruments, made or granted pursuant to this Resolution, until the issuance of such shares in accordance with the terms of the Instruments.

[See Explanatory Note (iii)]

Resolution 9

By Order of the Board

Shirley Tan Sey Liy Liu Wen Juan Company Secretaries Singapore, 12 October 2021

Explanatory Notes:

(i) Mr. Siau Kai Bing will, upon re-election as a Director of the Company, remain as a Chairman of the Audit Committee and a member of the Nominating Committee and Remuneration Committee and will be considered independent pursuant to Rule 704(8) of the Listing Manual of the SGX-ST.

Ms. Tan Min-Li will, upon re-election as a Director of the Company, remain as the Chairman of the Nominating Committee and a member of the Audit Committee and Remuneration Committee and will be considered independent pursuant to Rule 704(8) of the Listing Manual of the SGX-ST.

Please refer to pages 44 to 48 in the Annual Report for the detailed information for Mr. Siau Kai Bing and Ms. Tan Min-Li required pursuant to Rule 720(5) of the Listing Manual of the SGX-ST.

(ii) Ordinary Resolution 6 and 7 are to subject the continued appointment of Mr. Siau Kai Bing, whom had served as an Independent Director for an aggregate period of more than 9 years, to a two-tier voting process in accordance with Rule 210(5)(d)(iii) of the Listing Manual of the SGX-ST, which has yet to come into effect. Rule 210(5)(d)(iii) of the Listing Manual of the SGX-ST will take effect on 1 January 2022.

The Company has decided to early adopt the practice of the two-tier voting process. For the purpose of Ordinary Resolutions 6 and 7, in accordance with Rule 210(5)(d)(iii) of the Listing Manual of the SGX-ST, the Directors and the CEO of the Company, and their respective associates, must not accept appointment as proxies unless specific instructions as to voting are given.

The Board of the Company and the Nominating Committee have evaluated the participation of Mr. Siau Kai Bing at board and committee meetings and determined that he continues to possess independent thinking and the ability to exercise objective judgement on corporate matters independently.

(iii) Resolution 9 above, if passed, will empower the Directors of the Company from the date of this AGM until the date of the next AGM of the Company, or the date by which the next AGM of the Company is required by law to be held or such authority is varied or revoked by the Company in a general meeting, whichever is the earlier, to issue shares, make or grant instruments convertible into shares and to issue shares pursuant to such instruments, up to a number not exceeding, in total, fifty per centum (50%) of the total number of issued shares (excluding treasury shares and subsidiary holdings) in the capital of the Company, of which up to twenty per centum (20%) may be issued other than on a pro rata basis to existing shareholders of the Company.

For determining the aggregate number of shares that may be issued, the percentage of issued shares in the capital of the Company will be calculated based on the total number of issued shares (excluding treasury shares and subsidiary holdings) in the capital of the Company at the time this Resolution is passed after adjusting for new shares arising from the conversion or exercise of the Instruments or any convertible securities, the exercise of share options or the vesting of share awards outstanding or subsisting at the time when this Resolution is passed and any subsequent consolidation or subdivision of shares.

NOTICE OF **ANNUAL GENERAL MEETING**

Notes relating to measures to minimise the risk of COVID-19:

General

- 1. Pursuant to the COVID-19 (Temporary Measures) Act that was passed by Parliament on 7 April 2020 ("Temporary Measures Act") and the COVID-19 (Temporary Measures) (Alternative Arrangements for Meetings for Companies, Variable Capital Companies, Business Trusts, Unit Trusts and Debenture Holders) Order 2020 issued by the Minister of Law on 13 April 2020 (as amended from time to time) ("Meeting Orders"), issuers are able to make alternative arrangements to hold general meetings where personal attendance is required under written law or legal instruments (such as a company's constitution). The Meeting Orders has been extended beyond 30 June 2021 and amendments to the Temporary Measures Act come into force on 29 September 2020. A joint statement was also issued on 13 April 2020, and subsequently updated on 27 April 2020, 1 October 2020 and 9 April 2021, by the Monetary Authority of Singapore, the Accounting and Corporate Regulatory Authority and the Singapore Exchange Regulation to provide guidance on the conduct of general meetings during the period when elevated safe distancing measures are in place. In view of these development, general meetings can be held via electronic means, and are encouraged to do so, until it is revoked or amended by the Ministry of Law. This will help keep physical interactions and COVID-19 transmission risks to a minimum, which remain important in the long term, even as safe distancing regulations are gradually and cautiously relaxed. As such, the AGM will be held by electronic means and members of the Company will NOT be allowed to attend the AGM in person. Printed copies of this Notice will not be sent to members. Instead, this Notice will be sent to members by electronic means via publication on the Company's corporate website https://www.unionsteel.com.sg/ and the following URL: https://conveneagm.com/sg/unionsteel. This Notice will also be made available on the SGX website at the URL https://www.sgx.com/securities/company-announcements.
- 2. Alternative arrangements are instead put in place to allow shareholders to participate in the AGM by:
 - (a) watching or listening to the AGM proceedings via a Live Webcast (as defined below). Shareholders who wish to participate as such will have to pre-register in the manner outlined in Notes 3 to 6 below;
 - (b) submitting questions ahead of the AGM. Please refer to Notes 7 to 9 below for further details; and
 - (c) voting by proxy at the AGM. Please refer to Notes 10 to 16 below for further details.

Participation in the AGM via live webcast or live audio feed

- 3. A shareholder of the Company or their corporate representatives (in the case of a member which is a legal entity) will be able to watch or listen to the proceedings of the AGM through a "live" webcast via mobile phone, tablet or computer ("Live Webcast"). In order to do so, the member must pre-register by 10.00 a.m. on 25 October 2021 ("Registration Deadline"), at the following URL: https://conveneagm.com/sg/unionsteel ("USHL AGM Website"), to create an account.
- 4. Following authentication of his/her/its status as a shareholder of the Company, such shareholder will receive an email confirming the authentication of their status and will be able to access the Live Webcast using the account created.
- 5. Shareholders who have registered by the Registration Deadline in accordance with paragraph 2 above but do not receive an email response by 12:00 p.m. on 26 October 2021 may contact the Company for assistance at the following email address: corporate@ unionsteel.com.sg, with the following details included: (1) the member's full name; and (2) his/her/its identification/registration number.
- 6. Non-SRS holders whose shares are registered under Depository Agents ("**DAs**") must contact their respective DAs to indicate their interest in order for their respective DAs to make the necessary arrangements for them to participate in the Live Webcast of the AGM proceeding.

NOTICE OF ANNUAL GENERAL MEETING

Submission of questions prior to the AGM

- 7. A shareholder of the Company may also submit questions relating to the resolutions to be tabled for approval at the AGM or the Company's businesses and operations. The Company shall only address relevant and substantial questions (as may be determined by the Company in its sole discretion) received. The Company will publish the minutes of the AGM on SGXNET and the Company's website within one month after the date of AGM.
- 8. To do so, all questions must be submitted no later than the Registration Deadline through any one of the following means:
 - (a) via the USHL AGM Website; or
 - (b) in physical copy by depositing the same at the Company's registered office at 33 Pioneer Road North, Singapore 628474; or
 - (c) by email to corporate@unionsteel.com.sg.
- 9. If the questions are deposited in physical copy at the Company's registered office or sent via email, and in either case not accompanied by the completed and executed Proxy Form (as defined below), the following details must be included with the submitted questions: (i) the member's full name; and (ii) his/her/its identification/registration number for verification purposes, failing which the submission will be treated as invalid.

Voting by proxy

- 10. Shareholders may only exercise their voting rights at the AGM via proxy voting. The accompanying proxy form for the AGM may be accessed via the USHL AGM Website, the Company's corporate website https://www.unionsteel.com.sg/, and will also be made available on the SGX website at the URL https://www.sgx.com/securities/company-announcements.
- 11. Shareholders (including Relevant Intermediary*) who wish to vote on any or all of the resolutions at the AGM must submit a proxy form to appoint the Chairman of the Meeting as their proxy to do so on their behalf.
- 12. The instrument appointing the Chairman of the Meeting as proxy must be submitted to the Company in the following manner:
 - (a) in the electronic format accessible on the USHL AGM Website;
 - (b) if submitted by post, be lodged at the office of the Company's registered office at 33 Pioneer Road North, Singapore 628474; or
 - (c) if submitted electronically, be submitted via email to corporate@unionsteel.com.sg,

in either case by no later than 10.00 a.m. on 25 October 2021, being 48 hours before the time appointed for the AGM.

In the case of submission of the Proxy Form other than via the USHL AGM Website, a member who wishes to submit an instrument of proxy must first download, complete and sign the proxy form, before submitting it by post to the address provided above, or before scanning and sending it by email to the email address provided above.

In view of the current COVID-19 situation and the related safe distancing measures, which may make it difficult for members to submit completed proxy forms by post, members are strongly encouraged to submit completed proxy forms electronically via email.

- 13. In the case of submission of the Proxy Form other than via the USHL AGM Website, the instrument appointing the Chairman of the Meeting as proxy must be under the hand of the appointor or on his/her attorney duly authorised in writing. Where the instrument appointing the Chairman of the Meeting as proxy is executed by a corporation, it must be executed either under its common seal or signed on its behalf by its attorney duly authorised in writing or by an authorised officer of the corporation, failing which the instrument of proxy may be treated as invalid.
- 14. An investor who holds shares under the Supplementary Retirement Scheme ("SRS Investor") and wishes to vote, should approach their respective SRS Operators to submit their votes to appoint the Chairman of the Meeting as their proxy, at least 7 working days before the AGM.

NOTICE OF ANNUAL GENERAL MEETING

15. A Depositor's name must appear on the Depository Register maintained by The Central Depositor (Pte) Limited as at 72 hours before the time fixed for holding the AGM in order for the Depositor to be entitled to vote at the AGM.

- 16. Please note that shareholders will <u>not</u> be able to vote through the Live Webcast and <u>can only vote with their proxy forms</u> which are required to be submitted in accordance with the foregoing paragraphs.
- * A Relevant Intermediary is:
- (a) a banking corporation licensed under the Banking Act (Chapter 19) or a wholly-owned subsidiary of such a banking corporation, whose business includes the provision of nominee services and who holds shares in that capacity; or
- (b) a person holding a capital markets services licence to provide custodial services for securities under the Securities and Futures Act (Chapter 289) and who holds shares in that capacity; or
- (c) the Central Provident Fund Board established by the Central Provident Fund Act (Chapter 36), in respect of shares purchased under the subsidiary legislation made under that Act providing for the making of investments from the contributions and interest standing to the credit of members of the Central Provident Fund, if the Board holds those shares in the capacity of an intermediary pursuant to or in accordance with that subsidiary legislation.

Personal Data Privacy

Where a member of the Company submits an instrument appointing a proxy(ies) and/or representative(s) to attend, speak and vote at the Annual General Meeting and/or any adjournment thereof, a member of the Company (i) consents to the collection, use and disclosure of the member's personal data by the Company (or its agents) for the purpose of the processing and administration by the Company (or its agents) of proxies and representatives appointed for the Annual General Meeting (including any adjournment thereof) and the preparation and compilation of the attendance lists, proxy lists, minutes and other documents relating to the Annual General Meeting (including any adjournment thereof), and in order for the Company (or its agents) to comply with any applicable laws, listing rules, regulations and/or guidelines (collectively, the "Purposes"), (ii) warrants that where the member discloses the personal data of the member's proxy(ies) and/or representative(s) to the Company (or its agents), the member has obtained the prior consent of such proxy(ies) and/or representative(s) for the collection, use and disclosure by the Company (or its agents) of the personal data of such proxy(ies) and/or representative(s) for the Purposes, and (iii) agrees that the member will indemnify the Company in respect of any penalties, liabilities, claims, demands, losses and damages as a result of the member's breach of warranty.



UNION STEEL HOLDINGS LIMITED

Company Registration No. 200410181W (Incorporated In the Republic of Singapore)

ANNUAL GENERAL MEETING PROXY FORM

(Please see notes overleaf before completing this Form)

IMPORTANT:

- The Annual General Meeting ("Meeting") is being convened by electronic means pursuant to the COVID-19 (Temporary Measures) (Alternative Arrangements for Meetings for Companies, Variable Capital Companies, Business Trusts, Unit Trusts and Debenture Order 2020. Due to the current COVID-19 restriction order, a member will not be able to physically attend the Meeting. A member (including Relevant Intermediary**) must appoint the Chairman of the Meeting as proxy to vote on his/her/its behalf at the Meeting if such member wishes to exercise his/her/its voting rights at the Meeting.
- Alternative arrangements relating to the attendance of the Meeting through electronic means, as well as conduct of the Meeting and relevant guidance with full details are set out in the accompanying Company's announcement dated 11 October 2021, which can be accessed via the SGX website at: https://www.sgx.com/securities/company-announcements.
- An investor who holds shares under the Supplementary Retirement Scheme ("SRS Investors") and wishes to vote should approach their respective SRS Operators to submit their votes to appoint the Chairman of the Meeting as their proxy, at least 7 working days before the Meeting.
 This Proxy Form is not valid for use by SRS Investors and shall be ineffective for all intents and purposes if used or purported to be used by them.

| /We, _ | NRIC / Passport No | | | |
|-----------|--|--|--------------|-----------------------------|
| of _ | | | | |
| ur* proxy | nember/members of UNION STEEL HOLDINGS LIMITED (" Company "), hereby to attend, speak and vote for me/us* on my/our* behalf at the Meeting of the ay, 27 October 2021 at 10.00 a.m. and at any adjournment thereof. | | | |
| f no spec | ct my/our* proxy to vote for or against, or to abstain from voting the Resolutions ific direction as to voting is given or in the event of any other matter arising at tent of the Chairman of the Meeting as proxy for that resolution will be treated a | he Meeting and | - | |
| No. | Resolutions relating to: | No. of votes 'For'** | No. of votes | No. of votes 'Abstain'** |
| ORDINA | RY BUSINESS | | | |
| 1 | Audited Financial Statements and Directors' Statement of the Company and the Group for the financial year ended 30 June 2021 | | | |
| 2 | Payment of Proposed Final Dividend | | | |
| 3 | Approval of Directors' fees amounting to \$\$174,600 for the financial year ending 30 June 2022, payable quarterly in arrears (2021: \$\$163,800) | | | |
| 4 | Re-election of Mr. Siau Kai Bing as a Director under Regulation 91 | | | |
| 5 | Re-election of Ms. Tan Min-Li as a Director under Regulation 91 | | | |
| 6 | Approval of Mr. Siau Kai Bing's continued appointment as an Independent Director by all shareholders | | | |
| 7 | Approval of Mr. Siau Kai Bing's continued appointment as an Independent Director by all shareholders (excluding the Directors and the Chief Executive Officer ("CEO") of the Company, and the respective associates of such Directors and CEO) | | | |
| 8 | Re-appointment of Nexia TS Public Accounting Corporation as the Auditors of the Company | | | |
| SPECIAI | BUSINESS | | | |
| 9 | Authority to issue new shares | | | |
| he numbe | ish to exercise all your votes 'For' or 'Against' or 'Abstain', please tick (√) within er of votes as appropriate. If you mark the abstain box for a particular resolution on a poll and your votes will not be counted in computing the required majority o | , you are directi | | |
| ated this | day of 2021 Total n | Total number of Shares in: No. of Shares | | No. of Shares |
| | | (a) CDP Register | | |
| | (b) Reg | (b) Register of Members | | |
| | of Shareholder(s) | | | |

* Delete where inapplicable

IMPORTANT: PLEASE READ NOTES OVERLEAF

Notes:

Due to the fast-evolving COVID-19 situation in Singapore, the Company may be required to change its Meeting arrangements at short notice. The Company is taking the relevant steps in accordance with the Part 4 of the COVID-19 (Temporary Measures) Act 2020.

- 1. Please insert the total number of Shares held by you. If you have Shares entered against your name in the Depository Register (as defined in Section 81SF of the Securities and Futures Act, Chapter 289 of Singapore), you should insert that number of Shares. If you have Shares registered in your name in the Register of Members, you should insert that number of Shares. If you have Shares entered against your name in the Depository Register and Shares registered in your name in the Register of Members, you should insert the aggregate number of Shares entered against your name in the Depository Register and registered in your name in the Register of Members. If no number is inserted, the instrument appointing a proxy or proxies shall be deemed to relate to all the Shares held by you.
- 2. In light of the current COVID-19 measures in Singapore, members will not be able to attend the Meeting in person. A member of the Company (including a Relevant Intermediary*) must appoint the Chairman of the Meeting as his/her/its proxy to vote on his/her/its behalf at the Meeting if such member wishes to exercise his/her/its voting rights at the Meeting.
- 3. The instrument appointing the Chairman of the Meeting as proxy must be submitted to the Company in the following manner:
 - (a) via the following URL: https://conveneagm.com/sg/unionsteel ("USHL AGM Website") in the electronic format accessible on the USHL AGM Website;
 - (b) if submitted by post, be lodged at the Company's registered office at 33 Pioneer Road North, Singapore 628474; or
 - (c) if submitted electronically, be submitted via email to corporate@unionsteel.com.sg,

in either case by no later than 10.00 a.m. on 25 October 2021, being 48 hours before the time appointed for the AGM.

In the case of submission of the Proxy Form other than via the USHL AGM Website, a member who wishes to submit an instrument of proxy must first download, complete and sign the proxy form, before submitting it by post to the address provided above, or before scanning and sending it by email to the email address provided above.

In view of the current COVID-19 situation and the related safe distancing measures which may make it difficult for members to submit completed proxy forms by post, members are strongly encouraged to submit completed proxy forms electronically via email.

- In the case of submission of the Proxy Form other than via the USHL AGM Website, the instrument appointing Chairman of the Meeting as proxy must be under the hand of the appointor or of his attorney duly authorised in writing. Where the instrument appointing Chairman of the Meeting as proxy is executed by a corporation, it must be executed either under its seal or signed on its behalf by an attorney duly authorised in writing or by an authorised officer of the corporation. Where the instrument appointing Chairman of the Meeting as proxy is executed by an attorney on behalf of the appointor, the letter or power of attorney or a duly certified copy thereof must be lodged with the instrument, failing which the instrument may be treated as invalid.
- 5. A corporation which is a member may authorise by resolution of its directors or other governing body such person as it thinks fit to act as its representative at the Meeting, in accordance with Section 179 of the Companies Act, Chapter 50 of Singapore, and the person so authorised shall upon production of a copy of such resolution certified by a director of the corporation to be a true copy, be entitled to exercise the powers on behalf of the corporation so represented as the corporation could exercise in person if it were an individual.
- 6. An investor who holds shares under the Supplementary Retirement Scheme ("SRS Investor") and wishes to vote, should approach their respective SRS Operators to submit their votes to appoint the Chairman of the Meeting as their proxy, at least 7 working days before the Meeting.

*"Relevant intermediary" has the same meaning ascribed to it in Section 181 of the Companies Act, Chapter 50 of Singapore.

General:

The Company shall be entitled to reject the instrument appointing the Chairman of the Meeting as proxy if it is incomplete, improperly completed or illegible, or where the true intentions of the appointor are not ascertainable from the instructions of the appointor specified in the instrument appointing the Chairman of the Meeting as proxy. In addition, in the case of Shares entered in the Depository Register, the Company may reject any instrument appointing the Chairman of the Meeting as proxy lodged if the member, being the appointor, is not shown to have Shares entered against his name in the Depository Register as at 72 hours before the time appointed for holding the Meeting, as certified by The Central Depository (Pte) Limited to the Company.

Personal Data Privacy:

By submitting an instrument appointing a proxy(ies) and/or representative(s), the member accepts and agrees to the personal data privacy terms set out in the Notice of Annual General Meeting dated 12 October 2021.





CORPORATE INFORMATION

BOARD OF DIRECTORS

Mr. Ang Yu Seng
Mr. Ang Yew Chye
Mr. Siau Kai Bing
Mr. Wong Loke Tan
Ms. Tan Min-Li
Mr. Goi Kok Ming (Wei Guoming)

NOMINATING COMMITTEE

Ms. Tan Min-Li (Chairman) Mr. Ang Yu Seng Mr. Siau Kai Bing

REMUNERATION COMMITTEE

Mr. Wong Loke Tan (Chairman) Mr. Siau Kai Bing Ms. Tan Min-Li

AUDIT COMMITTEE

Mr. Siau Kai Bing (Chairman) Mr. Wong Loke Tan Ms. Tan Min-Li

COMPANY SECRETARIES

Ms. Shirley Tan Sey Liy (ACS, ACG) Ms. Liu Wen Juan

SHARE REGISTRAR

B.A.C.S. Private Limited 8 Robinson Road #03-00 ASO Building Singapore 048544

INDEPENDENT AUDITOR

Nexia TS Public Accounting Corporation 80 Robinson Road #25-00 Singapore 068898 Audit director: Ms. Meriana Ang Mei Ling (Date of appointment: 29 October 2020)

PRINCIPAL BANKERS

DBS Bank Limited
Oversea-Chinese Banking Corporation Limited
United Overseas Bank Limited

INVESTOR RELATIONS

Union Steel Corporate Marketing 33 Pioneer Road North, Singapore 628474



33 Pioneer Road North Singapore 628474

Tel: (65) 6861 9833 Fax: (65) 6862 9833

www.unionsteel.com.sg